# SECURITIES AND EXCHANGE COMMISSION SEC FORM 20-IS

# INFORMATION STATEMENT PURSUANT TO SECTION 17.1(b) OF THE SECURITIES REGULATION CODE

- 1. Check the appropriate box:
- O Preliminary Information Statement
- Definitive Information Statement
- 2. Name of Registrant as specified in its charter ABS-CBN CORPORATION
- 3. Province, country or other jurisdiction of incorporation or organization Metro Manila
- 4. SEC Identification Number 1803
- 5. BIR Tax Identification Code 00406761000
- Address of principal office
   ABS-CBN Broadcasting Center, Sgt. Esguerra Ave. cor. Mother Ignacia Street Quezon City
   Postal Code
   1103
- 7. Registrant's telephone number, including area code (632) 34152272
- 8. Date, time and place of the meeting of security holders May 25, 2023, 8 am via remote communication, https://conveneagm.com/ph/abscbn\_asm2023
- Approximate date on which the Information Statement is first to be sent or given to security holders May 2, 2023
- 10. In case of Proxy Solicitations:

Name of Person Filing the Statement/Solicitor

Address and Telephone No.

11. Securities registered pursuant to Sections 8 and 12 of the Code or Sections 4 and 8 of the RSA (information on number of shares and amount of debt is applicable only to corporate registrants):

	ss Number of Shares of Common Stock Outstanding and Amount of Debt Outstanding
Common Shares	899,848,111
13. Are any or all	of registrant's securities listed on a Stock Exchange?
Yes	○ No
If yes, state the	e name of such stock exchange and the classes of securities listed therein:
Philippine S	tock Exchange - Common Shares
sclosures, including fina d are disseminated sol	warrant and holds no responsibility for the veracity of the facts and representations contained in all corporate ancial reports. All data contained herein are prepared and submitted by the disclosing party to the Exchange, lely for purposes of information. Any questions on the data contained herein should be addressed directly to o Officer of the disclosing party.
	ABS-CBN
	ABS-CBN Corporation
	ABS
ŀ	PSE Disclosure Form 17-5 - Information Statement for Annual or Special Stockholders' Meeting References: SRC Rule 20 and Section 17.10 of the Revised Disclosure Rules
F ate of Stockholders' leeting	Special Stockholders' Meeting References: SRC Rule 20 and
ate of Stockholders'	Special Stockholders' Meeting References: SRC Rule 20 and Section 17.10 of the Revised Disclosure Rules
ate of Stockholders' leeting ype (Annual or	Special Stockholders' Meeting References: SRC Rule 20 and Section 17.10 of the Revised Disclosure Rules May 25, 2023
ate of Stockholders' leeting ype (Annual or pecial)	Special Stockholders' Meeting References: SRC Rule 20 and Section 17.10 of the Revised Disclosure Rules         May 25, 2023         Annual
ate of Stockholders' leeting ype (Annual or pecial) ime	Special Stockholders' Meeting References: SRC Rule 20 and Section 17.10 of the Revised Disclosure Rules         May 25, 2023         Annual         8:00 am         The meeting will be held virtually or conducted through remote communication via
ate of Stockholders' leeting ype (Annual or pecial) ime enue ecord Date	Special Stockholders' Meeting References: SRC Rule 20 and Section 17.10 of the Revised Disclosure Rules         May 25, 2023         Annual         8:00 am         The meeting will be held virtually or conducted through remote communication via https://conveneagm.com/ph/abscbn_asm2023
ate of Stockholders' leeting ype (Annual or pecial) ime enue ecord Date	Special Stockholders' Meeting References: SRC Rule 20 and Section 17.10 of the Revised Disclosure Rules         May 25, 2023         Annual         8:00 am         The meeting will be held virtually or conducted through remote communication via https://conveneagm.com/ph/abscbn_asm2023         Mar 31, 2023
ate of Stockholders' leeting ype (Annual or pecial) ime enue ecord Date clusive Dates of Closi	Special Stockholders' Meeting References: SRC Rule 20 and Section 17.10 of the Revised Disclosure Rules         May 25, 2023         Annual         8:00 am         The meeting will be held virtually or conducted through remote communication via https://conveneagm.com/ph/abscbn_asm2023         Mar 31, 2023

Please take notice that the Annual Meeting of the Stockholders of ABS-CBN Corporation will be held virtually or conducted through remote communication via https://conveneagm.com/ph/abscbn\_asm2023 on May 25, 2023 at 8:00 a.m.

Filed on behalf by:	
Name	Paul Michael Villanueva Jr.
Designation	Chief Risk Management Officer, Chief Compliance Officer & Head, ABS-CBN Shared Service Center



April 27, 2023

Markets and Securities Regulation Department The Securities and Exchange Commission Manila

#### Attention HON. VICENTE GRACIANO P. FELIZMENIO, JR. : Director, Markets and Securities Regulation Department

Gentlemen:

In connection with the 2023 Annual Stockholders' Meeting of ABS-CBN Corporation to be held on May 25, 2023, we hereby submit the company's Definitive Information Statement.

We have addressed the comments and the additional requirements contained in the checklist attached to your email dated April 17, 2023. In compliance with the said checklist, we have made the following inclusions or revisions to the Information Statement:


- 1) Inclusion of a certification that none of the directors and officers work in government;
- 2) Inclusion of the certifications of Independent Directors pursuant to SEC Memo. Circular No. 5, Series of 2017.
- 3) Inclusion of the name of the selected principal accountant and corresponding details if they will be present in the ASM, if they have opportunity to make a statement, and if they are available to respond to appropriate questions
- 4) Inclusion of Key Variable and Other Qualitative and Quantitative Factors in the Management's Discussion and Analysis (MD&A)
- 5) Moved the high and low presentation/discussion prior to the dividend discussion
- 6) Under Market Information, the market price as of April 25, 2023
- 7) Inclusion of restriction that limits the payment dividend of common shares

We hope we have fully complied with your requirements and we hope to receive your approval on our enclosed Definitive Information Statement.

Very truly yours, **ENRIQUE I. QUIASON** 

**Corporate Secretary** 

# **COVER SHEET**





# To: All Stockholders of ABS-CBN Corporation

Please take notice that the Annual Meeting of the Stockholders of **ABS-CBN Corporation** will be held via remote communication through the link <u>https://conveneagm.com/ph/abscbn\_asm2023</u> on May 25, 2023, at 8:00 a.m. to discuss the following:

# <u>A G E N D A</u>

- 1. Call to Order
- 2. Proof of Service of Notice
- 3. Certification of Presence of Quorum
- 4. Approval of the Minutes of the Annual Stockholders' Meeting held on July 28, 2022
- 5. Report of Management
- 6. Ratification of the Audited Financial Statements and Approval of the Report of Management
- 7. Ratification of all acts of the Board of Directors, Executive Committee, and Management for the period covering January 1, 2022, through December 31, 2022, adopted in the ordinary course of business
- 8. Election of Directors for the Ensuing Year
- 9. Appointment of SyCip Gorres Velayo & Co. as external auditors
- 10. Other Business
- 11. Adjournment

For purposes of the meeting, only stockholders of record as of March 31, 2023, are entitled to attend and vote in the said meeting.

Given the current circumstances, stockholders may only attend the meeting by remote communication, voting in absentia, or by appointing the Chairman of the meeting as proxy.

Online participation and voting by remote communication will be available for all stockholders. Stockholders who wish to participate and vote online via remote communication will be required to register from May 4, 2023, until May 15, 2023. Stockholders who are not able to register as of May 15, 2023 can no longer avail of online voting but may still participate by remote communication, provided such stockholders shall register not later than May 18, 2023. The **Registration and Validation Procedures for the 2023 Annual Stockholders Meeting (Virtual ASM)** are set out below as **Annex "A"** as attached to this Notice and Agenda. Stockholders intending to participate by remote communication should register at <a href="https://conveneagm.com/ph/abscbn\_asm2023">https://conveneagm.com/ph/abscbn\_asm2023</a>.

All stockholders who will not, are unable or do not expect to attend the virtual meeting in person may choose to execute and send a valid proxy in writing to the Office of the Corporate Secretary, at 11F Investor Relations Office, ELJ Bldg. Mother Ignacia St. Quezon City or by email at <u>corporatesecretary@abs-cbn.com</u> or in digital/electronic form at <u>https://conveneagm.com/ph/abscbn\_asm2023</u> on or before May 15, 2023. Proxies shall be validated beginning May 16, 2023.

Pursuant to SEC Notice dated February 16, 2022, copies of this Notice, Information Statement, and Other Documents related to the Annual Stockholders' Meeting shall be published through The Philippine Star and The Philippine Daily Inquirer.

Electronic copies of the Corporation's Information Statement, Management Report, SEC 17-A and other pertinent documents are available at its website at https://www.abs-cbn.com/investors/asm2023 and uploaded at the PSE's EDGE disclosure system.

Metro Manila, April 27, 2023.

By order of the Board of Directors:

m

**ENRIQUE QUIASON** Corporate Secretary

# Annex A

# Registration and Validation Procedures for the 2023 Annual Stockholders Meeting (Virtual)

## Annex A: Registration and Validation Procedures for the Virtual ASM:

Note: ABS-CBN Corporation is restricting all communications thru the online and designated email address(es) provided. Please be guided accordingly.

- 1. Validation of stockholders will be from May 4, 2023, to 6:00 p.m. on May 15, 2023.
- Stockholders who will execute a proxy must submit their duly executed proxy thru this link <u>https://conveneagm.com/ph/abscbn asm2023</u> on or before May 15, 2023. The validation of proxies is scheduled on May 16, 2023.

Note: For corporate stockholders, a secretary's certificate on the authorized signatory to execute the proxy is required to be submitted. Scanned copies of the secretary's certificate may be uploaded, but the Corporation reserves the right to require the submission of the originals for authentication.

3. Stockholders who intend to participate in the virtual ASM must register thru this link <u>https://conveneagm.com/ph/abscbn\_asm2023</u> for validation from May 4, 2023, to 6:00 p.m. of May 15, 2023 and submit the following information:

For certificated stockholders:

- a. Name
- b. Address
- c. Email address
- d. Contact number
- e. Scanned copy of one valid government-issued ID

For stockholders whose shares are lodged with brokers:

- a. Certification from the broker stating the name and number of shares of the beneficial owner and that they are the beneficial owner as of the record date (must be complete)
- b. Address
- c. Email address
- d. Contact number
- e. Scanned copy of one valid government-issued ID

Note: the above documents will be subject to review for purposes of validation, and we may require additional documents as needed.

- 4. Validated stockholders and proxies will get a confirmation thru email and will be provided with a link to the virtual ASM and the link to cast their vote on or before May 15, 2023.
- 5. Validated stockholders and proxies may cast their vote through the designated link until May 15, 2023.
- 6. For the determination of the quorum, all shares represented by duly validated proxies will be counted as "shares represented by proxies" and shares of validated stockholders present at the virtual ASM will be counted as "shares present in person". The Corporate Secretary shall announce all the results during the meeting proper subject to final tabulation.
- 7. For the tabulation of votes, all validated proxies and ballots submitted on or before May 15, 2023, will be tabulated by the Office of the Corporate Secretary and Stock Transfer Agent, and will be validated by SGV.

Questions and comments may be submitted during registration and until 6:00 p.m. May 15, 2023.

# SECURITIES AND EXCHANGE COMMISSION

# **SEC FORM 20-IS**

# INFORMATION STATEMENT PURSUANT TO SECTION 17.1(b) OF THE SECURITIES REGULATION CODE

# 1. Check the appropriate box:

- [ ] Preliminary Information Statement
- [X] Definitive Information Statement

# 2. Name of registrant as specified in its charter:

ABS-CBN CORPORATION

# 3. Province, Country or other jurisdiction of incorporation or organization

QUEZON CITY, PHILIPPINES

- 4. SEC Identification Number: 1803
- 5. BIR Tax Identification Number: 000-406-761-000

# 6. Address of Principal Office

ABS-CBN Broadcast Center Sgt. Esguerra Avenue corner Mother Ignacia Street Quezon City 1103 Philippines

- 7. Registrant's telephone no. and area code: (632) 3415-22-72
- 8. Date, time and place of the meeting of security holders

Date	:	May 25, 2023
Time	:	8:00 A.M.
Place	:	https://conveneagm.com/ph/abscbn_asm2023

# 9. Approximate date of which the Information Statement is first to be sent or given to security holders

April 27, 2023

# 10. Securities registered pursuant to Sections 8 & 12 of the Code or Section 4 and 8 of the Revised Securities Act:

Common Shares 899,848,111 shares

11. Are any or all of these securities listed on the Philippine Stock Exchange?

Yes [ / ] No [ ]

The Company's common shares have been listed on the Philippine Stock Exchange since 1992.

# **EXPLANATION OF AGENDA ITEMS**

# 1. <u>Call to Order</u>

The Chairman of the Board, Mr. Martin L. Lopez, will call to order the Annual Stockholders' Meeting.

# 2. <u>Proof of Service of Notice</u>

The Corporate Secretary will be asked to certify that in accordance with Section 49 of the Revised Corporation Code and SEC Memo Circular No. 3 Series of 2020, the Notice and Agenda of the meeting, among others, were served upon the stockholders entitled to the same through publication in two (2) newspapers of general circulation, The Philippine Star and The Philippine Daily Inquirer in print and online format

# 3. <u>Certification of Presence of Quorum</u>

The Corporate Secretary will then certify whether a quorum exists for a valid meeting based on the number of shares present through remote communication, voting in absentia, or by proxy.

Pursuant to Sections 57 and 23 of the Revised Corporation Code, which allows voting *in absentia* by the stockholders, the Corporation has set up <u>https://conveneagm.com/ph/abscbn\_asm2023</u> as the designated online web address, which may be accessed by the stockholders to register and vote *in absentia* on the matters presented for resolution at the meeting. A stockholder who votes *in absentia* as well as a stockholder participating by remote communication shall be deemed present for purposes of quorum.

The following are the rules of conduct and procedures for the meeting:

- (i) Stockholders may attend the meeting via remote communication through <u>https://conveneagm.com/ph/abscbn\_asm2023</u>. Questions and comments may be sent via the same link or email to <u>corporatesecretary@abs-cbn.com</u> on or before 6:00pm on May 15, 2023 and shall be limited to the Items in the Agenda.
- (ii) Each of the proposed resolutions will be shown on the screen in the venue and during the live streaming as the same is taken up at the meeting.
- (iii) Stockholders must notify the Company of their intention to participate in the Meeting by remote communication to be included in determining quorum, together with the stockholders who voted *in absentia* and by proxy.
- (iv) Voting shall only be allowed for Stockholders registered in the online system through https://conveneagm.com/ph/abscbn\_asm2023 or through the Chairman of the meeting as a proxy.
- (v) Stockholders voting *in absentia*, who have previously registered through <u>https://conveneagm.com/ph/abscbn\_asm2023</u>, may cast their votes electronically until May 15, 2023.
- (vi) All the items on the Agenda for approval by the stockholders will need the affirmative vote of stockholders representing at least a majority of the issued and outstanding voting stock present at the meeting.
- (vii) The Office of the Corporate Secretary and the stock transfer agent will tabulate all votes received, and an independent third party will validate the results. The Corporate Secretary shall report the results of the voting during the meeting.
- 4. <u>Approval of the Minutes of the Annual Stockholders' Meeting held on July 28, 2022.</u>

The minutes of the previous annual stockholders' meeting has been made available on the Company's website <u>https://www.abs-cbn.com/investors/asm-2022/results-of-2022-asm/results-of-the-2022-annual-stockholders-meeting/id-628</u>. Copies of the minutes will also be distributed to the stockholders upon registration at <u>https://conveneagm.com/ph/abscbn\_asm2023</u>. A resolution on this item requires the approval of a majority of the votes of the stockholders present and eligible to vote. The minutes of the annual stockholders' meeting held on July 28, 2022, contain discussions of the following items:

- Approval of the Minutes of the Annual Stockholders' Meeting held on July 29, 2021.
- Report of the President and Discussions of Questions from the Stockholders
- Approval of Audited Financial Statements for the Year Ended December 31, 2021;
- Election of the Directors
- Ratification and approval of the acts of the Board, the Officers, and Management for the fiscal year 2021;
- Appointment of External Auditors
- Adjournment

# 5. <u>Report of Management</u>

As reflected in the audited financial statements, the President and Chief Executive Officer will render the Report of Management on the Company's performance in 2022.

# 6. <u>Ratification of the Audited Financial Statements and Approval of the Report of Management</u>

The stockholders will be requested to ratify the Board's approval of the Corporation's audited financial statements as of December 31, 2022, and approve the management report. The audited financial statements are attached to the Information Statement and sent to eligible stockholders pursuant to the requirements of the Securities Regulation Code.

A resolution on the ratification of the approval of the audited financial statements and the approval of the report of management requires the approval of a majority of the votes of stockholders present and eligible to vote.

# 7. <u>Election of Directors for the Ensuing Year</u>

Pursuant to the Corporation's By-Laws, Manual of Corporation Governance, and applicable rules of the Securities and Exchange Commission, any stockholder, including minority stockholders, may submit nominations for the election of directors at least ten (10) calendar days prior to the date of the meeting or by May 15, 2023. As of April 27, 2023, the Nomination and Election Committee received nominations for directors and found such nominees to have all the qualifications and none of the disqualifications to serve as directors. The names of the nominees and their respective profiles, including directorships in listed companies, are duly indicated in the Information Statement. The election of directors will be done by a plurality of votes using cumulative voting and voting by poll.

# 8. <u>Ratification of the Acts of the Board and of Management</u>

This will cover all acts and resolutions adopted by the board of directors and management from January 1, 2022, until December 31, 2022. These cover matters entered into in the ordinary course of business, with those of significance having been covered by the proper disclosures to the Securities and Exchange Commission and the Philippine Stock Exchange in accordance with applicable disclosure rules. A resolution on this agenda item requires the ratification of a majority of the votes of stockholders present and eligible to vote.

# 9. Appointment of External Auditors

The Audit Committee has recommended the reappointment of SyCip, Gorres, Velayo & Co. as external auditors for the ensuing year. The profile of the firm is duly indicated in the Information Statement. A resolution on this agenda item requires the approval of a majority of the votes of stockholders present and eligible to vote.

#### 10. <u>Consideration of such other business as may properly come before the meeting</u>

The Chairman will open the floor for comments and questions by the stockholders submitted beforehand in accordance with the rules.

# 11. Other Business

This covers consideration of other business that may properly come before the meeting.

Under SEC Memorandum Circular No. 14, series of 2020, stockholders who alone, or together with other shareholders, hold at least five percent (5%) of the outstanding capital stock of ABS-CBN Corporation shall have the right to include items on the agenda prior to the annual stockholders meeting.

The Company did not receive any such request to include items on the agenda in accordance with the Memorandum Circular before the filing of this Information Statement. Items added on the agenda pursuant to the Memorandum Circular after filing this Definitive Information Statement shall be filed under Other Business.

Questions and comments may be submitted during registration and until 6:00 p.m. on May 15, 2023.

# **PROXY FORM**

Date:

# Item 1. Identification

This proxy will serve to nominate, constitute and appoint \_\_\_\_\_\_\_, as my attorney and proxy, to represent me at the Annual Meeting of the Stockholders of the Corporation scheduled on May 25, 2023 at 8:00 a.m. at <u>https://conveneagm.com/ph/abscbn\_asm2023</u>, and any adjournment(s) thereof, as fully and to all intents and purposes as I might or could if present and voting in person, hereby ratifying and confirming any and all action taken on matters which may properly come before such meeting or adjournment(s) thereof.

# Item 2. Instruction

By affixing his/her signature on the space provided below, the undersigned stockholder hereby directs the said proxy to vote on the agenda items set forth below as he/she has expressly indicated by marking the same with an "X", failing which, his/her said proxy should exercise full discretion in acting thereon. If the undersigned stockholder fails to indicate his/her vote on the items specified below, this shall serve to authorize his/her proxy to exercise full discretion to act,

Please be advised that the Company's stock and transfer agent, Rizal Commercial Banking Corporation, validates proxies. The record date for the stockholders entitled to attend and to vote in the said meeting is **March 31, 2023**.

# Item 3. Revocability of Proxy

This proxy shall be valid for the Annual Stockholders Meeting scheduled on May 25, 2023 or any adjournment thereof. It shall be for a maximum period of five (5) years unless withdrawn by the undersigned stockholder by written notice duly filed with the Corporate Secretary. This proxy shall not be valid where the undersigned stockholder personally appears and registers in the stockholders' meeting. The proxy may not be withdrawn if coupled with an interest.

Proposal		Action	
	FOR	AGAINST	ABSTAIN
1. Approval of Minutes of the Annual Stockholders' Meeting held on July 28, 2022			
2. Ratification of the Audited Financial Statements for the Year Ended December 31, 2022 and Approval of Report of Management			
3. Ratification of the Acts of the Board and of Management			
4. Election of Directors			
Augusto Almeda Lopez			
Rafael L. Andrada (Independent Director)			
Mario Luza Bautista			
Randolf S. David (Independent Director)			
Federico M. Garcia			
Carlo L. Katigbak			
Federico R. Lopez			
Martin L. Lopez			
Rafael L. Lopez			
Honorio Poblador IV (Independent Director)			
Salvador G. Tirona			
5. Appointment of SyCip, Gorres, Velayo & Co. as External Auditors			
6. Consideration of such other business as may properly come before the			
meeting, including items added by stockholders pursuant to			
Memorandum Circular No. 14, series of 2020.			

IN WITNESS WHEREOF, I have hereunto set my hand at \_\_\_\_\_\_, this \_\_\_\_\_\_, 2023.

(Printed Name of Stockholder & Signature)

(Witness)

NOTE: Accomplished proxy form, together with copies of valid identification cards, should be delivered on or before May 15, 2023 to the Office of the Secretary at corporatesecretary@abs-cbn.com.

# THIS PROXY FORM IS BEING PROVIDED AS A SAMPLE FOR USE BY THE STOCKHOLDERS SHOULD THEY WISH TO ACCOMPLISH THE SAME. IT IS NOT BEING SOLICITED ON BEHALF OF THE CORPORATION OR ITS MANAGEMENT. THE CORPORATION OR ITS MANAGEMENT IS NOT ASKING YOU FOR A PROXY AND YOU ARE REQUESTED NOT TO SEND MANAGEMENT A PROXY.

# ABS-CBN CORPORATION INFORMATION STATEMENT

This information statement is dated April 27, 2023, and is being furnished to stockholders of record of ABS-CBN Corporation ("ABS-CBN" or the Company") as of March 31, 2023 in connection with the Annual Stockholders' Meeting.

# WE ARE NOT ASKING YOU FOR A PROXY AND YOU ARE REQUESTED NOT TO SEND US A PROXY.

\_\_\_\_\_

# **A. GENERAL INFORMATION**

# Item 1. Date, time and place of meeting of security holders

Date	-	May 25, 2023, Thursday
Time	-	8:00 A.M.
Place	-	https://conveneagm.com/ph/abscbn_asm2023

For purposes of the meeting, only stockholders of record as of March 31, 2023 are entitled to attend and vote in the said meeting. Online participation and voting by remote communication will be available for all stockholders. Stockholders who wish to participate and vote online by remote communication will be required to register starting May 4, 2023 and until May 15, 2023. Stockholders who are not able to register by May 15, 2023 can no longer avail of online voting but may still participate by remote communication, provided such stockholders shall register not later than July 21, 2022. The **Registration and Validation Procedures for the 2023 Annual Stockholders Meeting (Virtual ASM**) are set out below as **Annex "A"**, as attached to this Notice and Agenda. Stockholders intending to participate by remote communication should register at <u>https://conveneagm.com/ph/abscbn\_asm2023</u>. All stockholders who will not, are unable, or do not expect to attend the virtual meeting in person may choose to execute and send a valid proxy in writing to the Office of the Corporate Secretary, at 11F Investor Relations Office, ELJ Bldg. Mother Ignacia St. Quezon City or by email at <u>corporatesecretary@abs-cbn.com</u> or in digital/electronic form at <u>https://conveneagm.com/ph/abscbn\_asm2022</u> on or before May 15, 2023. Proxies shall be validated beginning on July 19, 2022.

Principal Office - ABS-CBN Broadcast Center, Sgt. Esguerra Ave., cor. Mo. Ignacia St., Quezon City, Metro Manila

# Approximate date of which the Information Statement is first to be sent to security holders

April 27, 2023

# Item 2. Dissenters' Right of Appraisal

A stockholder has a right to dissent and demand payment of the fair value of his share: (i) in case any amendment to the articles of incorporation has the effect of changing or restricting the rights of any stockholders or class of shares or of authorizing preferences over the outstanding shares or of extending or shortening the term of corporate existence; (ii) in case any sale, lease, mortgage or disposition of all or substantially all the corporate property or assets; (iii) in case of merger or consolidation and (iv) in case of investment of corporate funds for any purpose other than the primary purpose of the corporation.

The appraisal right may be exercised by a stockholder who has voted against the proposed corporate action, by making a written demand on the Company within thirty (30) days after the date on which the vote was taken for the payment of the fair market value of his shares.

There are no matters or proposed corporate actions, which may give rise to a possible exercise by security holders of their appraisal rights under Title X of the Corporation Code of the Philippines.

# Item 3. Interest of Certain Persons in Matters to be acted upon

- (a) No Director or Executive Officer of the Company has any substantial interest, direct or indirect, by security holdings or otherwise, in any matter to be acted upon.
- (b) No Director has informed the Company of his opposition to any action to be taken by the registrant at the meeting.

# **B. CONTROL AND COMPENSATION INFORMATION**

# Item 4. Voting Securities and Principal Holders Thereof

- (a) The Company has 899,905,548 common shares subscribed and outstanding as of March 31, 2023. Every stockholder shall be entitled to one vote for each share of common stock held as of the established record date.
- (b) The Company has 1,000,000,000 preferred shares subscribed and outstanding as of March 31, 2023. The preferred shares are voting and every holder of preferred shares shall be entitled to one vote for each share of preferred stock held as of the established record date.
- (c) All stockholders of record as of March 31, 2023 are entitled to notice of and to vote at the Company's Stockholders' Meeting.
- (d) With respect to the election of directors, a stockholder may vote such number of shares for as many persons as there are directors to be elected or he may accumulate said shares and give one candidate as many votes as the number of directors to be elected or he may distribute them on the same principle among as many candidates as he shall see fit; provided, that the total number of votes cast by him shall not exceed the total number of shares owned by him multiplied by the whole number of directors to be elected.
- (e) Security ownership of certain Record and Beneficial Owners and Management:

#### Security Ownership of Certain Records and Beneficial Owners as of March 31, 2023:

Title Of class	Name and Address of Record Owner	Name of Beneficial Owner and Relationship with Record Owner	Citizenship	No. of Shares Held	% of Class	% of Outstanding
Common	Lopez, Inc. 5/F Benpres Bldg, Exchange Road cor Meralco Ave., Pasig City	Lopez, Inc.	Filipino	502,256,308	55.66%	26.40%

Title Of class	Name and Address of Record Owner	Name of Beneficial Owner and Relationship with Record Owner	Citizenship	No. of Shares Held	% of Class	% of Outstanding
Common	PCD Nominee Corporation* G/F Makati Stock Exchange Bldg., Ayala Ave., Makati City	ABS-CBN Holdings Corporation	Filipino	262,319,130	29.09%	13.80%
Preferred	Lopez, Inc. 5/F Benpres Bldg, Exchange Road cor Meralco Ave., Pasig City	Lopez, Inc.	Filipino	987,130,246	98.71%	51.89%

\*PCD Nominee Corporation is not a related to the Company

Lopez, Inc. is the holding company of the Lopez family. It is owned by the respective holding companies of the families of the late Eugenio Lopez, Jr., Oscar M. Lopez, the late Presentacion L. Psinakis, and the late Manuel M. Lopez. It has issued Philippine deposit receipts covering the shares in the Company registered and beneficially owned by it in favor of Lopez Holdings Corporation (formerly: Benpres Holdings Corporation).

Martin L. Lopez was named and appointed to exercise the voting power of Lopez Inc.'s shares in ABS-CBN Corporation.

The 262,519,130 common shares under PCD Nominees Corporation are held for ABS-CBN Holdings Corporation (ABS-CBN Holdings) and represent the underlying shares covered by Philippine Deposit Receipts (PDRs) issued by ABS-CBN Holdings. ABS-CBN Holdings is owned 59.75% by Lopez, Inc. and 40.25% by Oscar M. Lopez, Manuel M. Lopez, Salvador G. Tirona, Emmanuel S. De Dios, Benjamin R. Lopez, Jose C. Vitug, and Eugenio Lopez III. The shares in the Company registered and beneficially owned by it are covered by Philippine Depositary Receipts (PDRs), giving the holder thereof the right to delivery or sale of the underlying share. The PDRs are listed with the PSE.

Martin L. Lopez was named and appointed to exercise the voting power of ABS-CBN Holdings' shares in ABS-CBN Corporation.

Other than the stockholders identified above, as of March 31, 2023, there are no other stockholders other than participants under PCD account who own more than 5% of the voting securities.

There are no foreign shareholders.

# Security Ownership of Management as of March 31, 2023:

As of March 31, 2023 the Company's directors and senior officers owned an aggregate of 7,893,560 shares of the Company, equivalent to 0.89% of the Company's total issued and outstanding capital stock.

Title of Class	Stockholder Name and Position	Position	Nature of Beneficial Ownership	Citizenship	Number of Shares Held	Percent Held
Common	Martin L. Lopez	Chairman	Direct	Filipino	1,056,950	0.12%
Common	Augusto Almeda- Lopez	Vice-Chairman	Direct / Indirect	Filipino	253,888	0.03%
Common	Mario L. Bautista	Director and General Counsel	Direct	Filipino	100	0.00%
Common	Randolf S. David	Independent Director	Direct	Filipino	1	0.00%
Common	Emmanuel S. De Dios	Independent Director	Direct	Filipino	1	0.00%
Common	Carlo L. Katigbak	Director, President and Chief Executive Officer	Direct	Filipino	1,289,515	0.14%
Common	Federico R. Lopez	Director	Direct	Filipino	7,951	0.00%
Common	Oscar M. Lopez	Director	Direct	Filipino	1	0.00%
Common	Salvador G. Tirona	Director	Direct	Filipino	2	0.00%
Common	Federico M. Garcia	Director	Direct	Filipino	13,898	0.00%
Common	Honorio G. Poblador IV	Director	Direct	Filipino	100	0.00%
Common	Maria Luisa S. Alcaneses	Data Privacy Officer	Direct	Filipino	1,054	0.00%
Common	Ma. Rosario S. Bartolome	Head, Integrated Marketing and Customer Experience	Direct	Filipino	858,133	0.10%
Common	Ernilda L. Bayani	Head, Human Resources and Organizational Development	Direct	Filipino	12,477	0.00%
Common	Aldrin M. Cerrado	Head, Global	Direct	Filipino	1,368,019	0.15%
Common	Kane Errol C. Choa	Head, Integrated Corporate Communications	Direct	Filipino	99,792	0.01%
Common	Carmela Grace C. Del Mundo	Head, Internal Audit	Direct	Filipino	245,922	0.03%
Common	Marifel G. Gaerlan- Cruz	Assistant Corporate Secretary	Direct	Filipino	-	0.00%
Common	Kriz Anthony G. Gazmen	Head, ABS-CBN Film Productions, Inc.	Direct	Filipino	75,869	0.01%
Common	Dennis Marco A. Liquigan	Head, ABS-CBN Music	Direct	Filipino	77,290	0.01%
Common	Eugenio C. Lopez IV	Head, Digital	Direct	Filipino	54,000	0.01%
Common	Vincent Paul O. Piedad	OIC, Finance Group	Direct	Filipino	-	0.00%
Common	Enrique I. Quiason	Corporate Secretary	Direct	Filipino	9,615	0.00%
Common	Mary Anne Francis T. Torres	Head, Integrated News and Current Affairs	Direct	Filipino	11,439	0.00%
Common	Rossana H. Trinidad	Head, Integrated Sales	Direct	Filipino	9,400	0.00%
Common	Ma. Socorro Vidanes	Chief Operating Officer, Broadcast	Direct	Filipino	2,494,314	0.28%
Common	Paul Michael V. Villanueva, Jr.	Chief Risk Management Officer, Chief Compliance Officer and	Direct	Filipino	43,829	0.00%

		Head, ABS-CBN Shared Service Center			
	TOTAL			7,983,560	0.89%

None of the members of the Company's directors and management owns 2% or more of the outstanding capital stock of the Company.

- (f) The Company knows of no person holding more than 5% of common shares under a voting trust or similar agreement.
- (g) No change of control in the Company has occurred since the beginning of its last fiscal year.

# Matters with Respect to the Previously Held Annual Stockholders' Meeting and Other Items in Relation to Section 49 of the Revised Corporation Code

(a) Manner of Voting / Submission of Questions

Under the Company's Articles of Incorporation, all common and voting preferred shares have full voting rights. All common and preferred stockholders as of record as of June 9, 2022 were entitled to register and vote the number of shares in their name as of the record date.

The published Notice and Agenda included an explanation of the agenda items. As stated in the Registration and Validation Procedures for the Virtual Annual Stockholders Meeting furnished to the stockholders, a validation of the stockholders was conducted from July 7, 2022 to July 18, 2022. Stockholders intending to participate in the virtual annual stockholders meeting were requested to register through a designated link. Validated stockholders and proxies were sent a confirmation through email and the links to the virtual annual stockholders meeting. They were requested to cast their votes on or before July 18, 2022 through a secure online voting platform. The online voting platform contained the items for approval as indicated in the agenda set out in the notice. The proposed resolution for each of the item was shown on the screen during the meeting.

The manner of voting during the annual stockholders' meeting held on July 28, 2022 was non-cumulative, except as to the election of directors. Each stockholder had one vote for each share entitled to vote and registered in his name. The stockholders had the option to either vote in favor of, or against a matter for approval, or to abstain. The vote of the stockholders representing at least a majority of the shares present or represented was sufficient to approve any of the matters for approval.

On the election of directors, cumulative voting was allowed and the top eleven nominees with the most number of votes were elected as directors. Votes received through electronic voting or voting in absentia and votes cast through proxies were tabulated by the Office of the Corporate Secretary and validated by Rizal Commercial Banking Corporation Stock Processing Section. The results of the voting with full details of the affirmative and negative votes, as well as abstentions, were reflected in the minutes of the meeting.

Questions and comments were allowed to be submitted during registration and until July 18, 2022. The questions and comments referred to collaboration with other networks, number of retained employees, percentage of COVID vaccination of the workforce, application of new franchise. The President answered the questions and they are reflected in the minutes of the meeting.

# (b) Matters Discussed and Resolutions Reached

The following was the agenda for the 2022 annual stockholders' meeting:

1. Call to Order

- 2. Proof of Service of Notice
- 3. Certification of Presence of Quorum
- 4. Approval of the Minutes of Annual Stockholders' Meeting held on July 29, 2021
- 5. Report of Management
- 6. Ratification of the Audited Financial Statements and Approval of Report of Management
- 7. Election of Directors for Ensuing Year
- 8. Ratification of all acts of the Board of Directors and Management for the period covering January 1, 2021 through December 31, 2021 adopted in the ordinary course of business
- 9. Appointment of External Auditors
- 10. Other Business
- 11. Adjournment

Resolutions relating to the Approval of the Minutes of the Annual Stockholders' Meeting, the Ratification of the Audited Financial Statements, Ratification of the Acts of the Board of Directors and Management, Appointment of External Auditors, were formally tabled and approved by the stockholders, and reflected in the minutes.

# (c) <u>Record of Voting Results</u>

Out of the 902,940,348 common shares and the 1,000,000,000 voting preferred shares of the Company issued and outstanding, there were present in the meeting, virtually or by proxy, 691,163,021 shares of the common stock and 987,130,246 representing at least 88.2% of the issued and capital stock.

Proposal	Actio	n	
	FOR	AGAINST	ABSTAIN
Approval of Minutes of the Annual Stockholders' Meeting held on	1,678,287,373	0	44
July 29, 2021	(99.99%)		
Approval of the Audited Financial Statements of the Corporation	1,678,287,373	0	44
for the period Ended Dec. 31, 2021 and Approval of Report of	(99.99%)		
Management covering the year ending December 31, 2021			
Ratification of the Acts of the Board, and of Management	1,678,287,223	0	194
	(99.99%)		
Election of Directors			
Augusto Almeda Lopez	1,678,287,323	0	94
	(99.99%)		
Emmanuel S. de Dios (Independent Director)	1,678,287,323	0	94
	(99.99%)		
Federico M. Garcia	1,678,287,334	0	83
	(99.99%)		
Carlo L. Katigbak	1,678,287,334	0	83
	(99.99%)		
Federico R. Lopez	1,678,287,323	0	94
	(99.99%)		
Honorio Poblador IV (Independent Director)	1,678,287,323	0	94
	(99.99%)		
Martin L. Lopez	1,678,287,323	0	94
	(99.99%)		
Oscar M. Lopez	1,678,287,334	0	83
	(99.99%)		
Randolf S. David (Independent Director)	1,678,287,334	0	83
	(99.99%)		
Salvador G. Tirona	1,678,287,323	0	94
	(99.99%)		

Appointment of SyCip, Gorres, Velayo & Co. as External Auditors	1,678,287,273	0	144
	(99.99%)		

# (d) Attendance at the 2022 Annual Stockholders' Meeting

Out of the 902,940,348 common shares and the 1,000,000,000 voting preferred shares of the Company issued and outstanding, there were present in the meeting, virtually or by proxy, 691,163,021 shares of the common stock and 987,130,246 representing at least 88.2% of the issued and capital stock.

The following directors attended the 2022 annual stockholders' meeting:

Martin L. Lopez Augusto Almeda Lopez Carlo L. Katigbak Mario L. Bautista Randolf S. David (Independent director) Emmanuel S. de Dios (Independent director) Federico M. Garcia Federico R. Lopez Honorio Poblador IV (Independent director) Salvador G. Tirona

The following board advisors attended the meeting:

Ma. Rosario Santos-Concio Cynthia del Castillo Rafael L. Lopez Antonio U. Periquet Cesar V. Purisima

The following officers were also present:

Rosario S. Bartolome, Head, Integrated Marketing Nilda L. Bayani, Head, Human Resources and Organizational Development Aldrin M. Cerrado, Head, Global Kane Errol C. Choa, Head, Integrated Corporate Communications Carmela Grace C. Del Mundo, Head Internal Audit Kriz Anthony Gazmen, Head, ABS-CBN Film Productions, Inc. Dennis Marco A. Liquigan, Head, Star Music Eugenio Lopez IV, Head, Digital Raymund Martin T. Miranda, Chief Strategy Officer and Chief Risk Management Officer Regina E. Reyes, Head, Integrated News and Current Affairs, Ricardo B. Tan, Jr., Group Chief Financial Officer, Rosanna H. Trinidad, Head, Integrated Sales Antonio S. Ventosa, Chief Executive Office, Sky Cable Ma. Socorro V. Vidanes, Chief Operating Officer, Broadcast Marifel G. Gaerlan-Cruz, Assistant Corporate Secretary

Djole S. Garcia, from the Company's external auditors, SyCip Gorres Velayo & Co. was also present.

(e) Material Information on the Current Stockholders and their Voting Rights

The Manual on Corporate Governance provides that the Board recognizes and shall respect the rights of the stockholders as provided in the Corporation Code, namely:

- 1. Right to dividends once declared by the Board in accordance with the dividend policy;
- 2. Right to vote on all matters that require their consent or approval;
- 3. Power of inspection; and
- 4. Appraisal rights.

The shareholders, as a whole, have the right to receive timely and transparent information about the Corporation as may be required by laws or rules of the Philippine Stock Exchange.

# (f) Appraisal, Performance and Assessment of the Board

The Manual on Corporate Governance requires the Board to conduct an annual self-assessment of its performance, including the performance of the Chairman, individual members and committees. Such a system shall allow for a feedback mechanism from the shareholders.

The Board of Directors regularly conducts its self-assessment as well as an assessment of ABS-CBN's compliance with the Manual of Corporate Governance.

The Board of Directors likewise conduct an evaluation of the performance of the Board, Chairman of the Board, Chief Executive Officer, Chief Risk Officer, Chief Audit Executive and Chief Compliance Officer.

The guidelines in conducting the annual performance assessments are as follows:

A. For the performance assessment of the Board

In assessing the performance of the Board, the following guidelines and/or criteria may be considered:

- (i) Composition and Structure
- (ii) Role and Governance Function
- (iii) Internal Control/Risk Management Function
- (iv) Dynamics and Functioning
- B. For the performance assessment of the Directors

In assessing the performance of the individual Directors, the following guidelines and/or criteria may be considered:

- (i) Governance Role
- (ii) Knowledge of the Corporation and the Environment
- (iii) Effective Behavior and Relationships
- (iv) Fair Dealing
- C. For the performance assessment of the Board Committees

In assessing the performance of the Board Committees, the following guidelines and/or criteria may be considered:

- (i) Committee Structure
- (ii) Conduct of Committee Meetings
- (iii) Committee Processes and Procedures

# D. For the performance assessment of the Chief Executive Officer and other key executives

- (i) Leadership and Administration
- (ii) Knowledge and Competence
- (iii) Corporate Core Values
- (iv) Relationship with the Board

# (g) Directors' Disclosures on Self-Dealing and Related Party Transactions

The Board Charter provides that a director may be temporarily disqualified or dismissed from directorship if he refuses to fully disclose the extent of his business interest as required under the Securities Regulation Code and its Implementing Rules and Regulations. The disqualification shall be in effect as long as his refusal persists.

The Related Party Transaction Policy provides that board members, substantial shareholders, and officers shall fully disclose to the Board of Directors all material facts related to Material RPTs, as well as their direct and financial interest in any transaction or matter that may affect or is affecting the Company. Such disclosure shall be made at the board meeting there the material RPT will be presented for approval and before the completion or execution of the material RPT.

Directors with personal interest in the transaction should abstain from participating in discussions and voting on the same. In case there is a refusal to abstain, their attendance shall not be counted for purpose of determining approval.

# **Item 5. Directors and Executive Officers**

# Board of Directors

The following are expected to be nominated as members of the Board of Directors for the ensuing year during the Company's Annual Stockholders' Meeting on May 25, 2023:

Martin L. Lopez Augusto Almeda-Lopez Carlo L. Katigbak Mario L. Bautista Federico M. Garcia Federico R. Lopez Rafael L. Lopez Salvador G. Tirona Rafael L. Andrada Randolf S. David (Independent Director) Honorio Poblador IV (Independent Director)

All of the nominees are incumbent directors except for Rafael L Lopez and Rafael L. Andrada. They were formally nominated by Lopez Inc., through its Chairman, Mr. Federico R. Lopez. The nominees will serve as directors of the Company for one year from date of election. The independent directors were nominated by Mr. Raul B. Quizon, a stockholder. Mr. Quizon is not related in any way to the nominees for independent directors.

The Nomination and Election Committee reviews and evaluates the qualifications of all persons nominated to the Board and other appointments that require Board approval and assesses the effectiveness of the Board's processes and procedures in the election or replacement of directors. It is composed of Randolf S. David, Emmanuel S. De Dios, and Federico R. Lopez. Rafael L. Lopez is an advisor of the committee. The Company has adopted the SRC Rule 38 (Requirements on Nomination and Election of Independent Directors) and has complied therewith.

The following nominees have held their current positions in their respective companies for more than five (5) years unless otherwise indicated. Below is a summary of the nominees' qualifications:

# Martin L. Lopez, Filipino, age 50

# Chairman

Mr. Martin Lopez was appointed as a Director on April 6, 2017. He was elected Chairman of the Board on April 19, 2018, and is responsible for setting the Company's strategic direction. Before joining the Company, he was Meralco's Vice President and Chief Information Officer. He was also the President of e-Meralco Ventures, Inc. (eMVI), a wholly-owned subsidiary of Meralco. He is a Menlo College in California graduate with a degree in Business Administration. He completed the Executive MBA Program from the Asian Institute of Management.

# Augusto Almeda-Lopez, Filipino, age 94

# Vice-Chairman

Mr. Augusto Almeda Lopez became a Director on April 27, 1988, and has served as Vice Chairman since 1989. He also serves as Director of the First Philippine Holdings Corporation (FPHC), First Philippine Industrial Corporation (FPIC), and ADTEL Inc. He is the Board Chairman of his family's company, ACRIS Corporation. He is an Alumnus of De La Salle College, Ateneo de Manila, and the University of the Philippines College of Law, Class 1952. He attended several Business Seminars, including the Advance Management Program at Harvard Business School in 1969.

# Carlo L. Katigbak, Filipino, age 53

# President and Chief Executive Officer

Mr. Carlo L. Katigbak was appointed President and Chief Executive Officer of the Company effective January 1, 2016. Mr. Katigbak became a Director on May 5, 2016. He has almost 30 years of business experience, including financial management, business operations, corporate planning, and general management. He began his career as a financial analyst with First Pacific Capital Corporation in 1992. Joining SKY Cable in 1994 as a Corporate Finance Manager, he eventually held various positions in Corporate Planning, Provincial Operations, and Finance. In 1998, he served as the first Managing Director of Pilipino Cable Corporation. He was appointed Managing Director of ABS-CBN Interactive the following year. He led the Company's pioneering efforts in various digital services such as mobile downloads, interactive television, online advertising, and online video-on-demand. In 2005, he returned to SKY Cable as Managing Director. In 2015, he was appointed the Company's Chief Operating Officer. Mr. Katigbak holds a Bachelor of Science in Management Engineering degree from the Ateneo De Manila University and completed the Advanced Management Program at Harvard Business School in 2009.

# Mario L. Bautista, Filipino, age 69

# **Board Member and General Counsel**

Mr. Bautista has been appointed Director of ABS-CBN, effective September 2020. He is also the General Counsel of ABS-CBN and was a member of the Company's Board of Advisors from 2011 to 2020. He is also a Board Adviser of First Philippine Holdings Corporation. He is a Founding Partner of the Poblador Bautista and Reyes Law Office and has been its Managing Partner since 1999. He sits on the board of directors and is a corporate secretary in several companies. Mr. Bautista graduated with a Bachelor of Arts in Communication Arts from the Ateneo de Manila University in 1975. He obtained his Bachelor of Laws Degree from the University of the Philippines in 1979 and ranked sixth in the Bar Examinations of that year. He was a Professor of Criminal Law at the Ateneo de Manila School of Law.

# Federico M. Garcia, Filipino, age 78

#### **Board Member**

Mr. Garcia has been a Director of ABS-CBN since his appointment on September 2, 1992. He was also a radio and television broadcasting consultant from January 2006. Mr. Garcia is currently the Chairman of the Programming Committee and a member of the Compensation Committee for the Chairman and CEO and Risk Management Committee. Mr. Garcia was the President of ABS-CBN from 1997 to 2003. Before he was appointed President, Mr. Garcia was Executive Vice President and General Manager of ABS-CBN from 1987 to 1998. He also worked as a TV Sales Executive with ABS-CBN in 1966 until Martial Law. Before rejoining the Company in 1987, he was Executive Vice

President of GMA Network, managing its marketing and programming activities. He attended the College of Business Administration at the University of the Philippines. Mr. Garcia is a recipient of various Philippine broadcasting industry awards.

# Federico R. Lopez, Filipino, age 61 Board Member

Mr. Federico Lopez has served as Director of the Company since August 25, 1999. Mr. Lopez is Chairman and Chief Executive Officer of First Philippine Holdings Corporation (FPH), First Gen Corporation (First Gen), and Energy Development Corporation (EDC). First Gen and EDC are publicly listed power generation companies in clean and indigenous energy and are part of the FPH portfolio. He is currently the Vice Chairman of Rockwell Land Corporation. An advocate of the environment, Mr. Lopez is the Chairman of the Oscar M. Lopez Center for Climate Change Adaptation and Disaster Risk Management Foundation (The OML Center) and the Sikat Solar Challenge Foundation, Inc. The OML Center is the result of the advocacy of the Lopez family for environmental protection and public service. He is also a member of the Board of Trustees of the World Wildlife Fund Philippines, the Philippine Disaster Recovery Foundation, and the Forest Foundation Philippines. Mr. Lopez is a member of the World Presidents Organization, Asia Business Council, ASEAN Business Club, New York Philharmonic International Advisory Board, Management Association of the Philippines, Philippine Chamber of Commerce and Industry, European Chamber of Commerce of the Philippines, and Makati Business Club. Mr. Lopez graduated with a Bachelor of Arts in Economics and International Relations (cum laude) from the University of Pennsylvania, U.S.A., in 1983.

# Rafael L. Lopez, Filipino, age 66

Mr. Rafael L. Lopez is nominated as a Director in the 2023 stockholders' meeting. He was appointed as the Company's board advisor from 2018 to 2022. Prior to that, he was the COO of ABS-CBN Global, the umbrella organization that owns the international subsidiaries of the Group. Mr. Lopez pioneered the US operations in 1994 with the founding of The Filipino Channel, the largest and leading international multimedia distributor of Filipino news and entertainment. As COO, Mr. Lopez focused on the expansion of Global's geographical coverage, product portfolio and philanthropic services through ABS-CBN Foundation International. In 2012, Mr. Lopez won a Communication Excellence in Organizations award from the prestigious International Association of Business Communicators Philippines for his strategic leadership and effective use of communication in rebranding the pioneering TFC. Prior to ABS-CBN, he spent 12 years working as a systems analyst for Bell Atlantic. He graduated from the San Francisco State University with a Bachelor of Arts degree in Music. He also obtained a degree in computer programming from Control Data Institute and completed the Stanford Business Executive Program for Executives in 2002. Mr. Lopez is also a director in First Gen Corporation.

#### Salvador G. Tirona, Filipino, age 68 Board Member

Mr. Salvador G. Tirona has served as a Director of the Company since July 28, 2010. He is the President, Chief Operating Officer, and, concurrently, Chief Finance Officer of Lopez Holdings Corporation. He initially joined Lopez Holdings Corporation as its Chief Finance Officer in September 2005 and held this position until his appointment to his current position in 2010. He was formerly a Director and the Chief Finance Officer of Bayan Telecommunications, Inc. He joined the Lopez Group in 2003 as the Chief Finance Officer of Maynilad Water Services, Inc. He holds a Bachelor's degree in Economics from the Ateneo de Manila University and a Master's in Business Administration from the same university.

# Rafael L. Andrada, Filipino, age 62 Board Member, Independent Director

Mr. Rafael L. Andrada is nominated as an Independent Director in the 2023 stockholders' meeting. Mr. Andrada previously served as First Vice President & Treasurer of Manila Electric Company from 1999-2016. Prior to that, he was the Chief Financial Officer of Benpres Holdings Corporation from 1992-1997. He was awarded Asia's Best CFO for Investor Relations in 2012 and Asia's Best Investor Relations Professional for 2013, 2014, and 2015 by Corporate Governance Asia. He is currently an independent director in LMG Corp. Mr. Andrada holds a Bachelor of Science degree in Management from De La Salle University.

# Randolf S. David, Filipino, age, 77 Board Member, Independent Director

Mr. Randolf S. David is a professor emeritus of sociology at the University of the Philippines in Quezon City, where he retired as a Full Professor in 2010. He was educated at the University of the Philippines and the University of Manchester. He has published five books and has lectured extensively at various universities in the Philippines and abroad. He was visiting scholar at the Ryukoku Buddhist University in Kyoto in 1991 and visiting lecturer at the National Autonomous University of Mexico in 1996. In the wake of the 1986 EDSA people power revolution, he started a second career in media, hosting a multi-awarded public affairs TV talk show in the Filipino language from 1986 to 2003. His column, "Public Lives," has appeared in the Philippine Daily Inquirer since 1995. Recognized as one of the country's leading public intellectuals, he has been honored for his work in the mass media, the social sciences, and education. He is the recipient of an honorary doctorate in humanities from the Ateneo de Naga University, the Ozanam Award from the Ateneo de Manila University, and, in 2019, the Grand Prize from the Fukuoka Asian Prize of Japan. He was a member of the Board of Advisors to the Company's Board of Directors from 2011 to July 2021. He was elected as an Independent Director of the Company on July 29, 2021.

# Honorio G. Poblador IV, Filipino, age,53 Board Member, Independent Director

Mr. Honorio Poblador IV has deep experience in investment banking and private equity from Credit Suisse First Boston, Morgan Stanley Private Equity, Iron Capital Management, and Rothschild. He is the Founder and Managing Partner of The Navegar Fund. He is a Director for entities under The Bistro Group and Bo's Coffee. He is also a Director of Camp Resources and Asia Digital Holdings. He holds a Bachelor's degree in Management Economics from the Ateneo de Manila University and a Master's in Business Administration from Columbia University. He was a member of the Board of Advisors to the Company's Board of Directors from 2014 to July 2021. He was elected as an Independent Director of the Company on July 29, 2021.

# Independent Directors of the Board

Mr. Andrada, Mr. David and Mr. Poblador are independent of management and free from any business or other relationship which could, or could reasonably be perceived to, materially interfere with their exercise of independent judgment in carrying out their responsibilities as directors of the Company.

Specifically, Mr. Andrada, Mr. David and Mr. Poblador: (i) are not directors or officers or substantial stockholders of the Company or its related companies or any of its substantial shareholders (other than as independent directors of any of the foregoing); (ii) are not relatives of any director, officer or substantial shareholder of the Company, or any of its related companies or any of its substantial shareholders; (iii) are not acting as nominees or representatives of a substantial shareholder of the Company, or any of its related companies or any of its substantial shareholders; (iv) have not been employed in any executive capacity by the Company, or any of its related companies or by any of its substantial shareholders within the last two (2) years; (v) are not retained as professional advisers by the Company, any of its related companies or any of its substantial shareholders within the last two (2) years, either personally or through their firms; (vi) have not engaged and do not engage in any transaction with the Company or with any of its related companies or with any of its substantial shareholders, whether by themselves or with other persons or through a firm of which they are partners or companies of which they are directors or substantial shareholders, other than transactions which are conducted at arm's length and are immaterial; (vii) do not own more than two percent of the shares of the Company and/or its related companies or any of its substantial shareholders; (viii) are not affiliated with any non-profit organization that receives significant funding from the Company or any of its related companies or substantial shareholders; and (ix) are not employed as executive officers of another company where any of the Company's executives serve as directors. Mr. Andrada, Mr. David and Mr. Poblador do not possess any disqualifications enumerated under the Code of Corporate Governance and SEC Memorandum Circular No. 19, Series of 2016.

# List of Executive Officers

The following officers are expected to be nominated for re-election or election at the Organizational Meeting of the Board of Directors following the Annual Stockholders' Meeting on May 25, 2023.

# Maria Luisa S. Alcañeses, Filipino, age 52

# **Data Privacy Officer**

Ms. Alcañeses has more than 25 years of IT auditing and operations experience. Before being appointed Data Privacy Officer, she was the Head of ABS-CBN's IT and Technical Audit. She was responsible for managing all application systems and IT general controls review and technical process reviews covering ABS-CBN and its Subsidiaries, ABS-CBN Foundation, and Sky Cable. Before joining ABS-CBN in 2009, she was with an external audit firm, PricewaterhouseCoopers (PWC), in Dublin, Ireland, as Systems Process Assurance Manager, where she was the lead manager for the TICE (Technology, Information, Communication, and Entertainment) industry. She graduated from the University of Santo Tomas with a B.S. in Mathematics, majoring in Computer Science. Among her global certifications include: Certified Data Privacy Solutions Engineer (CDPSE), Certified Ethical Hacker (CEH), Certified Information Systems Auditor (CISA), and Certified in Risk and Information Systems Control (CRISC). She is also a member of the Advisory Council of PNP's Anti-Cybercrime Group.

# Maria Rosario S. Bartolome, Filipino, age 52

# Head, Integrated Marketing and Customer Experience

Ms. Bartolome is the Head of Integrated Marketing and Customer Experience. Before this, she was President & CEO of Play Innovations, Inc. (PII), ABS-CBN Themed Experiences Inc., and Head of ABS-CBN Integrated Marketing. Ms. Bartolome brings over 21 years of experience in integrated communications planning and media marketing. She is recognized locally and internationally for her innovative, cutting-edge media solutions shaping the Philippine media landscape. Before joining ABS-CBN, she was the Managing Director of Carat Philippines and Vice President of Universal McCann Philippines. Ms. Bartolome graduated from the Ateneo de Manila University with a degree in Communication Arts. In 2016, she completed the IAAPA Attraction Managers Program and Harvard Business School's Advanced Management Program.

# Roberto V. Barreiro, Filipino, age 62

# **Chief Partnership Officer**

As Chief Partnership Officer, Mr. Barreiro leads the efforts in establishing and managing key partnerships with entities that can benefit ABS-CBN. Mr. Barreiro brings with him years of experience in the broadcasting and entertainment industry, having served among others, as Chief Operating Officer of TV5 Network, Inc., Head of Television Group of GMA Network, Inc., President of GMA Marketing and Productions, Inc. and President of Audiovisual Communicators, Inc. (Monster Radio RX 93.1). He currently sits as a member of the Board Trustees of the Kapisanan ng mga Broadkaster sa Pilipinas. Mr. Barreiro attended college at the University of the Philippines and De La Salle University. He also was a 2001 Ten Outstanding Young Men (TOYM) Awardee for Public Service in Broadcast Media.

# Ernilda L. Bayani, Filipino, age 54

#### Head, Human Resources and Organization Development

Ms. Bayani has been the Company's Head of Human Resources and Organization Development since 2019. As Head, Ms. Bayani drives the division's strategic initiatives to ensure alignment with corporate strategies. Ms. Bayani has over 24 years of experience in Human Resources management, handling various leadership roles in the Company and others. Her expertise in HR systems, compensation, and benefits facilitated establishing, reviewing, and upgrading different enterprise-wide HR Systems in the Company. Ms. Bayani graduated from the University of the Philippines with a Bachelor's Degree in Psychology. She also graduated from the University of the Philippines with a Master's Degree in Labor and Industrial Relations in 2003.

# Aldrin M. Cerrado, Filipino, age 53

# Head, Global

Mr. Cerrado was appointed Head of Global on February 1, 2021. Before this appointment, he was the corporation's compliance officer while concurrently serving as the Chief Financial Officer of ABS-CBN Corporation since 2013. Before joining ABS CBN on July 1, 2012, Mr. Cerrado was a Partner in SyCip Gorres Velayo & Co. He is a certified public accountant with nearly 25 years of experience in providing independent assurance on financial and non-financial

information on companies in various industries, including media and entertainment. His previous roles included transaction advisory partner focused on delivering transaction support services, which included financial and commercial due diligence work and merger and acquisitions advisory work. Mr. Cerrado completed his Bachelor's in Business Administration from the University of Santo Tomas in 1991. He obtained his Master in Business Management degree, with distinction, from the Asian Institute of Management in 1998.

# Kane Errol C. Choa, Filipino, age 50

# Head, Integrated Corporate Communications

Mr. Choa is currently the head of the Integrated Corporate Communications of ABS-CBN. He is a communication leader with extensive experience in media and public relations. He also serves as the recognition director of the International Association of Business Communicators (IABC) Asia Pacific, as an adviser to the International Association of Business Communicators (IABC) Philippines, as vice president of Anak TV, a trustee of the Quezon City Tourism Council, and a member of the Standards Authority of the Kapisanan ng mga Brodkaster ng Pilipinas. He writes a column for The Philippine Star and teaches part-time at the University of Santo Tomas. He obtained his Master of Science degree in Media and Communications with Merit from The London School of Economics and Political Science in 2005 as a British Chevening scholar.

# Ma. Cherrie R. Cruz, Filipino, age 53

# Head, Legal Services

Atty. Cherrie Cruz is the head of ABS-CBN's Legal Services. She has been with the company for 15 years where she started as the head of Labor, Litigation and Intellectual Property team. Prior to joining ABS-CBN, Atty. Cruz was a partner at Soo Gutierrez Leogardo & Lee Law Offices. Her litigation practice focuses on Civil, Commercial, Labor Relations, Criminal, and Intellectual Property Law. Atty. Cruz graduated with a Bachelor of Science Degree in Management, major in Legal Management from Ateneo de Manila University in 1990. She obtained her Bachelor of Laws Degree (second honors) from Ateneo de Manila School of Law in 1994. In 1999, she earned a citation from the Integrated Bar of the Philippines for rendering the highest form of service to the bar. Atty. Cruz was also a part-time lecturer in Ateneo de Manila University School of Management.

#### Carmela Grace C. Del Mundo, Filipino, age 51

#### Head, Internal Audit

Carmela Grace Del Mundo is currently the head of the Internal Audit Division of ABS-CBN. She has over 25 years of experience in internal audit, finance operations, and risk management. Before her role as the Head of Internal Audit, she was the Head of Financial and Operations Audit. She was responsible for overseeing and managing the financial and operations review of ABS-CBN and its subsidiaries, Sky Cable and ABS CBN Lingkod Kapamilya Foundation. Before joining ABS-CBN, she was with Bayan Telecommunications Inc. as Audit Manager, Finance Officer at Asea Brown Boveri Inc., and Technical Staff Consultant at Sycip Gorres and Velayo and Co. She graduated from De La Salle University with a Bachelor of Arts in Asian Studies and a Bachelor of Science in Accountancy. She also completed the Advanced Management Program at the Asian Institute of Management. Carmela is a Certified Public Accountant, Internal Auditor, Fraud Examiner, and Forensic Accountant.

# Laurenti M. Dyogi, Filipino, Age 57 Head, Entertainment Production

Mr. Laurenti M. Dyogi is the head of Entertainment Production where he is responsible for the conceptualization, production and management of TV Entertainment programs on ABS-CBN Channel 2. Mr. Dyogi began his career in ABS-CBN as a production assistant in 1990, eventually becoming a TV director of shows such as Pinoy Big Brother (reality game show), Homeboy (talk show), G-Mik and Gimik (youth-oriented shows), ATBP, Ang TV (kiddie variety/educational shows). He was appointed as Business Unit Head for Production in 2005 and Head of Entertainment Production in 2012. He was also appointed as Head of Star Magic effective December 2020. He received his Bachelor of Arts in Communication, Major in Broadcasting in 1987 from the University of the Philippines Diliman, with distinction as Cum Laude. In 2017, he completed the Master in Business Administration (MBA) program in INSEAD, Singapore campus. He is a member of the Director's Guild of the Philippines and a University of the Philippines College of Mass Communication Foundation.

#### Head, ABS-CBN Films

Kriz Anthony Gazmen has 15 years of experience in the film industry as a producer, screenwriter, and creative director. Before being appointed Head of ABS-CBN Films, he was the Business Unit Head of Black Sheep, responsible for creating the brand, crafting and implementing strategies to capture a new audience base, and creative and business direction of all its projects. Black Sheep gave the industry a new "mainstream-indie" brand that collaborates and connects filmmakers, giving them a platform to push their stories to a broader reach. He also represented ABS-CBN Films and brought its projects to international film markets and festivals. He was also selected as a participant and mentor in international film labs and collaborated with global filmmakers. Before heading Black Sheep, he was the creative director for Star Cinema, where his works as a screenwriter and producer garnered multiple awards and recognitions from award-giving bodies. He graduated from the University of the Philippines Diliman, cum laude, with a degree in Film and Audio-Visual Communication.

# Dennis Marco A. Liquigan, Filipino, age 53

#### Head, ABS-CBN Music

Mr. Liquigan was appointed Head of ABS-CBN Music (formerly Star Music) in 2013. Before becoming Head of ABS-CBN Music, he held various positions in ABS-CBN, starting as a Researcher, then as a Segment Producer for Showbiz Lingo, an Executive Producer for The Buzz, and rising up the rank as Promo Director for Star Cinema. He graduated from the University of Santo Tomas with a Bachelor of Arts degree in Communication Arts.

# Eugenio Lopez IV, Filipino, age 43 Head, Digital

Mr. Lopez is the Head of Digital of ABS-CBN Corporation. Before this appointment, Mr. Lopez spent the past four years in Sky Cable in various capacities: Customer Engineering, Project Management Office, and Program Owner for Business Transformation. Before this, he spent four years with Energy Development Corporation in the Information Technology Group as its IT Integration Manager, where he managed EDC's Central IT Group. He graduated with a Bachelor of Arts (BA) in Psychology and completed a Master's in Business Administration (MBA) at Notre Dame de Namur University.

# Vincent Paul O. Piedad, Filipino, Age 53

#### **OIC Finance Group**

Mr. Vincent Paul Piedad has over 25 years of extensive experience in Treasury and Risk Management, Planning, Controllership, and Procurement. Mr. Piedad joined SKY Cable as its Chief Finance Officer in 2018. Prior to that, he has held various key positions in building materials company CEMEX's operations in the Philippines and Asia, having led its regional finance and procurement organizations. Mr. Piedad graduated from the Ateneo de Manila University with a degree in Management Engineering and an MBA from the University of Michigan in Ann Arbor. He has also completed executive education courses from Stanford, Wharton, Carnegie Mellon, and Thunderbird.

# Claudia Veronica G. Suarez, Filipino, Age 53 President and COO, SKYCable Corporation

Ms. Suarez has been serving as SKYCable's COO since January 2022, leveraging over 25 years of experience in brand and product management, operations, and general management. Prior to her current role, she held various positions within the SKY organization, including Head of the Programming & Acquisitions group in 2008 and Business Unit Head of the Consumer Group in 2016. In 2008, she was transferred to SKYCable from ABS-CBN Interactive, where she had been the Head of the Online and Mobile Group. Ms. Suarez was also the Managing Director of SKYMall in 1999. She began her career as a Brand Manager with Procter & Gamble Philippines in 1991, working on brands in the Shampoo and Paper categories. Ms. Suarez holds a degree in Management Engineering from Ateneo de Manila University, where she graduated with honors. In addition, she participated in ABS-CBN's Executive Development Program in 2017.

#### Mary Anne Francis T. Torres, Filipino, age 45 Head, Integrated News and Current Affairs

Ms. Torres has almost 25 years of journalism experience. Prior to being appointed as the Head of Integrated News and Current Affairs, she was the Head of News Production, where she was responsible for managing and overseeing the entire production operations of our news flagship program TV Patrol and TV Patrol Weekend. One of her notable achievements is the 2022 successful Halalan Marathon coverage. She started her career as a news writer for the ABS-

CBN News Channel (ANC) in 1998, she was eventually promoted as Executive Producer of various news programs, including "The World Tonight" with Angelo Castro Junior and Tina Monzon Palma. In 2009, she was awarded the Benigno and Corazon Aquino Fellowship by the United States Embassy in Manila, and was part of its International Visitors Leadership Program. She also handled current affairs programs, including Talkback with Tina Palma and Beyond Politics with Lynda Jumilla. In 2013, she moved to ABS-CBN as Head of Breaking News and Live Events. Concurrent to her role, she continues to work as the Managing Producer of ABS-CBN News Channel. As such, she was tasked to produce the special coverage of the Visit of Pope Francis to the Philippines in 2015, and "PILI PINAS 2016", the Presidential Town Hall Debate held in Pangasinan. At the same time, she also led the News Desk as Chief Assignment Editor from 2015-2016, deploying reporters and helping set the daily news agenda for ABS-CBN's newscasts, and its cable, radio and digital news platforms. From 2017 to 2020, she led an ecosystem of news platforms and current affairs programs, including DOCU CENTRAL, the documentary unit of ABS-CBN News. This group produced several award-winning documentaries, including "Di Ka Pasisiil", a documentary on the War in Marawi, which won a Gold in the New York Festival in 2018.

Ms. Torres graduated magna cum laude from the University of the Philippines with a degree in Broadcast Communication in 1998.

# Rossana H. Trinidad, Filipino, age 60

# Head, Integrated Sales

Ms. Trinidad was appointed as Head of Integrated Sales in January 2020. She joined ABS-CBN Corporation in 2008 as the Head of Sales Strategic Planning. At this time, she was tasked to drive strategic revenue planning/maximization by utilizing different platforms. After that, from 2012 to 2019, she held the position of Head of Channel 2 & Strategic Planning. For this role, she established strategic partnerships with agencies and client advertisers. Ms. Trinidad graduated from De La Salle University with a Bachelor of Science in Applied Math in 1984.

Ms. Trinidad has several years of experience in the media and advertising industry. She was previously President & CEO of ZenithOptimedia Philippines, Media Planning Director for Starcom Mediavest, and Media Director for Strategic Planning in Jimenez d'Arcy.

# Ma. Socorro V. Vidanes, Filipino, age 60 Chief Operating Officer, Broadcast

Ms. Vidanes was appointed Chief Operating Officer, Broadcast on February 1, 2016. In November 2020, she was appointed concurrent Head of Creative Programs, Inc. Before this, Ms. Vidanes was Head of Free TV, Head of Channel 2 Mega Manila, and Managing Director for ABS-CBN TV Production. She has been with ABS-CBN since 1986, starting as an Associate Producer, and has since then been involved in producing all types of programs – talk shows, variety, reality, games, comedy, and drama. Ms. Vidanes obtained her Bachelor of Arts in Communication Arts from the Ateneo de Manila University. She also completed the Advance Management Program at Harvard Business School in 2014.

# Paul Michael V. Villanueva, Jr., Filipino, Age 55

# Chief Risk Management Officer, Chief Compliance Officer and Head, ABS-CBN Shared Service Center

Mr. Paul Michael V. Villanueva, Jr. has over 30 years of extensive experience in Public Accounting, Corporate Finance, Treasury Management, Debt and Equity Capital Markets, Budgeting, and Comptrollership. Mr. Villanueva joined ABS-CBN in 1999 and has held various key positions in Finance including Head of Corporate Treasury and Compliance Officer. He is the concurrent Managing Director of ABS-CBN Shared Service Center where he drives growth initiatives and ensures efficient service delivery across all transactional functions in Finance and Human Resources, as well as expertise-based services covering travel and communications, recruitment and order management, and fulfillment. Mr. Villanueva graduated from University of Santo Tomas with a degree in Bachelor of Science in Commerce, Major in Accounting. He passed the CPA Licensure exams in 1989.

# **Other Corporate Officers**

The following are the other corporate (non-executive) officers of the Company:

# Enrique I. Quiason, Filipino, age 62 Corporate Secretary

Mr. Enrique I. Quiason was appointed as Corporate Secretary in 2015. He has been the Assistant Corporate Secretary of the Company since 1993. He received a Bachelor of Science degree in Business Economics, a Bachelor of Laws degree from the University of the Philippines, and a Master of Laws degree in Securities Regulation from Georgetown University. He is a senior partner of the Quiason Makalintal Barot Torres Ibarra Sison & Damaso Law Office. He is the corporate secretary of FPHC, LHC, Lopez, Inc., Rockwell Land Corporation, ABS-CBN Holdings, Inc., and Sky Cable Corporation.

# Marifel G. Gaerlan-Cruz, Filipino, age 56 Assistant Corporate Secretary

Ms. Gaerlan-Cruz was appointed as Assistant Corporate Secretary in 2015. She was the Head of Contracts and Corporate Services since 2006 and the Head of the Legal Services Department of the Company and its subsidiaries until August 2020. She received her Bachelor of Arts in History (cum laude) from the University of the Philippines and her Juris Doctor degree (second honors) from the Ateneo de Manila School of Law.

# **Family Relationships**

Mr. Martin Lopez, Mr. Federico L. Lopez, Mr. Rafael L. Lopez, and Mr. Carlo L. Katigbak are cousins.

Mr. Martin Lopez, Mr. Federico R. Lopez and Mr. Rafael L Lopez are the uncles of Mr. Eugenio Lopez IV.

# **Significant Employees**

The Company considers its entire workforce as significant employees. Everyone is expected to work together to achieve the company's goals and objectives.

# **Changes in Control**

There have not been any arrangements that have resulted in a change in control of the Company during the period covered by this report. The Company is not aware of the existence of any voting trust arrangement among the shareholders.

# Involvement of Directors and Officers in Certain Legal Proceedings

For the past five (5) years up to April 25, 2023, the Company is not aware of any bankruptcy proceedings filed by or against any business of which a director, person nominated to become a director, executive officer, or control person of the Company is a party or of which any of their property is subject.

For the past five (5) years up to April 25, 2023, the Company is not aware of any conviction by final judgment in a criminal proceeding, domestic or foreign, or being subject to a pending criminal proceeding, domestic or foreign, of any of its director, a person nominated to become a director, executive officer, or control person, except for People of the Philippines v. Tulfo et al., a libel case filed and still pending against Eugenio Lopez III, in his former capacity as President and CEO of the Company.

For the past five (5) years up to April 25, 2023, the Company is not aware of any order, judgment, or decree not subsequently reversed, superseded, or vacated by any court of competent jurisdiction, domestic or foreign, permanently or temporarily enjoining, barring, suspending, or otherwise limiting the involvement of a director, person nominated to become a director, executive officer, or control person of the Company in any business, securities, commodities, or banking activities.

For the past five (5) years up to April 25, 2023, the Company is not aware of any findings by a domestic or foreign court of competent jurisdiction (in a civil action), the Commission or comparable foreign body, or a domestic or

foreign exchange or electronic marketplace or self-regulatory organization, that any of its directors, a person nominated to become a director, executive officer, or control person has violated a securities or commodities law.

# **Relationships and Related Transactions**

For a detailed discussion of ABS-CBN's related party transactions, see the accompanying notes to the Company's audited consolidated financial statements.

Except for transactions discussed in the accompanying notes to the Company's audited consolidated financial statements, there had been no material transactions during the past two (2) years, nor is any material transaction presently proposed to which the Company was or is to be a party in which any director, executive officer of the Company, or a security holder of more than 10% of the Company's voting securities, any relative or spouse of any such director or executive officer or owner of more than 10% of the Company's voting securities had or is to have a direct or indirect material interest.

Furthermore, there have been no material transactions during the past two (2) years, nor is any material transaction presently proposed, between the Company and parties that fall outside the definition of "related parties" under Philippine Accounting Standards (PAS) No. 24, but with whom the registrants or its related parties have a relationship (e.g., former senior management of the Company or other parties who have some other former or current relationship with the Company) that enables the parties to negotiate terms of material transactions that may not be availed from other, more clearly independent parties on an arm's length basis.

# Item 6. Compensation of Directors and Executive Officers

voluntary pay cuts from

September 2020 to December 2021)

as follows:			
	2021	2022	2023E
Salaries (Guaranteed)	147,471,967 <sup>1</sup>	187,638,870 <sup>2</sup>	182,741,467 <sup>3</sup>
Bonuses	-	-	
Others: Employee Stock Plan (compensation for			

74,812,003

262,450,873

Katigbak, Carlo L

Miranda, Raymund

Vidanes, Ma. Socorro

Cerrado, Aldrin

Lopez, Martin

Information as to the aggregate compensation paid or accrued during the last two (2) fiscal years and to be paid in the ensuing fiscal year to the Company's chief executive and four (4) other most highly compensated executive officers is as follows:

	2021	2022	2023E
Salaries (Guaranteed)	1,172,747,186 <sup>1</sup>	1,222,382,474 <sup>2</sup>	1,089,208,229 <sup>3</sup>
Bonuses	-	-	-

147,471,967

Katigbak, Carlo L

Miranda, Raymund

Vidanes, Ma. Socorro

Ventosa, Antonio

Lopez, Martin

182,741,467

Others:(Employee Stock Plan - compensation for voluntary paycuts from Sep 2020 to Dec 2021, Commissions, other cash ben)	23,005,677	206,685,358	
	1,195,752,863	1,429,067,832	1,089,208,229

<sup>1</sup>2021 - Salaries (Guaranteed) reflect voluntary pay cuts

<sup>2</sup>**2022E** - Salaries (Guaranteed), pay cuts were no longer implemented; The figures for 2022 include the Employee Stock Plan that allowed employees to own shares of the company as compensation for voluntary pay cuts from Sep 2020 to Dec 2021

<sup>3</sup>2023E – Salaries (Guaranteed), reflect salaries, 13<sup>th</sup> and 14<sup>th</sup> months pay and taxable allowance

# Item 7. Independent Public Accountants

The Company's principal accountants and external auditors are the accounting firm of SyCip, Gorres, Velayo & Company (SGV & Co.). The accounting firm of SGV & Co. has been the Company's Independent Public Accountant for the last five (5) years. There was no event in the past five (5) years where SGV & Co. and the Company had any disagreement concerning any matter relating to accounting principles or practices, financial statement disclosure, or auditing scope or procedure.

The Company has engaged SGV & Co., with Djole S. Garcia as the engagement partner, to audit the Company's books in 2022. The Company has complied with the revised SRC Rule 68, paragraph 3(b) (iv) regarding the external auditor's rotation requirements.

TAXABLE YEAR	SGV Signing Partner
2022	Ms. Djole S. Garcia
2021	Ms. Djole S. Garcia
2020	Ms. Djole S. Garcia
2019	Ms. Catherine E. Lopez
2018	Ms. Catherine E. Lopez

SGV & Co. was re-elected at the Annual Stockholders' Meeting last July 28, 2022.

Representatives of SGV & Co. for the current year and for the most recently completed fiscal year are expected to be present at the Annual Stockholders' Meeting. They will have the opportunity to make a statement if they desire to do so and are expected to be available to respond to appropriate questions.

The aggregate fees billed to ABS-CBN and its subsidiaries for each of the last two (2) fiscal years for professional services rendered by the external auditor are P10.3 million in 2022 and P12.2 million in 2021. The non-audit fees in 2022 amounted to P31.4 million, including tax compliance services and various advisory services.

The Audit Committee's Approval Policies and Procedures for the above services from SGV & Co., the external auditors, are discussed in Section IV of the Company's Manual of Corporate Governance filed with the Commission on May 26, 2017. Any Non-Assurance Service by any of the external auditors of ABS-CBN Corporation and its subsidiaries has to be approved by the Audit Committee before it is entered into or the provision of services begins. If Non-Assurance Service fees exceed the audit fees, they must be presented to the Audit Committee for approval.

#### **Item 8. Compensation Plans**

# **Employee Stock Option and Stock Grant Plans**

The Company had an employee stock option plan (ESOP) which covered 1,403,500 shares at 95% of offer price during the initial public offering. Collections were made in 48 semi-monthly installments without interest through payroll deductions. Shares offered under the ESOP have been fully paid and issued since 1995.

On March 29, 2000, the Board of Directors approved another ESOP covering 6,080,306 shares. In 2002, all the shares acquired by the Company covering this ESOP, were exercised by the employees. As of December 31, 2010, there are no more outstanding ESOP.

On February 22, 2017, the Board of Directors approved an Employee Stock Purchase Plan and an Executive Stock Purchase Plan. The ABS-CBN Employee Stock Purchase Plan was offered to rank and file employees, technical specialists and Internal Job Market members with at least one (1) year tenure, in January 2018. The maximum number of ABS-CBN common shares that was subscribed by a participant under this plan is 2,000 shares. The subscription price was at PHP29.50, which was a 15% discount on the closing price as of the offer date. The subscription price will be paid in 5 years. The Executive Stock Purchase Plan was offered to managers and artists and members of the Board of Directors with at least one (1) year tenure. Managers and artists can subscribe up to a maximum of shares equivalent to 2.5 months of their monthly salary or income. Members of the Board of Directors can subscribe up to 100,000 shares. The subscription price for the first 2,000 shares was at PHP29.50, which was a 15% discount on the closing price as of the offer date. There was no discount on the subscription price for the shares subscribed in excess of 2,000 shares. The subscription price will be paid in 5 years. The stockholders unanimously approved the Employee Stock Purchase Plan and Executive Stock Purchase Plan on April 6, 2017, and the Securities and Exchange Commission (SEC) resolved that the issuance of said shares is exempt from the registration requirement, pursuant to Section 10.2 of the Securities and Regulation Code, on September 28, 2017. From January 22, 2018 to February 9, 2018, the Company offered shares to qualified employees and executives under the ESPP and the Executive Stock Purchase Plan and as of February 22, 2018, the Company accepted a total subscription from participants of 11,391,500 common shares.

On August 20, 2020, the Board of Directors recommended to the stockholders the amendment of Section 12.1 of the Executive Stock Purchase Plan to allow the withdrawal of Participants thereto at any time. The total withdrawn shares up to March 31, 2023 was 11,350,060 common shares which reverted to the Company as part of its unissued common shares. 41,440 shares remained as part of the ESPP & ASPP, to be distributed to the participants.

On December 18, 2020, the Board of Directors approved the ABS-CBN Stock Purchase Plans and Stock Grant Plans. The ABS-CBN Stock Purchase Plan 1 will apply to all employees who agreed to a pay reduction from September 2020 until February 2021. The ABS-CBN Stock Purchase Plan 2 will apply to all employees who agreed to a pay reduction from March to December 2021. The subscription price is based on the 45-day preceding volume weighted average price as of May 31, 2021. The ABS-CBN Stock Grant Plans will be given to employees who were promoted anytime between September 2020 to December 2021 and who did not receive any salary adjustment for the said period. There will be a holding period of six (6) months from the award date. The shares may only be sold encumbered or disposed of after the holding period. The stockholders unanimously approved the Employee Stock Purchase Plan and Executive Stock Purchase Plan on February 2, 2021, and the Securities and Exchange Commission (SEC) resolved that the issuance of said shares is exempt from the registration requirement, pursuant to Section 10.2 of the Securities and Regulation Code, on December 9, 2021. The Philippine Stock Exchange approved listing 19,150,319 shares for the SPP1 & SPP2 on August 25, 2022, and 8,534,000 shares for Stock Grant on October 6, 2022. The shares were distributed to the employees through either Certificated and Scripless form after the listing of the shares.

# C. ISSUANCE AND EXCHANGE OF SECURITIES

Item 9. Item Authorization or Issuance of Securities Other than for Exchange

No action is to be taken with respect to the authorization or issuance of securities.

#### Item 10. Modification or Exchange of Securities

No action is to be taken with respect to the modification or exchange of the Company's securities.

#### Item 11. Financial and Other Information

No action is to be taken.

#### Item 12. Mergers, Consolidations, Acquisitions, and Similar Matters

No action is to be taken with respect to mergers, consolidations, acquisitions, and similar matters.

# Item 13. Acquisition or Disposition of Property

No action is to be taken with respect to the acquisition or disposition of any property.

#### Item 14. Restatement of Accounts

No action is to be taken with respect to the restatement of any asset, capital or surplus account of the Company.

# **D. OTHER MATTERS**

#### Item 15. Action with Respect to Reports

- Approval of the Minutes of the Annual Meeting of the Stockholders held on July 28, 2022 covering the following matters:
  - Approval of the Minutes of the Annual Stockholders' Meeting held on July 29, 2021
  - Report of the President and Discussions of Questions from the Stockholders
  - Approval of Audited Financial Statements for the Year Ended December 31, 2021
  - Election of the Directors
  - Ratification and approval of the acts of Board, the Officers and Management for the fiscal year 2021
  - Appointment of External Auditors
  - Adjournment
- Approval of the Annual Report of Management and the Audited Financial Statements for the year ending December 31, 2022

#### Item 16. Matters Not Required to be Submitted

No action is to be taken with respect to any matter that is not required to be submitted to a vote of security holders.

#### Item 17. Amendment of Charter, By-laws or Other Documents

No action is to be taken with respect to an amendment of the Articles of Incorporation or By-laws of ABS-CBN.

#### Item 18. Other Proposed Actions

Other proposed actions in the Agenda are:

- Ratification of all acts of the Board of Directors and Management for the period covering January 1, 2022 through December 31, 2022 adopted in the ordinary course of business. These matters have already been approved by the Board of Directors and these acts are not being submitted for approval or disapproval and are subject to general ratification of stockholders:
  - (a) The resolutions of the Board were duly adopted in the normal course of trade or business and involve:
    - i) Approval of contracts, projects, investments, and other acts which have been covered by disclosures to the PSE and the SEC;
    - ii) Treasury matters, including borrowings, opening of accounts and bank transactions; and
    - iii) Housekeeping matters, including the appointment of signatories and amendments thereof.
  - (b) Election of the members of the Board, including the independent directors, for the ensuing year.
  - (c) Election of the external auditor and fixing its remuneration.
- Other Business:

Under SEC Memorandum Circular No. 14, series of 2020, stockholders who alone, or together with other shareholders, hold at least 5% of the outstanding capital stock of ABS-CBN, shall have the right to include items on the agenda prior to the annual stockholders meeting.

The Company did not receive any such request to include items on the agenda in accordance with the Memorandum Circular before the filing of this Definitive Information Statement. Items proposed to be added on the agenda pursuant to the Memorandum Circular after the filing of this Definitive Information Statement shall be filed under Other Business.

#### Item 19. Voting Procedures

- (a) Vote Required: The proposed actions listed in Item 15 and Item 18, as in motions in general, require the affirmative vote of a majority of the shares of the Company's common stock and preferred stock present through remote communication, electronic voting in absentia and/or represented and entitled to vote via proxy. The manner of voting is non-cumulative, except as to the election of directors.
- (b) Method: Straight and cumulative voting. In the election of directors, the top eleven nominees with the most number of votes will be elected as directors. If the number of nominees does not exceed the number of directors to be elected, all the shares present or represented at the meeting will be cast in favor of the nominees. If the number of nominees exceeds the number of directors to be elected, voting will be done by ballots. On the election of directors, each stockholder may vote such number of shares for as many persons as there are directors to be elected or he may accumulate such shares and give one candidate as many votes as the number of directors to be elected multiplied by the number of his shares shall equal, or he may distribute them on the same principle among as many candidates as he shall see fit; provided, that the total number of votes cast by him shall not exceed the number of shares owned by him multiplied by the whole number of directors to be elected. In light of regulations relating to the COVID-19 pandemic, stockholders will only be allowed to vote by appointing the Chairman of the meeting as proxy or via electronic voting in absentia.

Voting will be by poll. Upon registration at the annual stockholders' meeting, each stockholder will be provided with an electronic ballot to enable him to vote on each item or proposal in the Agenda. All votes will be counted and tabulated by the Office of the Corporate Secretary and the results will be validated by SGV & Co.

The Corporate Secretary together with the Stock Transfer Agent will be responsible for counting the votes based on the number of shares entitled to vote owned by the stockholders who are present or represented by proxies at any meeting of the stockholders, and the results will be validated by SGV & Co.

(c) Participation via Remote Communication

The meeting will be held via remote communication. The stockholders may vote, as set forth below, by voting in absentia or by voting through the Chairman of the meeting as proxy.

The live webcast of the Annual Stockholders Meeting may be accessed through <a href="https://conveneagm.com/ph/abscbn\_asm2023">https://conveneagm.com/ph/abscbn\_asm2023</a>. To enable the Company to perform validation procedures, identify the shareholders participating by remote communication and record their presence for purposes of quorum, the shareholders shall follow the registration and validation procedures attached as Annex A to the notice.

Upon the written request of a stockholder, the Company undertakes to furnish said stockholder with a copy of the Company's annual report on SEC Form 17-A free of charge. Any written request for a copy of the annual report shall be addressed to the following:

ABS-CBN Corporation ABS-CBN Broadcast Center Sgt. Esguerra Avenue corner Mother Ignacia Street, Diliman, Quezon City

Attention: Vincent Paul O. Piedad OIC, Finance Group

After reasonable inquiry and to the best of my knowledge and belief, I certify that the information set forth in this report is true, complete and correct. This report is signed in Pasig City on April 27, 2023.

**ABS-CBN CORPORATION** 

By:

**ENRIQUE I. QUIASON** Corporate Secretary

#### PART I - BUSINESS AND GENERAL INFORMATION

#### 1. Business Overview

## 1.1. Historical Background

ABS-CBN Corporation ("ABS-CBN" or the "Company") traces its roots to Bolinao Electronics Corporation (BEC), established in 1946 as an assembler of radio transmitting equipment. In 1952, BEC adopted the business name Alto Broadcasting System (ABS) and began setting up the country's first television broadcast in 1953. On September 24, 1956, the Chronicle Broadcasting Network (CBN), owned by Don Eugenio Lopez Sr. of the Lopez family, was organized primarily for radio broadcasting. In 1957, Don Eugenio Lopez Sr. acquired ABS, and on February 1, 1967, the operations of ABS and CBN were integrated, and BEC changed its corporate name to ABS-CBN Broadcasting Corporation. On August 16, 2010, the Philippine Securities and Exchange Commission (SEC) approved the change of the Company's corporate name to ABS-CBN Corporation. This change was meant to reflect the Company's diverse business interests.

ABS-CBN achieved many firsts since it started the television industry in the country in 1953. However, with the imposition of martial law in September 1972, ABS-CBN ceased operations as the government forcibly took control of the Company. ABS-CBN resumed commercial operations in 1986 after the People Power or EDSA revolution.

Recovery after fourteen (14) years of absence was difficult as resources were scarce. Nevertheless, through relentless effort, ABS-CBN recaptured leadership in the Philippine television and radio industries by 1988. During the 1990s and the early part of the new millennium, the Company expanded and ventured into complementary businesses in cable and satellite TV, international syndication, music, feature films, artist management, sports, and the online space as well as mobile services, consumer products, theme parks, events and concerts and magazine publishing.

On 05 May 2020, the National Telecommunications Commission ("NTC") issued an Order which directed ABS-CBN to cease operating all its radio and television stations throughout the Philippines (the "CDO"). On 30 June 2020, the NTC likewise issued an *Alias* Cease and Desist Order, which directed the shutdown of ABS-CBN's Digital Terrestrial Television DTT) network (the "*Alias* CDO").

On July 10, 2020, the House Committee on Legislative Franchises passed and approved the Resolution, which denied the franchise application of ABS-CBN to construct, install, establish, operate, and maintain radio and television broadcasting stations in the Philippines (the "Resolution").

Under the Resolution, the House Committee on Legislative Franchises adopted the findings and recommendations of a Technical Working Group (TWG), which recommended that the committee deny the broadcast franchise application of ABS-CBN. The Resolution also stated that based on Section 49 of the 18th Congress' Rules of the House of Representatives, all of the House Bills and House Resolutions relative to the grant or renewal of the franchise application of ABS-CBN are "laid on the table," or effectively "killed." Consequently, ABS-CBN was no longer authorized to operate as a broadcast company.

Through a decision dated 9 September 2020, the NTC recalled all the frequencies assigned to the Company. The NTC also canceled all provisional authorities granted to the Company.

The Company has continued to produce world-class content and distribute its programs on different platforms such as Cable and Satellite TV (domestic and international), domestic free TV through various partnerships with local broadcasters, 3rd party digital platforms, ABS-CBN's streaming service iWantTFC, and through co-production and syndication agreements with international streaming platforms.

## 1.2. Lines of Business

ABS-CBN is one of the Philippines' leading media and entertainment companies. The Company presents its operations into the following reportable segments:

- A. Content Creation, Production, and Distribution
- B. Cable, Satellite, and Broadband

# **©** CONTENT CREATION, PRODUCTION, AND DISTRIBUTION

Content Creation, Production, and Distribution refers to content created and produced by ABS-CBN and exhibited on terrestrial free television (TV), cable and satellite channels, and online streaming and TVOD/SVOD platforms; international syndication and distribution of content and linear channels; feature films; music; digital and on-line publications; as well as live events and concerts.

Audiences can watch ABS-CBN programs on free analog and digital terrestrial TV via A2Z and TV5's national networks and various domestic and international cable/satellite providers. ABS-CBN manages multiple cable/satellite, IPTV, and online linear channels, including Kapamilya Channel, Cinemo, Jeepney TV, CinemaOne, Metro Channel, MYX, and Knowledge Channel. ABS-CBN's news channels include TeleRadyo and the ABS-CBN News Channel (ANC). ABS-CBN content is available across third-party online platforms like Youtube and Facebook, TVOD portals like Amazon and iTunes, and via ABS-CBN's iWantTFC and KTX. Various movies and series are available on international streaming platforms, including Netflix, Viu, and WeTV. ABS-CBN's music and podcasts are available on Spotify and different audio streaming platforms.

## **Global Operations**

The global division pioneered the international marketing and distribution of ABS-CBN content and media products in the United States in 1994 through ABS-CBN International. The main goal is to bring global Filipinos back to their roots through programs and products that reflect their needs, dreams, and aspirations.

Global's flagship product, The Filipino Channel (TFC), is a 24-hour programming service consisting of general entertainment, news, and feature programs in Tagalog and/or Tagalog-English language, distributed via cable, direct-to-home (DTH) satellite, online (iWantTFC), internet protocol television (IPTV), mobile applications and over-the-top media streaming services, to suit the needs and preferences of over 10 million Filipinos overseas. TFC distributes content in over two hundred countries worldwide with an on-ground presence in the United States, Canada, Middle East, Europe, Australia, and Asia Pacific, through ABS-CBN's international subsidiaries, affiliates, and/or third-party distributors and carriage partners.

Global is also promoting and producing live entertainment and shows, including music events, concerts, and tours, strategically aimed at bringing Filipino talent to the world stage and reaching international audiences. It likewise operates MYX, a global platform that offers live and on-demand access to exclusive Filipino music and entertainment content. It celebrates the next generation of Filipino artists, creatives & filmmakers alongside international stars.

Global's portfolio of products and services also includes advertising sales, theatrical film distribution, retail, and philanthropic support for Filipinos and the communities they now call home.

The **Feature Films** segment of the Company is ABS-CBN Film Productions, Inc. (AFPI) or more popularly known as Star Cinema. AFPI comprises film brands like Star Cinema, Black Sheep, Cinebro, and Cinema One Originals. Movies that may be acquired or co-produced with other local or international producers are distributed by AFPI through its own Cinexpress, a consolidated circuit that includes theatrical distribution, TVOD via iWantTFC, KTX, and 3<sup>rd</sup> party international platforms, satellite Pay-per-View (PPV) via Cignal, cable PPV via Sky Cable, and IPTV via TFC Global. KTX, as mentioned above, is a ticketing and live event streaming platform directly managed by AFPI. Lastly, AFPI runs the Rise Artists Studio, which trains and manages future movie stars.

The **Music** segment of the Company handles production, promotion, servicing and distribution, and music licensing. Its main business is producing and promoting Original Sound Recordings (OSRs), administrating all copyright on songs, lyrics, and musical compositions, and developing singers and songwriters. The music division

has various music labels such as Star Music, Tarsier, Starpop, and DNA Records. In addition, other business units produce audio and video content like MOR Entertainment, Myx, and OneMusicPH. Revenues mainly come from audio and video streaming and downloads from various Digital Service Providers (DSPs) such as Spotify, Apple Music, Amazon, and YouTube. Complementary to this business is the management of artists and the creation and mounting of events. The Company also produces commissioned recordings for television shows and commercial advertisements. The Company also controls a valuable music publishing, and recording catalog of iconic Filipino hit songs covering half a century. These are licensed to third parties for various uses, including theme songs in TV shows and films, commercial advertisements, and communication to the public.

The **Digital** segment of ABS-CBN manages and operates the online assets and has strategic oversight of the entire digital business of the company. These assets include some of the top domains and accounts in the world. Combining ABS-CBN's web properties, OTT, Youtube, and Facebook accounts - the overall combined audience reach of these digital properties would make ABS-CBN to be among the strongest worldwide.

News.abs-cbn.com ranks among the top 10 publishers online in the Philippines and is the top draw of the company's website.

iWantTFC is the global OTT platform owned and operated by ABS-CBN. The home of Filipino stories, the platform's vast content library spans over 60 years of entertainment, news and information, documentaries, music, and sports. Viewers enjoy popular and highly-acclaimed movies, the latest and well-loved series, features, kids and lifestyle programs, exclusive live streaming events, plus iWantTFC Originals. iWantTFC is available in AVOD and SVOD, depending on a user's location.

# CABLE, SATELLITE, AND BROADBAND

Sky Cable Corporation pioneered innovative and superior cable services in the Philippines over 30 years ago. It offers value-for-money Home Internet, Pay TV, and bundled subscription plans. It also introduces modern inpremise customer equipment ranging from 2-way digiboxes via the new SKY EVO box to high-speed modems and wifi mesh for seamless connectivity at home.

Its products include SKYCable, the leading cable TV brand in the country known for its top-notch programming with an extensive lineup of HD channels and Pay per view offerings, as well as SKY Fiber, a fiber-to-the-curb (FTTC) powered broadband service with subscription plans ranging from its best value Plan 999 at 20mbps up to 200Mbps. It also introduced SKY Fiber Edge, which utilizes its fiber-to-the-home (FTTH) backbone and competitive Ultra High-Speed plans of up to 1Gbps, available only in select condominiums and villages in Mega Manila and parts of Visayas.

SKY is also a promising player in the SME and Enterprise market, catering to commercial businesses through SKYbiz, which offers content services and customized broadband connectivity. SKYbiz is the first provider to create relevant content for the hospitality industry, making it the preferred cable TV provider of premier establishments in the country.

#### 1.3. Subsidiaries

The following is a list of the Company's active subsidiaries to which ABS-CBN has economic rights as of December 31, 2022, and 2021:

Company	Incorporation	Principal Activities	Currency	2022	2021
Content Production and Distribution					
Global:					
ABS-CBN Global Ltd. (ABS-CBN Global) <sup>(a) (j)</sup>	Cayman Islands	Holding company	United States dollar (USD)	100.0	100.0
ABS-CBN Europe Ltd. (ABS-CBN Europe) <sup>(b)(c) (j)</sup>	United Kingdom	Cable and satellite programming services	Great Britain pound (GBP)	100.0	100.0

. ,	Incorporation	Principal Activities	Currency	2022	2021
	Japan	Cable and satellite	Japanese yen (JPY)	100.0	100.0
(ABS- CBN Japan) <sup>(d) (j) €</sup>		programming services			
	Dubai, UAE	Cable and satellite	United Arab	100.0	100.0
(ABS-CBN Middle East) <sup>(b) (j)</sup>		programming services	Emirates		
			Dirham (AED)		
•	Budapest, Hungary	Holding company	USD	100.0	100.0
(ABS-CBN Hungary) <sup>(j)</sup>					100.0
	Budapest, Hungary	• • •	USD	100.0	100.0
	California, USA	Cable and satellite	USD	100.0	100.0
(ABS-CBN International) <sup>(j) (n)</sup>	Vietenie Australia	programming services	A	100.0	100.0
•	Victoria, Australia	Cable and satellite	Australian dollar	100.0	100.0
(ABS-CBN Australia) <sup>(j) (k)</sup>	<b>~</b> •	programming services	(AUD)		100.0
	Canada	Cable and satellite	The Canadian dollar	100.0	100.0
(ABS-CBN Canada) <sup>(j) (k)</sup>		programming services	(CAD)	100.0	100.0
	California, USA	Telecommunications	USD	100.0	100.0
Inc. <sup>(j) (k)</sup>					
ilms and Music:					
ABS-CBN Film Productions, Inc.	Philippines	Movie production	Philippine peso	100.0	100.0
(ABS-CBN Films)					
,	Philippines	Theater operator	Philippine peso	100.0	100.0
Varrowcast					
Creative Programs, Inc. (CPI) (v)	Philippines	Content development,	Philippine peso	100.0	100.0
		publishing, and			
		programming services			
Others:		c .	6 D D		100.0
ABS-CBN Europe Remittance Inc. <sup>(d)</sup> (j) (y)	United Kingdom	Services - money	GBP	100.0	100.0
Manay Dive Inc (b)	Dhilingings	remittance	Dhilinging goog	100.0	100.0
-Money Plus, Inc. <sup>(b)</sup>	Philippines	Services - money	Philippine peso	100.0	100.0
	California LICA	remittance		100.0	100.0
ABS-CBN Global Remittance Inc. <sup>(j) (k) (y)</sup>	California, USA	Services - money	USD	100.0	100.0
	Canada	remittance	CAD	100.0	100.0
ABS-CBN Canada Remittance Inc.(j) (n) (y)	Canada	Services - money	CAD	100.0	100.0
ARE CRN Contor for Communication Arts	Dhilippings	remittance	Dhilipping pace	100.0	100.0
ABS-CBN Center for Communication Arts, Inc. <sup>(e)</sup>	rimppines	Educational/training	Philippine peso	100.0	100.0
	Dhilippings	Non voccol operations	Dhilipping pace	100.0	100.0
ABS-CBN Global Cargo Corporation <sup>(t)</sup>	Philippines	Non-vessel operations	Philippine peso	100.0	100.0
PS CPN Integrated and Strategic	Philippipos		Philipping pace	100.0	100.0
	rimphines	near estate	r mippine peso	100.0	100.0
	Singanoro	Sonvicos support	Singaporo dollar	100.0	100.0
	angahore	Services - support		100.0	100.0
	Philippings	Somuisos production	( )	100.0	100.0
	rimphines	Services - production	r mippine peso	100.0	100.0
Property Holdings, Inc. BS-CBN Shared Service Center PTE. Ltd. <sup>(j)</sup> : (m)	Philippines Singapore Philippines	common carrier Real estate Services - support Services - production	Philippine peso Singapore dollar (SGD) Philippine peso	100.0 100.0 100.0	100.0 100.0 100.0

Company	Incorporation	Principal Activities	Currency	2022	2021
Grassfed Corporation	Philippines	Services - livestock	Philippine peso	100.0	100.0
Probabilistic Insights, Inc. <sup>(aa)</sup>	Philippines	Services - support	Philippine peso	100.0	100.0
Rosetta Holdings Corporation (RHC)	Philippines	Holding company	Philippine peso	100.0	100.0
Callirrhoe, Inc.	Philippines	Holding company	Philippine peso	100.0	100.0
ukelade Holding Corporation	Philippines	Holding company	Philippine peso	100.0	100.0
arimanok News Network, Inc.	Philippines	Content development and	Philippine peso	100.0	100.0
		programming services			
The Big Dipper Digital Content & Design,	Philippines	Digital film archiving and	Philippine peso	100.0	100.0
Inc. (Big Dipper)		central library, content licensing, and transmission			
<sup>-</sup> he Chosen Bun, Inc. (Chosen Bun) <sup>(z)</sup>	Philippines	Services - restaurant and food	Philippine peso	100.0	100.0
V Food Chefs, Inc. <sup>(bb)</sup>	Philippines	Services - restaurant and food	Philippine peso	100.0	100.0
Connect Convergence, Inc.	Philippines	Service - call center	Philippine peso	100.0	100.0
ABS-CBN Studios, Inc.	Philippines	Production facility	Philippine peso	100.0	100.0
Aedianow Strategies, Inc. (Medianow) (x)	Philippines	Marketing, sales, and advertising	Philippine peso	79.7	79.7
apientis Holdings Corporation (Sapientis)	Philippines	Holding company	Philippine peso	100.0	100.0
Columbus Technologies, Inc. (CTI) <sup>(q)</sup>	Philippines	Holding company	Philippine peso	70.0	70.0
ABS-CBN Convergence, Inc,	Philippines	Telecommunication	Philippine peso	69.3	69.3
(ABS-C) <sup>(q)</sup>					
ABS-CBN Theme Parks and Resorts Holdings, Inc. (ABS-CBN Theme Parks)	Philippines	Holding company	Philippine peso	100.0	100.0
ABS-CBN Themed Experiences, Inc. (ABS- CBN Themed Experiences) <sup>(u)(bb)</sup>	Philippines	Management of locations	Philippine peso	100.0	100.0
Play Innovations, Inc. (PII) <sup>(g)</sup> (bb)	Philippines	Theme park	Philippine peso	73.0	73.0
Play Innovations Hungary Kft. (Play Innovations) <sup>(j) (g)</sup>	Budapest, Hungary	Theme park	USD	73.0	73.0
Cable and Broadband					
Sky Vision Corporation (Sky Vision) <sup>(w)</sup> (see Note 4)	Philippines	Holding Company	Philippine peso	75.0	75.0
Sky Cable Corporation (Sky Cable) <sup>(w)</sup> (see Note 4)	Philippines	Cable television services	Philippine peso	59.4	59.4
Bisaya Cable Television Network, Inc. <sup>(h) (i) (w)</sup>	Philippines	Cable television services	Philippine peso	59.4	59.4
Bright Moon Cable Networks, Inc. <sup>(h) (w)</sup>	Philippines	Cable television services	Philippine peso	59.4	59.4
Cavite Cable Corporation <sup>(h) (w)</sup>	Philippines	Cable television services	Philippine peso	59.4	59.4
Cepsil Consultancy and Management Corporation <sup>(h) (w)</sup>	Philippines	Cable television services	Philippine peso	59.4	59.4
Davao Cableworld Network, Inc. <sup>(h) (o) (w)</sup>	Philippines	Cable television services	Philippine peso	59.4	59.4
IM Cable Networks, Inc. <sup>(h) (w)</sup>	Philippines	Cable television services	Philippine peso	59.4	59.4
IM CATV, Inc. <sup>(h) (w)</sup>	Philippines	Cable television services	Philippine peso	59.4	59.4
lotel Interactive Systems, Inc. <sup>(h) (w)</sup>	Philippines	Cable television services	Philippine peso	59.4	59.4
sla Cable TV, Inc. <sup>(h) (w)</sup>	Philippines	Cable television services	Philippine peso	59.4	59.4
Aoonsat Cable Television, Inc. <sup>(h) (o) (w)</sup>	Philippines	Cable television services	Philippine peso	59.4	59.4
ilipino Cable Corporation (PCC) <sup>(h) (w)</sup>	Philippines	Cable television services	Philippine peso	59.4	59.4
					59.4
	Philippines	Cable television services	Philippine neco		
Satellite Cable TV, Inc. <sup>(h) (w)</sup>	Philippines Philippines	Cable television services Holding company	Philippine peso Philippine peso	59.4 59.4	59.4
atellite Cable TV, Inc. <sup>(h) (w)</sup> un Cable Holdings, Incorporated (SCHI) <sup>(h)</sup> <sup>(w)</sup>	Philippines	Holding company	Philippine peso	59.4	59.4
atellite Cable TV, Inc. <sup>(h) (w)</sup> un Cable Holdings, Incorporated (SCHI) <sup>(h)</sup> <sup>(w)</sup> un Cable Systems Davao, Inc. <sup>(h) (i) (w)</sup>	Philippines	Holding company Cable television services	Philippine peso Philippine peso	59.4 59.4	59.4 59.4
atellite Cable TV, Inc. <sup>(h) (w)</sup> un Cable Holdings, Incorporated (SCHI) <sup>(h)</sup> (w) un Cable Systems Davao, Inc. <sup>(h) (i) (w)</sup> unvision Cable, Inc. <sup>(h) (w)</sup>	Philippines Philippines Philippines	Holding company Cable television services Cable television services	Philippine peso Philippine peso Philippine peso	59.4 59.4 59.4	59.4 59.4 59.4
atellite Cable TV, Inc. <sup>(h) (w)</sup> un Cable Holdings, Incorporated (SCHI) <sup>(h)</sup> (w) un Cable Systems Davao, Inc. <sup>(h) (i)</sup> (w) unvision Cable, Inc. <sup>(h) (w)</sup> arlac Cable Television Network, Inc. <sup>(h) (w)</sup>	Philippines Philippines Philippines Philippines	Holding company Cable television services Cable television services Cable television services	Philippine peso Philippine peso Philippine peso Philippine peso	59.4 59.4 59.4 59.4	59.4 59.4 59.4 59.4
atellite Cable TV, Inc. <sup>(h) (w)</sup> un Cable Holdings, Incorporated (SCHI) <sup>(h)</sup> (w) un Cable Systems Davao, Inc. <sup>(h) (i)</sup> (w) unvision Cable, Inc. <sup>(h) (w)</sup> arlac Cable Television Network, Inc. <sup>(h) (w)</sup> elemondial Holdings, Inc. <sup>(h) (i)</sup> (w)	Philippines Philippines Philippines Philippines Philippines	Holding company Cable television services Cable television services Cable television services Holding company	Philippine peso Philippine peso Philippine peso Philippine peso Philippine peso	59.4 59.4 59.4 59.4 59.4	59.4 59.4 59.4 59.4 59.4
atellite Cable TV, Inc. <sup>(h) (w)</sup> un Cable Holdings, Incorporated (SCHI) <sup>(h)</sup> (w) un Cable Systems Davao, Inc. <sup>(h) (i)</sup> (w) unvision Cable, Inc. <sup>(h) (w)</sup> arlac Cable Television Network, Inc. <sup>(h) (w)</sup> elemondial Holdings, Inc. <sup>(h) (i)</sup> (w) MY Advantage Corporation <sup>(h) (w)</sup>	Philippines Philippines Philippines Philippines Philippines Philippines	Holding company Cable television services Cable television services Cable television services Holding company Cable television services	Philippine peso Philippine peso Philippine peso Philippine peso Philippine peso Philippine peso	59.4 59.4 59.4 59.4 59.4 59.4 56.4	59.4 59.4 59.4 59.4 59.4 59.4 56.4
atellite Cable TV, Inc. <sup>(h) (w)</sup> un Cable Holdings, Incorporated (SCHI) <sup>(h)</sup> (w) un Cable Systems Davao, Inc. <sup>(h) (i)</sup> (w) unvision Cable, Inc. <sup>(h) (w)</sup> arlac Cable Television Network, Inc. <sup>(h) (w)</sup> elemondial Holdings, Inc. <sup>(h) (i)</sup> (w) MY Advantage Corporation <sup>(h) (w)</sup> cebu Cable Television, Inc. <sup>(h) (o)</sup> (p) (w)	Philippines Philippines Philippines Philippines Philippines Philippines Philippines	Holding company Cable television services Cable television services Holding company Cable television services Cable television services	Philippine peso Philippine peso Philippine peso Philippine peso Philippine peso Philippine peso Philippine peso	59.4 59.4 59.4 59.4 59.4 59.4 56.4 57.4	59.4 59.4 59.4 59.4 59.4 59.4 56.4 57.4
satellite Cable TV, Inc. <sup>(h)</sup> (w) sun Cable Holdings, Incorporated (SCHI) <sup>(h)</sup> (w) sun Cable Systems Davao, Inc. <sup>(h)</sup> (i) (w) sunvision Cable, Inc. <sup>(h)</sup> (w) Farlac Cable Television Network, Inc. <sup>(h)</sup> (w) "elemondial Holdings, Inc. <sup>(h)</sup> (i) (w) MY Advantage Corporation <sup>(h)</sup> (w) Cebu Cable Television, Inc. <sup>(h)</sup> (o) (p) (w) suburban Cable Network, Inc. <sup>(h)</sup> (w)	Philippines Philippines Philippines Philippines Philippines Philippines Philippines Philippines	Holding company Cable television services Cable television services Cable television services Holding company Cable television services Cable television services Cable television services	Philippine peso Philippine peso Philippine peso Philippine peso Philippine peso Philippine peso Philippine peso Philippine peso	59.4 59.4 59.4 59.4 59.4 56.4 57.4 54.9	59.4 59.4 59.4 59.4 59.4 56.4 57.4 54.9
atellite Cable TV, Inc. <sup>(h) (w)</sup> un Cable Holdings, Incorporated (SCHI) <sup>(h)</sup> (w) un Cable Systems Davao, Inc. <sup>(h) (i)</sup> (w) unvision Cable, Inc. <sup>(h) (w)</sup> arlac Cable Television Network, Inc. <sup>(h) (w)</sup> elemondial Holdings, Inc. <sup>(h) (i)</sup> (w) MY Advantage Corporation <sup>(h) (w)</sup> Eebu Cable Television, Inc. <sup>(h) (o)</sup> (p) (w) uburban Cable Network, Inc. <sup>(h) (w)</sup> Pacific CATV, Inc. (Pacific) <sup>(h) (o)</sup> (w)	Philippines Philippines Philippines Philippines Philippines Philippines Philippines Philippines Philippines	Holding company Cable television services Cable television services Cable television services Holding company Cable television services Cable television services Cable television services Cable television services	Philippine peso Philippine peso Philippine peso Philippine peso Philippine peso Philippine peso Philippine peso Philippine peso Philippine peso	59.4 59.4 59.4 59.4 59.4 56.4 57.4 54.9 58.0	59.4 59.4 59.4 59.4 59.4 56.4 57.4 57.4 54.9 58.0
Satellite Cable TV, Inc. <sup>(h)</sup> (w) Sun Cable Holdings, Incorporated (SCHI) <sup>(h)</sup> (w) Sun Cable Systems Davao, Inc. <sup>(h)</sup> <sup>(i)</sup> (w) Sunvision Cable, Inc. <sup>(h)</sup> <sup>(w)</sup> Tarlac Cable Television Network, Inc. <sup>(h)</sup> <sup>(w)</sup> Telemondial Holdings, Inc. <sup>(h)</sup> <sup>(i)</sup> <sup>(w)</sup> MY Advantage Corporation <sup>(h)</sup> <sup>(w)</sup> Bebu Cable Television, Inc. <sup>(h)</sup> <sup>(o)</sup> <sup>(p)</sup> <sup>(w)</sup> Suburban Cable Network, Inc. <sup>(h)</sup> <sup>(w)</sup> Pacific CATV, Inc. (Pacific) <sup>(h)</sup> <sup>(o)</sup> <sup>(w)</sup> First Ilocandia CATV, Inc. <sup>(h)</sup> <sup>(o)</sup> <sup>(w)</sup>	Philippines Philippines Philippines Philippines Philippines Philippines Philippines Philippines Philippines Philippines	Holding company Cable television services Cable television services Holding company Cable television services Cable television services Cable television services Cable television services Cable television services	Philippine peso Philippine peso Philippine peso Philippine peso Philippine peso Philippine peso Philippine peso Philippine peso Philippine peso Philippine peso	59.4 59.4 59.4 59.4 59.4 56.4 57.4 54.9 58.0 54.9	59.4 59.4 59.4 59.4 59.4 56.4 57.4 54.9 58.0 54.9
Satellite Cable TV, Inc. <sup>(h)</sup> (w) Sun Cable Holdings, Incorporated (SCHI) <sup>(h)</sup> (w) Sun Cable Systems Davao, Inc. <sup>(h)</sup> (i) (w) Sunvision Cable, Inc. <sup>(h)</sup> (w) Farlac Cable Television Network, Inc. <sup>(h)</sup> (w) Felemondial Holdings, Inc. <sup>(h)</sup> (i) (w) MY Advantage Corporation <sup>(h)</sup> (w) Cebu Cable Television, Inc. <sup>(h)</sup> (o) (p) Suburban Cable Network, Inc. <sup>(h)</sup> (w) Pacific CATV, Inc. (Pacific) <sup>(h)</sup> (o) (w) First Ilocandia CATV, Inc. <sup>(h)</sup> (o) (p) (w) Mactan CATV Network, Inc. <sup>(h)</sup> (o) (p) (w)	Philippines Philippines Philippines Philippines Philippines Philippines Philippines Philippines Philippines	Holding company Cable television services Cable television services Cable television services Holding company Cable television services Cable television services Cable television services Cable television services	Philippine peso Philippine peso Philippine peso Philippine peso Philippine peso Philippine peso Philippine peso Philippine peso Philippine peso	59.4 59.4 59.4 59.4 59.4 56.4 57.4 54.9 58.0	59.4 59.4 59.4 59.4 59.4 56.4 57.4 57.4 54.9 58.0
Satellite Cable TV, Inc. <sup>(h) (w)</sup> Sun Cable Holdings, Incorporated (SCHI) <sup>(h)</sup>	Philippines Philippines Philippines Philippines Philippines Philippines Philippines Philippines Philippines Philippines	Holding company Cable television services Cable television services Holding company Cable television services Cable television services Cable television services Cable television services Cable television services	Philippine peso Philippine peso Philippine peso Philippine peso Philippine peso Philippine peso Philippine peso Philippine peso Philippine peso Philippine peso	59.4 59.4 59.4 59.4 59.4 56.4 57.4 54.9 58.0 54.9	59.4 59.4 59.4 59.4 59.4 56.4 57.4 54.9 58.0 54.9

(a) With branches in the Philippines and Taiwan
 (b) Through ABS-CBN Global
 (c) With branches in Italy and Spain
 (d) A subsidiary of ABS-CBN Europe

- <sup>(e)</sup> Nonstock ownership interest
- (*f*) On June 5, 2017, the SEC approved the incorporation of Cinescreen. Cinescreen was established primarily to own, acquire, establish, lease, maintain, operate, manage, control, promote, advertise, undertake, and carry on the business of theatres, movie houses, and public amusement and entertainment places.
- <sup>(g)</sup> Through ABS-CBN Theme Parks
- <sup>(h)</sup> Through Sky Cable
- (i) Subsidiary of SCHI
- (j) Considered as a foreign subsidiary
- (k) A subsidiary of ABS-CBN International
- (l) With a branch in Luxembourg
- <sup>(m)</sup> With a regional operating headquarters in the Philippines
- <sup>(n)</sup> Through ABS-CBN Hungary
- <sup>(o)</sup> Subsidiary of PCC
- <sup>(p)</sup> Through Pacific
- (q) Through Sapientis
- $^{(r)}\,$  With a branch in Korea
- $^{(s)}$  A subsidiary of Sky Cable where Sky Cable effectively owns more than 50% interest
- (t) In liquidation
- (u) On July 7, 2017, the SEC approved the incorporation of ABS-CBN Themed Experiences. ABS-CBN Themed Experiences was established primarily to design, develop, manage, operate, and maintain theme and amusement parks, hotels, restaurants, coffee shops, refreshment parlors, and other attractions and facilities.
- (\*) On September 18, 2018, the SEC approved the merger of CPI and ABS-CBN Publishing, with the former being the surviving entity.
- (w) In 2012, ABS-CBN acquired an additional interest in Sky Vision, increasing its economic interest to 24.8%. The same year, Lopez, Inc. also executed a proxy in favor of ABS-CBN assigning its voting rights to Sky Vision. As a result, ABS-CBN has a voting interest of 75% in Sky Vision since 2012. Sky Vision is the holding company of Sky Cable, where ABS-CBN has an economic interest of 57.4% in 2014. In 2015, ABS-CBN purchased additional shares in Sky Vision, increasing its economic interest in Sky Vision and Sky Cable to 75% and 59.4%, respectively.
- (x) In 2014, CPI and Sky Cable agreed to form a joint venture company. Medianow, which was incorporated on August 22, 2014, is 78.7% effectively owned by the Company in 2014. As a result of the acquisition of an additional interest in Sky Vision, the economic interest in Medianow increased to 79.7% in 2015.
- <sup>(y)</sup> On June 30, 2018, ABS-CBN Europe Remittance Inc., ABS-CBN Global Remittance Inc., and ABS-CBN Canada Remittance Inc. ceased operations.
- (2) On March 12, 2019, the SEC approved the incorporation of Chosen Bun. Chose Bun was established primarily to raise, process, manufacture and package all kinds of food products; to establish, operate, manage, and maintain restaurants, coffee shops, and refreshments parlors; to serve and cater foods, drinks, refreshments, and other food or commodities.
- (aa) On June 18, 2019, the SEC approved the incorporation of Probabilistic Insights, Inc. Probabilistic Insights, Inc. was established primarily to provide software products and data science services including but not limited to management consulting, marketing services such as direct marketing, database marketing, workshop facilitation and marketing training.
- <sup>(bb)</sup> The Company decided to wind-down its food and beverage and experience operations in July 2020.

Company	Principal Activity	Date of Incorporation	Relationship
Lopez, Inc.	Holding Company	11 August 1967	Parent of ABS-CBN
Lopez Holdings Corporation*	Holding Company	08 June 1993	Under common control of Lopez Inc.
ABS-CBN Holdings Corporation		30 March 1999	Under common control of Lopez Inc.
A CJ O Shopping Corporation**	Home shopping	13 August 2013	50% owned by ABS-CBN
ALA Sports Promotions International, Inc.	Boxing promotions	4 December 2013	44% owned by ABS-CBN
Daum Kakao Corporation***	Services	16 February 2015	50% owned by ABS-CBN
The Flagship, Inc.	Services	20 October 2015	40% owned by ABS-CBN

#### 1.4. Significant Philippine Associates and Affiliates

\*Formerly Benpres Holdings Corporation

\*\* On June 25, 2020, the stockholders and BOD of the A CJ O Shopping Corporation approved a plan of liquidation and cessation of operations effective December 31, 2020. In November 2020, the Company discontinued its operations to prevent further losses.

\*\*\* On January 31, 2019, the Philippine SEC has approved Daum Kakao's decrease in its capital stock from \$200 million to \$26 million. As of June 3, 2021, Daum Kakao has returned capital of \$264 million to the joint venturers. Refer to Note 13 of the Company's 2022 audited consolidated financial statements.

#### 1.5. Competition

#### MEDIA NETWORK AND STUDIO ENTERTAINMENT

#### **Content Production and Distribution**

ABS-CBN continues to be a significant supplier of Filipino entertainment, news, and current affairs programs for free TV, cable, and satellite channels and online platforms both in the Philippines and worldwide.

The Company faces competition for program distribution from other producers of Filipino programming and international producers. ABS-CBN competes with other programming providers for channel space and compensation for carriage from cable television operators and other multi-channel distributors. For such program services, distributors select programming based on various considerations, including the price charged for the programming and the quality, quantity, and variety of programming.

ABS-CBN's content library of in-house produced drama series, movies, reality shows, variety shows, documentaries, and the like, runs in the hundreds of thousands of hours combined. Moreover, the Company also has exclusive exhibition licenses for numerous popular local and foreign-acquired programs and movies.

Competition in acquiring foreign-produced programming and films has also been more significant than in previous years. The Company competes with other Philippine entities, pan-regional cable programming producers, and OTT platforms in acquiring rights to popular foreign shows and films.

#### <u>Global</u>

Global distributes TFC and other media content in the US, Canada, Middle East, Europe, Australia, and Asia Pacific on owned and operated platforms and through various multichannel video programming distributors (MVPDs) and over-the-top streaming media services.

TFC competes for audience attention with Filipino content providers in the regions and with mainstream media content providers on satellite television and cable systems, national broadcast networks, regional and local broadcast stations, and on-demand streaming media services.

## Films and Music

<u>Feature Film Production and Distribution</u>: AFPI competes for the services of a limited pool of recognized and bankable creative talents, both artists and production staff, and for film rights and scripts, which are essential to the success of a feature film. The Company likewise competes with other feature film producers, including established Filipino studios, an increasing number of smaller independent producers, and major foreign studios such as Disney, Dreamworks, and Warner Brothers.

The number of films released by the Company's competitors in any given period may create an oversupply of products in the market, reducing the Company's share of gross box office admissions. Star Cinema also competes with other forms of entertainment and leisure time activities such as streaming, travel, and dining. Piracy also takes a considerable chunk of the Company's earnings potential.

<u>Music Production and Promotion</u>: The Music Group's primary business is the production and promotion of Original Sound Recordings (OSRs), administration of all copyright on songs, lyrics, and musical compositions, and the development of singers and songwriters. Revenues come mainly from audio and video streaming and downloads from various Digital Service Providers (DSPs) like Spotify, Apple Music, Amazon, and YouTube. Complementary to this business is the management of artists and the creation and mounting of events.

<u>Music Servicing and Distribution</u>: The Company also produces commissioned recordings for television shows and commercial advertisements and distributes recordings for various music and movie producers.

<u>Music Publishing and Licensing</u>: The Company controls a valuable music publishing, and sound recording catalog of iconic Filipino hit songs spanning over half a century. These are licensed to third parties for various usages, including theme songs in commercials, TV shows, and films.

## CABLE, SATELLITE, AND BROADBAND

SKY Cable is one of the significant providers of cable and broadband services in the Philippines. SKY Cable competes with Cable and DTH operators in certain cities, but no wired cable operator has the same scale and coverage as SKY Cable.

SKYcable competes for viewer attention and subscriptions with other entertainment, news, and information providers, including other cable television systems, broadcast television stations, and OTT service providers.

Critical competitive factors include coverage and subscriber base, quality and variety of the program offerings, fees charged for basic and premium services, and the effectiveness of marketing efforts.

The broadband business where Sky Cable operates has several direct competitors. These competitors range from large telecommunications companies to smaller, dedicated cable broadband service providers catering to individuals and businesses alike. Key competitive factors aside from price include fiber facilities, speed, service reliability, and easy access to 24/7 customer service.

#### DIGITAL

As of Jan 2023, ABS-CBN Entertainment YouTube channel remains the most subscribed and viewed YouTube Channel in the Media & Entertainment Category ranking in Southeast Asia with 42.1 million subscribers and over 56.3 billion lifetime views. Viewership increased by 11% from 2021 to 2022 as ABS-CBN strengthened its digital presence to make its content more accessible to audiences on many platforms.

Other ABS-CBN YouTube channels that rank among the most subscribed and most viewed in the Philippines are ABS-CBN News (14.6M subscribers and 10B views), ABS-CBN Star Music (8.2M subscribers and 3.6B views), ABS-CBN Star Cinema (6.8M subscribers and 2.3B views), iWantTFC (3.5M subscribers and 568M views), Idol Philippines (2.4M subscribers and 779M views) and Pinoy Big Brother ABS-CBN (5M subscribers and 2.9B views).

#### 1.6. Patents, Trademarks, Licenses, Franchises, Concessions, and Royalty

ABS-CBN produces programs, recordings, and music and provides programming services over which ABS-CBN, directly or indirectly, owns and holds intellectual property rights. ABS-CBN owns various trademarks and copyright over most programs it produces. It has also acquired the rights over the content of several third-party production entities and its co-produced content.

# Third Party-owned Foreign and Local Films and Programs aired through the ABS-CBN Platforms or Third-Party Platforms

ABS-CBN and its subsidiaries have licenses from foreign and local program and feature film owners to distribute the same through its platforms and other programming services in the Philippines and territories where said platforms and programming services are distributed. These licenses have an average term of 2 to 3 years.

In some instances, ABS-CBN is granted sub-license or assignment rights over programs, films, or events produced by third parties exhibited under license, distribution, and other industry standard arrangements with third-party platform owners and/or operators.

#### **Music Licenses**

ABS-CBN and its subsidiaries secure synchronization licenses for music used in films and TV programs for musical compositions and sound recordings. Fees for public performance rights of TFC are paid to the relevant collecting societies in the territories where the channels are operated.

#### **Government Regulations on Principal Products or Services**

The 1987 Philippine Constitution provides that "ownership and management of mass media shall be limited to citizens of the Philippines, or corporations, cooperatives or associations wholly-owned and managed by such citizens" (Section 11, Article XVI). As a result, the Company is subject to a nationality restriction, which it has continuously and fully complied with.

The government departments and agencies that administer the laws governing the exhibition and distribution of content are the Department of Information and Communications Technology (DICT), the Movie and Television Review and Classification Board (MTRCB), the Optical Media Board (OMB), and the Department of Labor and Employment (DOLE).

The DICT is the primary policy, planning, coordinating, implementing, and administrative entity of the Executive Branch of the government that plans, promotes and develops the national ICT agenda. Although the NTC is attached to the DICT for policy and program coordination, the DICT does not have the power to review the acts and resolutions of the NTC.

The MTRCB is responsible for rating television and film in the Philippines. It screens, reviews, and examines motion pictures, television programs, and publicity materials and then classifies them based on their content. It is also the regulatory body that initiates plans and fosters cooperation in the industry to improve, upgrade and make viable the industry as one source of fueling the national economy.

The OMB was created under the state's policy to institute means to regulate the manufacture, mastering, replication, importation, and exportation of optical media. To this end, the OMB has been empowered to formulate and implement policies and programs necessary to accomplish the purposes of the Optical Media Act of 2003. It has also been granted the power to supervise, regulate, grant, or renew licenses. Its authority also encompasses inspections, applying for and obtaining search warrants, and acting as a complainant in criminal prosecutions for violators of the Act. It can hear and resolve administrative cases against violators of the Act and impose sanctions, confiscate optical media, and suspend, cancel, or deny renewal of licenses.

In addition to the restrictions imposed by government agencies, a mass media company must also follow the rules and industry standards promulgated by the *Kapisanan ng mga Brodkaster sa Pilipinas* (KBP), of which the Company is a member. The KBP is a self-regulating trade organization consisting of television and radio operators. It formulates policies and guidelines for the operations of its members and enforces programming and advertising rules.

## **Costs and Effect of Compliance with Environmental Laws**

Development projects classified by law as environmentally critical or projects within statutorily defined environmentally critical areas must obtain an Environmental Compliance Certificate (ECC) before commencement. Through its regional offices or the Environmental Management Bureau (EMB), the Department of Environment and Natural Resources (DENR) determines whether a project is environmentally critical or located in an ecologically critical area.

The ECC is a government certification that (i) the proposed project or undertaking will not cause a significant adverse environmental impact; (ii) that the proponent has complied with all the requirements of the Environmental Impact System (EIS) system and; (iii) that the proponent is committed to implement its approved environmental management plan in the EIS or, if an IEE was required, that it will comply with the mitigation measures suggested therein. The ECC contains specific measures and conditions that the project proponent must undertake before and during the project's operation, and in some cases, during the abandonment phase of the project to mitigate identified environmental impact.

ABS-CBN is not engaged in any project or activity that may require compliance with these requirements. For the past three years, there were no costs related to the effect of compliance with environmental laws.

However, if and when applicable, the Company shall apply for and secures proper permits, clearances, or exemptions from the DENR, Department of Health, Civil Aviation Authority of the Philippines, and other regulatory agencies, as may be necessary for the conduct of its business operations.

#### Employees and agreements of labor contracts, including duration

ABS-CBN and its Subsidiaries had 3,867 regular employees, 324 project employees, 626 program-based employees, and 884 independent contractors as of December 31, 2022.

The Philippine Labor Code and other statutory enactments provide the minimum benefits employers must provide to their employees. These include certain social security benefits, such as benefits mandated by the Social Security Act of 1997 (R.A. No. 8282), the National Health Insurance Act of 1995 (R.A. No. 7875), as amended, and the Home Development Fund Law of 2009 (R.A. No. 9679).

Under the Social Security Act of 1997, social security coverage is compulsory for all employees under 60. An employer is obligated to deduct and withhold from each employee's monthly salary, wage, compensation, or earnings the employee's contribution, and the employer, for its part, makes a counterpart contribution for the employee and remits both amounts to the Social Security System (SSS). These remittances enable the employees to claim their pension, death benefits, permanent disability benefits, funeral benefits, sickness benefits, and maternity-leave benefits. The Social Security Act of 1997 imposes penal sanctions if an employer fails to remit contributions to the SSS. For corporate employers, the penalty is imposed on its president and board of directors members.

The National Health Insurance Act created the National Health Insurance Program (NHIP) to provide health insurance coverage and ensure affordable and accessible healthcare services to all Filipino citizens. Under the law, all members of the SSS are automatically members of the NHIP. The Philippine Health Insurance Corporation (PhilHealth) administers the NHIP, and an employer must deduct and withhold the contributions from the employee's salary, wage, or earnings, make a counterpart contribution for the employee, and remit both amounts to PhilHealth. The NHIP will then subsidize personal health services required by the employee subject to specific terms and conditions under the law. The National Health Insurance Act likewise imposes penal sanctions if an employer does not remit contributions to PhilHealth. For corporate employers, the penalty is imposed on its president and board of directors members.

The Home Development Fund Law (R.A. No. 9679), or the Pag-IBIG Fund Law, created the Home Development Mutual Fund (HDMF), a national savings program and a fund to provide affordable shelter financing to Filipino workers. Coverage under the HDMF is compulsory for all SSS members and their employers. Under the law, an employer must deduct and withhold 2% of the employee's monthly compensation, up to a maximum of #5,000, make a counterpart contribution of 2% of the employee's monthly compensation, and remit the contributions to the HDMF. The Pag-IBIG Fund Law also imposes penal sanctions if the employer does not send the contributions to the HDMF.

The Philippine Labor Code provides that, in the absence of a retirement plan provided for by their employers, privatesector employees who have reached 60 years of age or more but not beyond 65 years of age, the compulsory retirement age for private-sector employees without a retirement plan, and who have rendered at least five years of service in an establishment, may retire and receive a minimum retirement pay equivalent to one-half month's salary for every year of service, with a fraction of at least six months being considered as one whole year. To compute the retirement pay, "one-half month's salary" shall include all of the following: 15 days' salary based on the latest salary rate; in addition, one-twelfth of the 13<sup>th</sup> month pay and the cash equivalent of 5 days of service incentive leave pay. Other benefits may be included in the computation of the retirement pay upon agreement of the employer and the employee or if provided in a collective bargaining agreement (CBA). ABS-CBN has complied with all these labor regulations and laws.

ABS-CBN's management recognizes two labor unions, one for the supervisory employees and another for the rankand-file employees. The Supervisory Union represents approximately 4% of the total regular employees of ABS-CBN, while 10% belong to the Rank & File Union. The current CBA for the supervisory union covers the period August 1, 2020, to July 31, 2023, while the CBA for the rank and file employees covers the period December 1, 2021, to November 30, 2024

For the last three (3) years, there were neither labor strikes nor any disputes with the labor unions. CBA negotiations with the Rank and File and Supervisory unions were concluded without any significant issues and were ratified by the majority of the union members.

## 1.7. Corporate Social Responsibility (CSR)

## ABS-CBN Lingkod Kapamilya Foundation, Inc. (formerly ABS-CBN Foundation, Inc.)

ABS-CBN Lingkod Kapamilya Foundation, Inc. (ALKFI), a non-stock, non-profit organization, was incorporated in 1989 to address the plight of the disadvantaged and to ensure that publicly solicited funds and support are properly allotted and utilized.

2022 was a year to fortify new strategies and work on partnerships as the Foundation worked towards becoming more resilient and responsive in uncertain times.

The prolonged pandemic has understandably weakened the economic position of many partners and donors, including the Foundation's largest donor, ABS-CBN. ABS-CBN's substantial contribution served as a seed fund for each program to implement plans of action quickly. During disasters, ABS-CBN is always first to forward donations and conduct public service activities alongside the Foundation. Likewise, without the support of free television, it was difficult for the Foundation to reach a wider audience and disseminate critical information, especially during calamities.

Through these challenges, the Foundation remained true to its core of being in the service of the Filipino. The Foundation continued to provide timely and relevant aid to Filipinos in need, wherever they may be. The Foundation's five pillar advocacies — child welfare, environmental stewardship, disaster relief and rehabilitation, livelihood support, and education – implemented projects with partners toward shared goals and objectives.

**Bantay Bata 163.** Founded in 1997, Bantay Bata 163 began as a rescue hotline for at-risk children. Through the years, its services have evolved to include helping indigent children through medical assistance and scholarships. Eventually, it opened the Children's Village, a halfway home for abused and at-risk children.

In 2022, Bantay Bata launched innovative projects while staying true to their core advocacy and acknowledging the need to address the needs of Filipino children of the present. In the current digital age, the program saw the need to expand its reach through digital platforms and introduced innovative approaches to the problems of Filipino children today.

Bantay Bata 163's projects included:

• Child Safe Schools

As face-to-face classes resumed in 2022, Bantay Bata launched Child Safe Schools. The project aims to create a child-safe environment for students by enabling school personnel and the school community to craft a needs-based Child Protection Policy and Program that is contextualized to the school and learners' needs. This program also aimed to strengthen the home and school mechanisms that address child protection concerns. Part of the activities in Child Safe Schools was Training and Writeshop on Creating a School-based

Child Protection Policy, Child Protection Talks, Turnover Ceremony of School Advocacy Kits, and the Children's Congress.

Project MIND

Project Mind or Mental Health Intervention for Children in Need/Affected by Disasters provides mental health and psychosocial support (MHPSS) services to children and their caregivers in the immediate aftermath of disasters and calamities. The project started in 2021. It expanded in 2022 to respond to the increase in demand for mental health and psychosocial support for children and their caregivers. The project also sought to create a network of MHPSS volunteers nationwide by providing training to community members who can be mobilized in times of disaster.

• Helpline 163

The relaunching of Hotline 163 to Helpline 163, was a strategic move to stay up-to-date with the current needs of children. Helpline 163 continued as a response mechanism to reports of abuse, the need for parental counseling, and other inquiries related to child welfare and child protection. However, to remain relevant and to have further reach, Helpline 163 has now made its services available through email and social media. Through the support of UNICEF, Bantay Bata offered free 1-hour Psychotherapy/ Talk Therapy through the Bantay Bata Helpline 163 for children and their caregivers in 2022.

Two years into the pandemic, Bantay Bata 163, much like the other ALKFI programs, has adapted their projects to fit the new normal. The Bantay Bata team provided timely and relevant services to meet the needs of the current generation of children. Providing these services makes children's physical and mental well-being valued and protected.

**Bantay Kalikasan.** Launched in 1998, Bantay Kalikasan (BK), the Foundation's environmental advocacy arm, has propelled massive changes toward protecting and sustaining the environment and the country's natural resources. It has initiated watershed rehabilitation and management, recovery and recycling of used lead acid batteries and oil, advocacy building through Information and Education Campaigns (IEC), and community empowerment for two decades.

Bantay Kalikasan projects included the following:

- La Mesa Watershed and Ecopark Management
   With the support of various partners, the Foundation continued the protection and enrichment of the La Mesa Watershed and the operation of La Mesa Ecopark. La Mesa is the only remaining forest of its size in Metro Manila.
- Bantay Baterya and Bantay Langis
   The project involves collecting and properly recycling used lead acid batteries, used oil, and other recyclable wastes of partner companies. The proceeds from the recycling funds BK projects and activities.
- Science, Education, and Advocacy of the Verde Island Passage (SEA VIP) Project. The Verde Island
  Passage is the "center of marine shore fish biodiversity in the world." Apart from regular education
  activities on the conservation and enrichment of the VIP, SEA was also heavily involved in developing
  citizen scientists among the community to help in reef monitoring. SEA's Citizen Science Program aims
  to empower coastal communities with the knowledge and skills to collect critical information on the
  health of marine ecosystems in a cost-effective and timely manner.

In 2022, the BK team planted 107,000 native trees covering 267.5 hectares at the La Mesa Watershed from June to September. This number is the greatest number of trees planted in any year since the start of the project. In addition, La Mesa Foresters maintained 452 hectares of young saplings planted in the previous three (3) years. During the planting season, forty-six (46) tree-planting activities were held at the Watershed, engaging more than 3,000 participants in the Plant-a-Forest initiative. The team also facilitated twenty-six (26) Plant-a-Seed activities with more than 1000 participants. Meanwhile, the EcoPark hosted eight (8) employee engagement activities with 400 participants.

Visitor traffic to the EcoPark rose to 118,152 (39,349 in 2021) and the Watershed to 14,561 (6,447 in 2021). This substantial increase is due to the re-opening of the EcoPark Adventure Zone in July 2022 with our partner, Global Gutz Parks Phils, Inc. The Adventure Zone offers paintball, archery, wall climbing, and rappelling activities. Additionally, outdoor events such as an Ultramarathon and Gravel Bike Race were hosted at the EcoPark. These activities also required rehabilitating facilities, including the Narra Pavilion, Multi-purpose Hall, picnic areas, sidewalks, pedestrian lanes, entrance ticket booth, nipa huts, and electrical grids.

The Alwan Coral Reef Monitoring effort in Lobo, Batangas, was completed in 2022 in partnership with First Gen Corporation, the Municipality of Lobo, the Lobo Bantay Dagat, and community organizations. Two other communities were added to the program, and the success of this initiative resulted in a grant from USAID under the Inspire Program to expand the reef monitoring project to six communities in Batangas, Mindoro, and Romblon. The program started with an Alwan Reef Monitoring Trainers' Training for our Romblon government and academe partners. A second citizen science program for Mangrove and Seagrass ecosystems was launched in Lobo with two partner communities comprising twenty citizen scientists undergoing training on mangrove tagging and assessments to validate the satellite images of the Philippine Mangrove Map. Both Citizen Science Programs will expand to additional sites in 2023.

**Sagip Kapamilya (SK)** assists victims of calamities and natural disasters. It is likewise engaged in the rehabilitation of typhoon-damaged infrastructures and several disaster risk-reduction projects all over the country. SK leads in delivering relief in evacuation centers in partnership with the local government units, social workers, and volunteer groups.

In 2022, Sagip Kapamilya assisted 257,456 families by giving out food packs to mitigate the impact of calamities such as typhoons, earthquakes, and fire incidents. 69,726 individuals were also served hot meals through the soup kitchen. Sagip Kapamilya also distributed house repair kits to 1,270 households. The Pantawid ng Pagibig Program, which was launched to aid Filipinos during the COVID-19 pandemic, assisted a total of 33,854 individuals.

Sagip Kapamilya has also facilitated training with 6,594 beneficiaries for the Sagip Kapamilya Livelihood and Rehabilitation Program. Water facilities were also turned over to communities: two (2) in Dagami, Leyte, two (2) in Patnongon, Antique, and one (1) in Calinog, Iloilo, with a total of 9,392 direct beneficiaries. Pump boats that benefit 30 families were also turned over to Brgy. Bojon A & B, San Juan, Southern Leyte.

Sagip Kapamilya has also turned over a building for ALKFI's Legacy Projects to the Cuartero National High School in Capiz, with 1575 students as direct beneficiaries.

**Programa Genio.** Launched in 2012, Programa Genio (PG) hopes to help every Filipino discover and develop the inherent "genio" or genius in them. Named in honor of ABS-CBN Founder and Chairman Eugenio Lopez Jr., Programa Genio's goal is to help empower the marginalized and disadvantaged through quality educational soft programs to become skilled and productive citizens of the country. Two years after the onset of the COVID-19 pandemic, Programa Genio assisted in the transition to the new normal of hybrid learning. It re-focused its strategies on helping marginalized schools cope with the combination of face-to-face and distance learning by providing students with school equipment and learning kits.

In 2022, Community Learning Hubs were created. These local areas' network-based servers served as repositories of learning materials, videos, and podcasts. They were developed to support learning without internet access. These provided a library of open resources for students. Career Coaching was also launched to help students select relevant and useful tracks, strands, and subjects. Through the funds given by donors, PG procured duplicator machines (risograph machines) which schools and teachers used to produce modules.

**Integrated Area Development**. ALKFI's integrated area development (IAD) approach with grassroots communities is a purposive move towards better sustainability and a more lasting impact. This approach covers building the capacity of the communities towards governance, leadership, stewardship, and community-based enterprise development and management.

In 2022, the Foundation's IAD program journeyed with 38 communities. These are in Marikina, Benguet, Zambales, Batangas, Romblon, Sorsogon, Samar, Leyte, Eastern Samar, Biliran, Iloilo, Sarangani and South Cotabato.

Over twenty-seven (27) empowerment and people development training programs were conducted, with an additional 100 pieces of training facilitated by partners to benefit the communities. These programs directly engaged over 750 individuals, focusing on adding to the knowledge, enriching the skills, and cultivating the disposition, mindset, and culture of leaders and members of people's organizations, associations, and cooperatives as they manage, operate and grow their development programs.

Examples of these programs are:

- Grassroots Leaders of Tomorrow
   Serving as a training ground for community leaders, this involves a training and immersion program that brings together leaders from different communities so they can learn with and from each other. In 2022, twenty-five (25) leaders from Luzon and Visayas went on a learning trip to Leyte.
- Catalyst, Ako ang Simula
   This program features social enterprise ideation and designs boot camps developed for communities. It
   follows the pillars of the design-thinking approach.
- Community-based Social Enterprise Training Anchored on the importance of skills-building for sustainability, this is a learning-while-doing training series that accompanies communities developing, implementing, and growing their social enterprises.

#### On our Sustainability Report, please refer to the following links for the full report:

<u>https://www.abs-cbn.com/sustainability</u> <u>https://www.abs-cbn.com/sustainability/sustainability-report-2022/id-7e35b83c-eded-4812-b396-e4714e037048</u>

## 1.8. Principal Competitive Strengths of the Company

#### **Diversified businesses**

ABS-CBN is considered one of the Philippines' leading media and entertainment companies, with services and offerings across different platforms, demographics, and geographies. The Company delivers diversified revenues, including advertising, subscriptions, box-office sales, syndication, licensing, and distribution.

The Company provides satellite, IPTV, OTT, and cable programs and services internationally to over 3 million viewers in North America, the Middle East, Europe, Japan, Australia, Canada, and other countries in Asia.

The Company's portfolio includes subsidiaries focused on feature film production, music, cable, and satellite channels, television production, content distribution, creative development, various online assets, live events, and artist management.

#### An experienced management team

ABS-'CBN's management comprises highly experienced professionals with significant track records in the media and entertainment sector. Key senior officers have worked within the industry for at least ten years.

## Growth strategy

The Company continues to focus on creating compelling content and stories for domestic and overseas markets and platforms through partnerships and collaborations. With an emphasis on generating maximum value for its content

and products, the Company continues to monitor shifts in technology, audience behavior, and industry demand as it expands its digital and international businesses while continuing to invest in content and story-generation capabilities.

# 1.9. Key Strategies and Objectives

As an organization, ABS-CBN affirms its mission of serving the Filipino and its stakeholders worldwide. The Company is driven to pioneer, innovate and adapt as it provides information, news, and entertainment that connects Filipinos and their community - wherever they may be. ABS-CBN is firmly committed to pursuing excellence. The critical elements of its business strategy are:

**Building on our core strength in content creation.** While the technology, the production process, and the medium used to access content evolve, ABS-'CBN's ability to create quality content that touches, inspires and empowers its viewers must remain constant. The Company will continue building on its core strength in content creation and talent development.

Anytime, anywhere, on any device, in any medium. As ABS-CBN's audience expands worldwide and demands greater control over how and when they will consume content, the Company will provide access to its content across the broadest array of platforms possible. Audiences can access ABS-CBN anytime at any place in any medium.

*Maintain a solid fiscal position and deliver value to our stakeholders.* The Company will optimize synergies across its businesses. In addition, the Company will consciously operate more efficiently and cost-effectively as it delivers more excellent value to its customers, clients, partners, and shareholders.

# 1.10. Transactions with Related Parties

For a detailed discussion of ABS-CBN's related party transactions, refer to Note 23 of the Company's 2022 audited consolidated financial statements.

Except for related party transactions discussed in the accompanying notes to the Company's 2022 audited consolidated financial statements, there have been no material transactions during the past two (2) years, nor is any material transaction presently proposed to which the Company was or is to be a party in which any director, executive officer of the Company, or a security holder of more than 10% of the Company's voting securities, any relative or spouse of any such director or executive officer or owner of more than 10% of the Company's voting securities had or is to have a direct or indirect material interest.

Furthermore, there have been no material transactions during the past two (2) years, nor is any material transaction presently proposed, between the Company and parties that fall outside the definition of "related parties" under PAS 24 *Related Party Disclosure – Key Management Personnel*, but with whom the registrants or its related parties have a relationship (e.g., former senior management of the Company or other parties who have some other former or current relationship with the Company) that enables the parties to negotiate terms of material transactions that may not be availed from other, more clearly independent parties on an arm's length basis.

## 1.11. Risks Relating to the Company

The Company's results may be negatively affected by the continuing effects of COVID-19, global and domestic events, and possible adverse economic conditions in the Philippines and abroad. Its operations depend on its ability to sell airtime for advertising, to sell various goods and services to consumers, and to collect subscription fees from its subscribers. Historically, the advertising industry, relative to other sectors, has been susceptible to the general condition of the economy. Also, the ability of consumers to pay for the Company's services or goods depends on their disposable income at any given time and access to retail outlets. Consequently, the Company's business may be affected by the country's economic condition and the territories where it conducts its business.

ABS-'CBN's Board of Directors and management are mindful of the potential impact of various risks on the Company's ability to operate a viable business. Strategy formulation and decision-making always consider these potential risks, and the Company ensures that it takes all the steps necessary to minimize, if not eliminate, such risks. ABS-CBN provides that it has the proper control systems in place and, to the extent possible, adopts global best practices to identify, assess, analyze, and mitigate market, operating, financial, regulatory, community, reputational, and other risks.

The Risk Management Committee, formed in March 2010, assumes the oversight responsibility for Enterprise Risk Management (ERM), taking over from the Audit Committee.

# 2. Properties

The properties of the Company consist of production, distribution, playout, and office facilities, the majority of which the Company owns. Playout and studio operations are conducted in the 44,000 square meters ABS-CBN Center at Sgt. Esguerra Avenue corner Mother Ignacia St. Quezon City.

The center consists of several buildings, one of which is a fifteen (15)-story building known as the Eugenio Lopez Jr. Communications Center (ELJCC). ELJCC houses the corporate offices of the Company and its subsidiaries. Various television studios, sound recording studios, and other television production facilities are interspersed in the compound. ELJCC has a gross floor area of approximately 108,000 square meters and a total office space of about 58,000 square meters. The ground floor is leased to various businesses, including banks and clinics. The broadcast center also houses the Company's other buildings and properties.

The main building currently houses the Company's TV Production and News and Current Affairs. The Technical Operations Center and several studios and soundstages are also located in the main building, which was completed in 1968.

In 2020, the Company agreed with its existing lenders to create a mortgage and security interest over real properties and equipment in Mega Manila. ABS-CBN also owns real estate properties in various parts of the country.

# 3. Legal Proceedings

For the past (five) 5 years, the Company has not been a party in any legal proceedings which involved a claim for damages in an amount, exclusive of interest and cost, exceeding 10% of the current assets of ABS-CBN.

# PART II - OPERATIONAL AND FINANCIAL INFORMATION

# 1. Market Information for Issuer's Common Equity and Related Stockholder Matters

The Company's common shares have been listed on the PSE since 1992. The Philippine Depositary Receipts (PDRs) were listed in 1999. Common shares may be exchanged for PDRs. The common shares (PSE: ABS) closed at P7.01 while the PDRs (PSE: ABSP) closed at P6.56 on April 25, 2023.

## **High and Low Share Prices**

		ABS		ABSP		
		High	Low	High	Low	
2022	First Quarter Second Quarter Third Quarter Fourth Quarter	8.00 13.32 13.20	7.03 7.84 8.70	8.60 13.46 12.70	7.50 8.50 9.00	
		14.26	11.34	13.48	10.92	

		ABS		ABSP	
2021	First Quarter	15.00	10.80	14.50	10.00
	Second Quarter	13.40	10.70	13.08	10.10
	Third Quarter	14.60	10.82	13.96	10.36
	Fourth Quarter	16.48	12.40	15.50	11.70
2020	First Quarter	24.85	14.8	20.2	13.30
	Second Quarter	18.38	13.9	17.9	13.02
	Third Quarter	16.14	6.66	15.4	6.37
	Fourth Quarter	16.86	6.98	14.58	6.80
2019	First Quarter	25.30	20.00	22.00	18.24
	Second Quarter	20.85	16.80	19.56	16.34
	Third Quarter	22.00	17.06	20.00	16.72
	Fourth Quarter	19.56	14.80	18.78	13.52
2018	First Quarter	29.40	28.70	27.85	27.50
	Second Quarter	25.50	24.90	25.00	24.20
	Third Quarter	21.30	20.90	19.50	19.20
	Fourth Quarter	20.15	19.92	18.80	18.70

# Dividends

The declaration and payment of dividends are subject to certain conditions under the Company's existing long term loan agreements with various banks.

# 2. Stock Dividend (Per Share)

No stock dividend declared since July 2, 1996.

Amount	Share	Declaration Date	Record Date	Payment Date
<del>₽</del> 0.60	Common	March 28, 2001	April 25, 2001	May 25, 2001
<del>₽</del> 0.64	Common	July 21, 2004	July 24, 2004	August 10, 2004
<del>₽</del> 0.45	Common	March28, 2007	April 20, 2007	May 15, 2007
₽0.83	Common	March 26, 2008	April 30, 2008	May 27, 2008
<del>₽</del> 0.90	Common	March 25, 2009	May 5, 2009	May 29, 2009
<b>₽</b> 1.11	Common	March 11, 2010	March 31, 2010	April 29, 2010
₽2.10	Common	March 4, 2011	March 25, 2011	April 19, 2011
<del>P</del> 0.80	Common	March 30, 2012	April 25, 2012	May 22, 2012
<del>₽</del> 0.40	Common	April 23, 2013	May 10, 2013	June 6, 2013
<del>₽</del> 0.004	Preferred	January 30, 2014	February 14, 2014	February 28, 2014
<del>₽</del> 0.60	Common	March 27, 2014	April 16, 2014	May 7, 2014
<del>₽</del> 0.60	Common	March 5, 2015	March 20, 2015	April 30, 2015
<del>₽</del> 0.004	Preferred	April 24, 2015	May 11, 2015	May 18, 2015
<del>₽</del> 0.75	Common	March 18, 2016	April 11, 2016	April 29, 2016
<del>₽</del> 0.004	Preferred	May 05, 2016	May 20, 2016	June 7, 2016
<del>₽</del> 1.04	Common	February 22, 2017	March 8, 2017	March 22, 2017
<del>P</del> 0.004	Preferred	February 22, 2017	March 8, 2017	March 22, 2017
<del>₽</del> 0.92	Common	February 22, 2018	March 8, 2018	March 22, 2018

# Cash Dividend (Per Share)

<del>₽</del> 0.004	Preferred	February 22, 2018	March 8, 2018	March 22, 2018
<del>₽</del> 0.55	Common	February 28, 2019	March 14, 2019	March 26, 2019
<del>₽</del> 0.004	Preferred	February 28, 2019	March 14, 2019	March 26, 2019

There were no cash dividends declared from 2020 up to 2022. The declaration and payment of dividends are subject to certain conditions under the Company's existing long-term loan agreements with various banks.

The number of shareholders of record as of March 31, 2023 is 5,239. Common shares issued as of March 31, 2023 is 899,848,111. Preferred Shares outstanding as of March 31, 2023 were 1,000,000,000.

As of March 31, 2023, the foreign equity ownership of ABS-CBN is at 0%.

#### **Top 20 Common Shares Stockholders**

As of March 31, 2023, the Top 20 stockholders of ABS-CBN own an aggregate of 874,868,836 or 96.89% of issued and outstanding common shares.

RA NK	NAME	CITIZE N-SHIP	RECORD/ BENEFICIAL	ISSUED SHARES	%
1	LOPEZ, INC.	PH	Record	502,256,308	56%
2	PCD NOMINEE CORPORATION	PH	Record	377,149,667	42%
3	ABS-CBN FAO VARIOUS PARTICIPANTS OF SPP1 AND SPP2	PH	Record	2,573,951	0%
4	CHAN, JOSE MARI LIM	PH	Record	1,257,130	0%
5	CHING TIONG KENG	PH	Record	1,111,500	0%
6	ABS-CBN FOUNDATION, INC.	PH	Record	780,995	0%
7	TOWER SECURITIES, INC. A/C IGODED11	PH	Record	600,000	0%
8	CREME INVESTMENT CORPORATION	PH	Record	417,486	0%
9	FG HOLDINGS	PH	Record	386,270	0%
10	CHENG, CHARLOTTE C.	PH	Record	340,000	0%
11	CHING, CYNTHIA D.	PH	Record	337,500	0%
12	LA SUERTE CIGAR & CIGARETTE FACTORY	PH	Record	205,000	0%
13	ALBERTO G. MENDOZA &/OR JEANIE MENDOZA	PH	Record	168,250	0%
14	CHUA, MIMI	PH	Record	162,390	0%
15	MANUEL M. LOPEZ	PH	Record	146,186	0%
16	MAJOGRAJO DEV. CORPORATION	PH	Record	140,700	0%
17	ANTONINO T. AQUINO &/OR EVELINA S. AQUINO	PH	Record	129,470	0%
18	CHUNGUNCO JR., LEONCIO N.	PH	Record	126,000	0%
19	DE CASTRO, NOLI	PH	Record	125,880	0%
20	MA. JOSEFINA G. BELMONTE &/OR FELICIANO R. BELMONTE JR.	PH	Record	120,000	0%
	Subtotal of Top 20 Stockholders			888,534,683	99%
	OTHERS			11,313,428	1%
	TOTAL NO. OF ISSUED & OUTSTANDING SHARES			899,848,111	100%

# **Top 20 Preferred Shares Stockholders**

Rank	Name	Citizenship	Record / Beneficial	No. of Shares	%
1	Lopez, Inc.	Filipino	Record	987,130,246	98.71%
2	Tower Securities Incorporated	Filipino	Record	4,431,583	0.44%
3	Citibank NA FAO Maybank ATR	Filipino	Record	2,244,787	0.22%
	King Eng Capital Partners Inc.				
	Trust Dept				
4	Manuel M. Lopez and/or Ma. Teresa	Filipino	Record	1,643,032	0.16%
	Lopez				
5	Abacus Securities Corporation	Filipino	Record	727,085	0.07%
6	Abacus Securities Corporation	Filipino	Record	699,091	0.07%
7	Value Quest Securities Corporation	Filipino	Record	662,020	0.07%
8	Globalinks Securities & Stocks, Inc.	Filipino	Record	297,081	0.03%
9	Manuel M. Lopez	Filipino	Record	187,518	0.02%
10	Maybank ATR Kim Eng Securities	Filipino	Record	182,083	0.02%
11	Belson Securities , Inc.	Filipino	Record	128,905	0.01%
12	Asiasec Equities, Inc.	Filipino	Record	120,000	0.01%
13	PCCI Securities Brokers Corporation	Filipino	Record	112,022	0.01%
14	Ricky See Eng Huy	Filipino	Record	103,901	0.01%
15	Noli de Castro	Filipino	Record	93,372	0.01%
16	Meridian Securities, Inc.	Filipino	Record	93,133	0.01%
17	Edmond T. Aguilar	Filipino	Record	71,961	0.01%
18	Leonardo P. Katigbak	Filipino	Record	66,702	0.01%
19	Kris Aquino	Filipino	Record	64,136	0.01%
20	Imperial, De Guzman, Abalos & Co., Inc.	Filipino	Record	56,641	0.01%
	Subtotal of Top 20 Stockholders			999,115,299	99.91%
	Others			884,701	0.09%
	Total No. of Shares			1,000,000,00	100.00%
				0	

As of March 31, 2023, the Top 20 stockholders of ABS-CBN's preferred stock are as follows:

# Recent Sales of Unregistered or Exempt Securities, Including Recent Issuance of Securities Constituting an Exempt Transaction

On February 28, 2013, the Company issued One Billion Preferred Shares at an issue price of P0.20 per share through a rights offering solely to its stockholders. No underwriters were involved in the offer, and no commission or remuneration was paid in connection with the offer. The offer and issuance of the Preferred Shares is an exempt transaction under Section 10.1 (e) of the Securities Regulation Code since the securities were offered and sold to the Company's stockholders exclusively, and no commission or remuneration was paid in connection with the offer and sale of the securities.

On June 5, 2013, the Company issued 57,836,900 Common Shares to ABS-CBN Holdings Corporation at an issue price of #43.125 per share. The offer and issuance of the said Common Shares is an exempt transaction under Section 10.1 (k) of the Securities Regulation Code since the securities were sold to fewer than twenty (20) persons in the Philippines during any twelve months. On June 25, 2013, Lopez, Inc. subscribed to 34,702,140 Common Shares at a subscription price of #43.225 per share. The offer and issuance of the said Common Shares is an exempt transaction under Section 10.1 (k) of the Securities Regulation Code since the securities were sold to fewer than twenty (20) persons in the Philippines during any twelve months. The SEC has approved the Registration Statement for issuing the additional Common Shares.

On February 22, 2017, the Board of Directors approved an Employee Stock Purchase Plan and an Executive Stock Purchase Plan. The ABS-CBN Employee Stock Purchase Plan was offered to rank-and-file employees, technical specialists, and Internal Job Market members with at least one (1) year tenure in January 2018. The maximum number of ABS-CBN common shares a participant under this plan may subscribe to is 2,000 shares. The subscription price was PHP29.50, a 15% discount on the closing price as of the offer date. The subscription price will be paid in five (5) years. The Executive Stock Purchase Plan was offered to managers, artists, and members of the Board of Directors with at least one (1) year tenure. Managers and artists can subscribe to a maximum of shares equivalent to 2.5 months of their monthly salary or income. Members of the Board of Directors can subscribe to up to 100,000 shares. The subscription price for the first 2,000 shares was PHP29.50, a 15% discount on the closing price as of the offer date. There was no discount on the subscription price for the shares subscribed in excess of 2,000 shares. The subscription price will be paid in 5 years. The stockholders unanimously approved the Employee Stock Purchase Plan and Executive Stock Purchase Plan on April 6, 2017, and the Securities and Exchange Commission (SEC) resolved that the issuance of said shares is exempt from the registration requirement, under Section 10.2 of the Securities and Regulation Code, on September 28, 2017. From January 22, 2018, to February 9, 2018, the Parent Company offered shares to gualified employees and executives under the ESPP and the Executive Stock Purchase Plan. As of February 22, 2018, the Company accepted a total subscription of 11,391,500 common shares from participants. As of March 31, 2023, the total subscriptions remaining of the ESPP and ASSP were 41,440 due to withdrawals of various participants.

On December 18, 2020, the Board of Directors approved the ABS-CBN Stock Purchase Plans and Stock Grant Plans. The ABS-CBN Stock Purchase Plan 1 (SPP1) was given to employees who agreed to a pay reduction from September 2020 until February 2021. The ABS-CBN Stock Purchase Plan 2 (SPP2) was given to employees who agreed to a pay reduction from March to December 2021. The subscription price is based on the 45-day preceding volume weighted average price as of May 31, 2021. The ABS-CBN Stock Grant Plans were given to employees who were promoted anytime between September 2020 to December 2021 and who did not receive any salary adjustment for the period. The stockholders unanimously approved the Employee Stock Purchase Plan and Executive Stock Purchase Plan on February 2, 2021, and the Securities and Exchange Commission (SEC) resolved that the issuance of said shares is exempt from the registration requirement, under Section 10.2 of the Securities and Regulation Code, on December 9, 2021. The Philippine Stock Exchange approved listing 19,150,319 shares for the SPP1 & SPP2 on August 25, 2022, and 8,534,000 shares for Stock Grant on October 6, 2022.

## Information on Independent Accountant and other Related Matters

The Company's principal accountants and external auditors are the accounting firm of SyCip, Gorres, Velayo & Company (SGV & Co.). The accounting firm of SGV & Co. has been the Company's Independent Public Accountant for the last five (5) years. There was no event in the past five (5) years where SGV & Co. and the Company had any disagreement concerning any matter relating to accounting principles or practices, financial statement disclosure, or auditing scope or procedure.

The Company has engaged SGV & Co., with Djole S. Garcia as the engagement partner, to audit the Company's books in 2022. The Company has complied with the revised SRC Rule 68, paragraph 3(b) (iv) regarding the external auditor's rotation requirements.

TAXABLE YEAR	SGV Signing Partner
2022	Ms. Djole S. Garcia
2021	Ms. Djole S. Garcia
2020	Ms. Djole S. Garcia
2019	Ms. Catherine E. Lopez
2018	Ms. Catherine E. Lopez

SGV & Co. was re-elected at the Annual Stockholders' Meeting last July 28, 2022.

Representatives of SGV & Co. for the current year and for the most recently completed fiscal year are expected to be present at the Annual Stockholders' Meeting. They will have the opportunity to make a statement if they desire to do so and are expected to be available to respond to appropriate questions.

The aggregate fees billed to ABS-CBN and its subsidiaries for each of the last two (2) fiscal years for professional services rendered by the external auditor are P10.3 million in 2022 and P12.2 million in 2021. The non-audit fees in 2022 amounted to P31.4 million, including tax compliance services and various advisory services.

The Audit Committee's Approval Policies and Procedures for the above services from SGV & Co., the external auditors, are discussed in Section IV of the Company's Manual of Corporate Governance filed with the Commission on May 26, 2017. Any Non-Assurance Service by any of the external auditors of ABS-CBN Corporation and its subsidiaries has to be approved by the Audit Committee before it is entered into or the provision of services begins. If Non-Assurance Service fees exceed the audit fees, they must be presented to the Audit Committee for approval.

#### 4. Management's Discussion and Analysis of Financial Condition and Results of Operations

The Management's Discussion and Analysis of Financial Condition and the Results of Operation for the past three fiscal years are attached hereto as **Annex B**.

Ratios	2022	2021	Formula
Current Ratio	0.82	0.94	Current Assets/Current Liabilities
Net Debt-to-Equity Ratio	1.38	1.46	Interest-bearing loans and
			borrowings less Cash and Cash
			equivalent/ Total Stockholders'
			Equity
Asset-to-equity ratio	4.37	4.42	Total Assets/ Total Stockholders'
			Equity
Interest rate coverage	(1.06)	(3.49)	EBIT/ Interest Expense
ratio			
Return on Equity	(23.08%)	(46.9%)	Net Income/ Total Stockholders'
			Equity
Return on Assets	(5.28%)	(10.6%)	Net Income/Total Asset
Profitability Ratios:			
Gross Profit Margin	18.6%	15.4%	Gross Profit/ Net Revenue
Net Income Margin	(13.7%)	(31.8%)	Net Profit/ Net Revenue

#### **Key Performance Indicators**

#### 5. Financial Statements

The Company's Statement of Management's Responsibility and Audited Financial Statements as of December 31, 2022 is in **Annex C**. Financial Statements are prepared in accordance with SRC Rule 68, as amended and Rule 68.1.

The Schedule for Determination of Retained Earnings available for Dividend Declaration prepared in accordance with SEC Memorandum Circular No. 11 is also included in **Annex C**.

# 6. Changes in and Disagreements with Accountants on Accounting and Financial Disclosure

There are no changes in and disagreements with accountants on accounting and financial disclosure during the two (2) most recent fiscal years or subsequent interim period.

# PART III - COMPENSATION INFORMATION

# 7. Executive Compensation

Information as to the aggregate compensation paid or accrued during the last two (2) fiscal years and to be paid in the ensuing fiscal year to the Company's chief executive and four (4) other most highly compensated executive officers as follows:

	2021	2022	2023E
Salaries (Guaranteed)	147,471,967 <sup>1</sup>	187,638,870 <sup>2</sup>	182,741,467 <sup>3</sup>
Bonuses	-	-	
Others: Employee Stock Plan (compensation for voluntary pay cuts from September 2020 to December 2021)		74,812,003	
	147,471,967	262,450,873	182,741,467
	Katigbak, Carlo L Lopez,Martin Miranda,Raymund Ventosa, Antonio Vidanes, Ma. Socorro	Katigbak, Carlo L Cerrado, Aldrin Lopez, Martin Miranda, Raymund Vidanes, Ma. Socorro	

	2021	2022	2023E
Salaries (Guaranteed)	1,172,747,186 <sup>1</sup>	1,222,382,474 <sup>2</sup>	1,089,208,229 <sup>3</sup>
Bonuses	-	-	-
Others:(Employee Stock Plan - compensation for voluntary paycuts from Sep 2020 to Dec 2021, Commissions, other cash ben)	23,005,677	206,685,358	
	1,195,752,863	1,429,067,832	1,089,208,229

<sup>1</sup>**2021** - Salaries (Guaranteed) reflect voluntary pay cuts

<sup>2</sup>**2022E** - Salaries (Guaranteed), pay cuts were no longer implemented; The figures for 2022 include the Employee Stock Plan that allowed employees to own shares of the company as compensation for voluntary pay cuts from Sep 2020 to Dec 2021

<sup>3</sup>2023E – Salaries (Guaranteed), reflect salaries, 13<sup>th</sup> and 14<sup>th</sup> months pay and taxable allowance

## **Compensation of Directors**

Each Board Director receives a set *per diem* amount of <del>P</del>40,000 per board meeting, and <del>P</del>20,000 per committee meeting attended. In terms of profit sharing and bonuses, the total yearly compensation of directors shall not exceed 10% of the net income before the Company's income tax during the preceding year. For 2022, the Board of Directors' fees and other compensation are included in the Summary Compensation table of Part IV, Item 2.

# 8. Security Ownership of Certain Beneficial Owners and Management

## Security Ownership of Certain Records and Beneficial Owners as of March 31, 2023

Title Of class	Name and Address of Record Owner	Name of Beneficial Owner and Relationship with Record Owner	Citizenship	No. of Shares Held	% of Class	% of Outstanding
Common	Lopez, Inc. 5/F Benpres Bldg, Exchange Road cor Meralco Ave., Pasig City	Lopez, Inc.	Filipino	502,256,308	55.82%	26.44%
Common	PCD Nominee Corporation* G/F Makati Stock Exchange Bldg., Ayala Ave., Makati City	ABS-CBN Holdings Corporation	Filipino	262,319,130	29.15%	13.81%
Preferred	Lopez, Inc. 5/F Benpres Bldg, Exchange Road cor Meralco Ave., Pasig City	Lopez, Inc.	Filipino	987,130,246	98.71%	51.96%

\*PCD Nominee Corporation is not a related to the Company

The preferred shares are voting, and every holder of preferred shares shall be entitled to one vote for each share of preferred stock held as of the established record date.

Lopez, Inc. is the holding company of the Lopez family. It is owned by the respective holding companies of the families of the late Eugenio Lopez, Jr., Oscar M. Lopez, the late Presentacion L. Psinakis, and the late Manuel M. Lopez. It has issued Philippine deposit receipts covering the shares in the Company registered and beneficially owned by it in favor of Lopez Holdings Corporation (formerly: Benpres Holdings Corporation).

In connection with the 2022 Annual Stockholders' Meeting, Martin L. Lopez was named and appointed to exercise the voting power of Lopez Inc.'s shares in ABS-CBN Corporation.

The 262,519,130 common shares under PCD Nominees Corporation are held for ABS-CBN Holdings Corporation (ABS-CBN Holdings) and represent the underlying shares covered by Philippine Deposit Receipts (PDRs) issued by ABS-CBN Holdings. ABS-CBN Holdings is owned 59.75% by Lopez, Inc. and 40.25% by Oscar M. Lopez, Manuel M. Lopez, Salvador G. Tirona, Emmanuel S. De Dios, Benjamin R. Lopez, Jose C. Vitug, and Eugenio Lopez III. The shares in the Company registered and beneficially owned by it are covered by Philippine Depositary Receipts (PDRs), giving the holder thereof the right to delivery or sale of the underlying share. The PDRs are listed with the PSE.

In connection with the 2022 Annual Stockholders' Meeting, Martin L. Lopez was named and appointed to exercise the voting power of ABS-CBN Holdings' shares in ABS-CBN Corporation.

Other than the stockholders identified above, as of December 31, 2022, there are no other stockholders other than participants under the PCD account who own more than 5% of the voting securities.

There are no foreign shareholders.

# **Changes in Control**

There have not been any arrangements that have resulted in a change in control of the Company during the period covered by this report. The Company is not aware of the existence of any voting trust arrangement among the shareholders.

# 9. Certain Relationships and Related Transactions

For a detailed discussion of ABS-CBN's related party transactions, see Note 23 of the Company's audited consolidated financial statements, which also refers to Transactions with Related Parties of the said report.

For a detailed discussion of ABS-CBN's related party transactions, see the accompanying notes to the Company's audited consolidated financial statements.

Except for transactions discussed in the accompanying notes to the Company's audited consolidated financial statements, there had been no material transactions during the past two (2) years, nor is any material transaction presently proposed to which the Company was or is to be a party in which any director, executive officer of the Company, or a security holder of more than 10% of the Company's voting securities, any relative or spouse of any such director or executive officer or owner of more than 10% of the Company's voting securities had or is to have a direct or indirect material interest.

Furthermore, there have been no material transactions during the past two (2) years, nor is any material transaction presently proposed, between the Company and parties that fall outside the definition of "related parties" under Philippine Accounting Standards (PAS) No. 24, but with whom the registrants or its related parties have a relationship (e.g., former senior management of the Company or other parties who have some other former or current relationship with the Company) that enables the parties to negotiate terms of material transactions that may not be availed from other, more clearly independent parties on an arm's length basis.

## 10. Parent Company

Lopez, Inc. is the registered owner of 78.29% of the Company's voting stock as of December 31, 2022. Lopez, Inc. is the holding company of the Lopez family. It is owned by the respective holding companies of the families of the late Eugenio Lopez Jr., Oscar M. Lopez, the late Presentacion L. Psinakis, and the late Manuel M. Lopez. It has issued convertible notes covering the shares in the Company registered and beneficially owned by it in favor of Lopez Holdings Corporation.

## 11. Resignation of Directors Because of Disagreement with Policies

No director has resigned or declined to stand for re-election to the Board of Directors since the date of the last annual meeting of stockholders of the Company because of a disagreement with the Company on matters relating to the Company's operations, policies, and practices.

## **PART IV - Corporate Governance**

ABS-CBN recognizes the importance of corporate governance in enhancing the stakeholders' interests in the Company. Its Board of Directors commits itself to the principles of good corporate governance.

The Company's corporate governance principles are contained in its Articles of Incorporation, By-Laws, Manual of Corporate Governance, and Annual Corporate Governance Report.

As an organization, ABS-CBN reaffirms its mission of serving the Filipino people and espouses that there is no dichotomy between doing good business and practicing the correct values.

Through values cascading throughout the organization, the Company has identified the core values necessary to guide its leaders and employees in formulating and making business decisions, which in the end, must always remain consistent with this mission and goal of service.

In May 2017, the Company revised its Corporate Governance Manual to comply with SEC Memorandum Circular No. 19, Series of 2016, the Code of Corporate Governance for Publicly-Listed Companies. This Manual was revised in September 2018 to comply with Integrated Annual Corporate Governance recommendations.

Pursuant to SEC Memorandum Circular No. 10, Series of 2019, the Company adopted its Related Party Transactions Policy through its Board of Directors in October 2019.

From 2018 to 2021, the Institute of Corporate Directors (ICD) recognized ABS-CBN among the top Philippine Publicly-Listed Companies in terms of corporate governance efforts in the ASEAN Corporate Governance Scorecard (ACGS) Golden Arrow Awards. The award is an assessment tool to measure if a company is managed well and complies with government regulations in 6 participating Association of Southeast Asian Nations (ASEAN) countries: the Philippines, Indonesia, Malaysia, Singapore, Thailand, and Vietnam.

## THE BOARD OF DIRECTORS

The ABS-CBN Board of Directors (the "Board") represents the stakeholders' interest in pursuing a successful business, including optimizing financial returns. The Board's mission is to determine that the Company is managed in such a way as to ensure this result while adhering to the laws and rules of the jurisdictions in which it operates, observing the highest standards of corporate governance, and observing high ethical norms. The Board establishes the company's overall goals, strategies, and policies. It strives to regularly monitor the effectiveness of management's decisions and the execution of strategy. In addition to fulfilling its obligations for increased stockholder value, the Board has a responsibility to the Company's customers, employees, suppliers, and the community.

Per the Company's Articles of Incorporation, By-Laws, and Corporate Governance Manual, the Board comprises eleven (11) members elected by the shareholders during the Annual Stockholders' Meeting. The Company has eleven (11) directors, of which three (3) are independent.

All nominations for the election of Directors by the stockholders must be submitted in writing to the Board of Directors at least thirty (30) business days before the scheduled date of the annual stockholders' meeting. The Nomination and Election Committee reviews and evaluates the qualifications of all persons nominated to the Board and other appointments that require Board approval and assesses the effectiveness of the Board's processes and procedures in the election or replacement of directors.

There is a mix of executive, non-executive, and independent directors on the Board. Senior management executives other than the Chief Executive Officer attend Board meetings regularly, even if they are not members of the Board. On matters of corporate governance, while the Board assumes that decisions will be made by the impartial (the previous word used is "independent") directors, inputs to any policy formulation and discussions from directors who are employees of the Company are welcome and expected, unless the issue involves an actual conflict of interest with such directors.

For the year 2022, these directors are Martin L. Lopez, Chairman, Augusto Almeda-Lopez, Carlo L. Katigbak, Oscar M. Lopez, Federico R. Lopez, Federico M. Garcia, Salvador G. Tirona, Honorio G. Poblador IV, Mario L. Bautista, Randolf S. David, and Emmanuel S. De Dios.

On November 25, 2021, the Board adopted the Board's Code of Conduct and Ethics to set forth the professional and personal ethical standards to be observed by the members of the Board, the Directors in the interests of the Company, and its stakeholders.

#### **Independent Directors**

Three (3) independent directors – Mr. Poblador, Mr. David, and Mr. de Dios — were reelected in 2022. These directors are independent of management and are free of any relationship that may interfere with their judgment. In addition, Mr. Poblador, Mr. David, and Mr. de Dios do not possess any disqualifications enumerated under SEC Memorandum Circular No. 19, Series of 2016. The Board designated Mr. Emmanuel S. De Dios as the Lead Independent Director in 2022.

#### **Criteria for Independence for Independent Directors**

The Board assesses the independence of each director and individual nominated for election to the Board as an independent director. As part of this analysis, the Board must review and conclude whether each nominee for independent director satisfies the requirements of the rules of the SEC, the By-laws, and the Manual of Corporate Governance.

Under the Manual of Corporate Governance, independent directors (i) are not, or have not been officers or employees or substantial stockholders of the Company or its related companies, or any of its substantial shareholders (other than as independent directors of any of the foregoing); (ii) are not relatives of any director, officer or substantial shareholder of the Company, or any of its related companies, or any of its substantial shareholders; (iii) are not acting as nominees or representatives of a substantial shareholder of the Company, or any of its related companies, or any of its related companies or any of its related companies or any of its substantial shareholders; (iv) have not been employed in any executive capacity by the Company, or any of its related companies or by any of its substantial shareholders within the last two years; (v) are not retained as professional advisers by the Company, any of its related companies, either personally or through their firms; (vi) have not engaged and do not engage in any transaction with the Company, or with any of its related companies, or with any of its substantial shareholders, whether by themselves or with other persons, or through a firm of which they are partners, or companies of which they are directors or substantial shareholders, other than transactions which are conducted at arms-length and are immaterial; (vii) do not own more than 2% of the shares of the Company and/or its related companies, or any of its substantial shareholders; and (ix) are not employed as executive officers of another company or any of its related companies or substantial shareholders; and (ix) are not employed as executive officers of another company where any of the Company's executives serve as directors.

The Company also adopted a policy that independent directors may serve for a maximum cumulative term of 9 years, after which the independent director will be perpetually barred from re-election as such but may qualify for election as a non-independent director. If the Board wants to retain an Independent Director who has served nine years, the Board will provide a meritorious justification and seek approval from the shareholders during the Annual Stockholders Meeting. As of December 31, 2022, the Company's independent directors have served in such capacity for less than nine (9) years.

## **Selection of Directors**

The Board is responsible for screening its members and recommending them for election by the stockholders. The Chairman and Chief Executive Officer have direct input into the screening process. The full Board determines the final approval of nominees to the director position. In case of vacancies in the Board between annual stockholder meetings, the Board may elect directors to serve until the next annual meeting.

## **Board of Advisors**

The Board of Advisors was created to provide guidance to the Board of Directors. The Board of Advisors sits in all the Board Meetings. Its members are also members of the Board Committees. In 2022, Maria Rosario Santos-Concio,

Cynthia del Castillo, Rafael L. Lopez, Antonio Jose U. Periquet, and Cesar V. Purisima were the members of the Board of Advisors.

#### Separate Roles of the Chairman and President & Chief Executive Officer (CEO)

The respective roles of the Company's Chairman, Mr. Martin L. Lopez, and President & CEO, Mr. Carlo L. Katigbak, are clearly defined to achieve an appropriate balance of power, increase accountability, and improve the Board's capacity for decision-making independent of the management.

Mr. Martin L. Lopez is responsible for the management, development, and effective performance of the Board and maintains proper governance of the Company. As Chairman of the Board, Mr. Lopez plans and organizes all the activities of the Board, including the preparation for and the conduct of Board meetings. He ensures the quality, quantity, and timeliness of the information that goes to the Board. He also oversees the formation of the Board committees and the integration of their activity with that of the Board.

The President & CEO has general charge and supervision of the business and affairs of the Company, subject to the Board. As the President & CEO, Mr. Katigbak leads Management in developing and implementing business strategies, plans, and budgets subject to Board approval. He then provides the Board and stockholders with a report on the Company's financial performance and its results of operations regularly.

## **The Corporate Secretary**

Mr. Enrique I. Quiason is the Company's Corporate Secretary. Under the Company's Corporate Governance Manual, the Corporate Secretary must be a Filipino Citizen. The Corporate Secretary issues notices for all board and shareholders meetings. It is required that the Corporate Secretary attends and records the minutes of all board meetings. He is also responsible for assisting the Board in preparing the meeting agenda and the Management in preparing and gathering materials/documents to be presented to the Board or shareholders. In addition, as the Corporate Secretary, Mr. Quiason takes charge of the corporate seal and records and signs, together with the President & CEO, all stock certificates and such other instruments as may require such a signature.

#### **Board Performance**

The Board has regular monthly meetings, as much as possible, to review the performance of the Company and its subsidiaries, approve any pertinent plans, budgets, and financial statements, set management guidelines, and discuss matters requiring Board attention and approval. Any member of the Board may ask management to give special reports on and analyses of specific issues.

From January 1, 2022, to December 31, 2022, the Board had eleven (11) meetings.

#### Board Attendance at Meetings in 2022

Directors' Name	Total No. of Board Meetings	No. of Board Meetings Attended	Percentage of Attendance (%)	Attended Annual Stockholders' Meeting? (Y/N)
Martin L. Lopez	11	11	100%	Y
Augusto Almeda Lopez	11	11	100%	Y
Mario L Bautista	11	11	100%	Y
Randolf S. David	11	11	100%	Y
Emmanuel S. De Dios	11	8	73%	Y
Federico M. Garcia	11	10	91%	Y
Carlo L. Katigbak	11	11	100%	Y
Federico R. Lopez	11	11	100%	Y

Oscar M. Lopez	11	0	0%	Ν
Honorio G. Poblador <sup>2</sup>	11	11	100%	Y
Salvador G. Tirona	11	11	100%	Y

Continuing Education Programs and Training for Directors

The Board has attended the following pieces of training and seminars during the year 2022:

Director's Name	Training / Continuing Education FY2021
Martin L. Lopez	Lopez Group Advanced Corporate Governance Training Program (October 2022)
Mario L. Bautista	Lopez Group Advanced Corporate Governance Training Program (October 2022)
Emmanuel S. De Dios	Lopez Group Advanced Corporate Governance Training Program (October 2022)
Carlo L. Katigbak	Lopez Group Advanced Corporate Governance Training Program (October 2022)
Honorio G. Poblador IV	Lopez Group Advanced Corporate Governance Training Program (October 2022)
Federico R. Lopez	Lopez Group Advanced Corporate Governance Training Program (October 2022)
Salvador Tirona	Lopez Group Advanced Corporate Governance Training Program (October 2022)

On December 6, 2016, the SEC granted Mr. Oscar M. Lopez a permanent exemption from the Corporate Governance training requirement under SEC Memorandum Circular No. 20, series of 2013.

#### **Board Committees**

The Board has established the following six (6) board committees to address any issues requiring the directors' attention:

#### 1. The Programming Committee

Composition	Chairman, two (2) members, one (1) advisor	
Members	Federico M. Garcia – Chairman, Augusto Almeda Lopez, and Randolf	
	David	
Advisor	Ma. Rosario Santos-Concio	
Responsibilities	The Programming Committee deliberates on the programming	
	issues and strategies of the company and is primarily a business	
	strategy committee.	

# 2. The Compensation Committee

Composition	Chairman, two (2) members, and one (1) advisor	
Members	Federico R. Lopez – Chairman, Mario L. Bautista and Federico M.	
	Garcia	
Advisor	Antonio U. Periquet	
Responsibilities	The Compensation Committee reviews any recommendations on	
	bonus and incentive schemes and other compensation benefits.	

#### 3. The Audit Committee

Composition	Chairman, two (2) members, and one (1) advisor	
Members	Emmanuel S. De Dios – Chairman, Honorio Poblador IV, and	
	Salvador G. Tirona	
Advisor	Cesar V. Purisima	
Responsibilities	The Audit Committee reviews the financial reports and risks,	
	examines internal control systems, and oversees the audit process.	

The Audit and Compliance Committee also selects and appoints the
Company's External Auditor.

# 4. The Risk Management Committee

Composition	Chairman, three (3) members, and one (1) advisor
Members	Honorio Poblador IV – Chairman, Randolf S. David, Emmanuel S. De
	Dios, Augusto Almeda-Lopezand Mario L. Bautista
Advisor	Cesar V. Purisima
Responsibilities	The Risk Management Committee oversees the formulation and establishment of an enterprise-wide risk management system, including the review, analysis, and recommendation of policies, frameworks, strategies, and systems to be used by the Company to manage risks, threats, and liabilities. The Risk Management Committee also reviews material related-party transactions. The said Committee also oversees the Company's Sustainability initiatives and practices.

# 5. The Nominations and Elections Committee

Composition	Chairman, two (2) members, and one (1) advisor
Members	Randolf S. David – Chairman, Federico R Lopez and Emmanuel S. De
	Dios
Advisor	Rafael L. Lopez
Responsibilities	The Nomination and Election Committee reviews and evaluates the qualifications of all persons nominated to the Board and other appointments that require Board approval and assesses the effectiveness of the Board's processes and procedures in the election or replacement of directors.

## 6. The Corporate Governance Committee

Composition	Chairman, two (3) members and one (1) advisor	
Members	Randolf S. David – Chairman, Honorio Poblador IV, Emmanuel S. De	
	Dios and Salvador G. Tirona	
Advisor	Atty. Cynthia del Castillo	
Responsibilities	The Corporate Governance Committee ensures compliance with and proper observance of corporate governance principles and practices.	

The Board should ensure that, through a managed and effective system, board appointments are made that provide a mix of proficient directors, each of whom can add value and bring prudent judgment to bear on the decision-making process.

Under the Company's Manual of Corporate Governance, the Nomination and Election Committee shall consider the following qualifications and disqualification of a nominee to the Board in its recommendation of such nominee for election or re-election.

## Qualifications of Director

A director shall have the following qualifications at the time he is duly elected and qualified and throughout his term of office:

- Holder of at least one (1) share of stock of the Company;
- Personal integrity, capacity to read and understand financial statements, absence of conflicts of interest with the Company (subject to the discretion of the Board), time availability, and motivation.

Qualifications of an Independent Director

- An independent director shall mean a person other than an officer or employee of the Company, its parent or subsidiaries, or any other individual having a relationship with the Company that would interfere with the exercise of independent judgment in carrying out the responsibilities of a Director.
- If the independent director becomes an officer or employee of the same corporation, he shall be automatically disqualified from being an independent director.

# Disqualification and Grounds for Dismissal of Directors

Any of the following shall be a ground for the temporary disqualification or dismissal for cause of a Director:

- Refusal to fully disclose the extent of his business interest as required under the Securities Regulation Code and its Implementing Rules and Regulations. This disqualification shall be in effect as long as his refusal persists;
- Absence or non-participation for unjustifiable reason/s for more than 50% of all meetings, both regular and special, of the Board during his incumbency, or any twelve (12)-month period during said incumbency. This disqualification applies for purposes of the succeeding election;
- Dismissal or termination from directorship in another listed corporation for cause. This disqualification shall be in effect until the director has been cleared of any involvement in the alleged irregularity;
- Conviction that has not yet become final referred to in the grounds for the disqualification of Directors.

# **Directorship in Other Listed Companies**

The following members of the Board are also directors of the publicly listed companies identified below.

Director's Name	Name of Listed Company	Directorship for FY2022
Martin L. Lopez	Lopez Holdings Corporation	Vice Chairman
Oscar M. Lopez	First Gen Corporation	Chairman Emeritus
	First Philippine Holdings Corporation	Chairman Emeritus, Executive Director
	Rockwell Land Corporation	Chairman Emeritus
Federico R. Lopez	First Gen Corporation	Chairman, Executive Director
	Lopez Holdings Corporation	Chairman, Executive Director
	First Philippine Holdings Corporation	Chairman, Executive Director
	Rockwell Land Corporation	Vice Chairman
Salvador G. Tirona	Lopez Holdings Corporation	Executive Director
	ABS-CBN Holdings Corporation	Executive Director
Carlo L. Katigbak	SSI Group Inc.	Independent Director
Emmanuel S. De Dios	ABS-CBN Holdings Corporation	Independent Director
	Bank of the Philippine Islands	Independent Director

# COMPANY POLICIES

## Code of Conduct and Conflict of Interest Policy

The Company's Code of Conduct (CoC) defines acceptable or unacceptable behaviors within the organization. It details the offenses versus the Company's or the person's property, the schedule of penalties for each violation according to its gravity, and the grievance process. It defines the roles of the different people involved in disciplinary action. The CoC covers all directors, employees, consultants, product and service providers, and anyone who acts in the name of ABS-CBN.

The CoC includes the Company's Conflict of Interest Policy. Directors are disallowed from engaging in any business that competes with or is antagonistic to that of the Company or its subsidiaries and affiliates. On the other hand,

employees are expected not to have any direct or indirect financial or pecuniary interest in any business, contract, or transaction in connection with which they intervene or take part in their official capacity. In addition, employees are expected not to render services to another employer without the knowledge of higher management. They are also expected to disclose other businesses or jobs that may conflict with any existing or future undertaking of the Company.

Assisting in disseminating and implementing this Code of Conduct is the Ethics Committee, which focuses on conflictof-interest situations. The Committee helps make decisions and clarify stands in cases of personal or professional conflict or in which the employee or the company stands to gain unfairly from an arrangement, relationship, or procedure. Essential to sound and ethical conduct is upholding common corporate and individual values disseminated through values cascading.

## **Related Party Transactions Policy**

The Company has adopted its Related Party Transactions Policy through its Board of Directors, pursuant to SEC Memorandum Circular No. 10, Series of 2019.

The Company's policy is to transact sales and purchases from related parties at normal market prices. Outstanding balances as of year-end are unsecured and interest-free, and settlement occurs in cash and is collectible or payable on demand. Assessment of provision for doubtful accounts relating to amounts owed by related parties is undertaken each financial year by examining the financial position of the related party and the market in which the related party operates.

Related-party transactions or reorganizations that would affect related-party transactions are reported to and reviewed by the Audit Committee. All related party transactions are reported in the Company's Annual Audited Financial Statement and Annual Company Report.

# **Dividend Policy**

The declaration and payment of dividends are subject to certain conditions under the Company's existing long-term loan agreements with various banks.

## **Disclosures and Financial Reporting**

ABS-CBN's financial statements comply with Philippine Accounting Standards and Philippine Financial Reporting Standards that, in turn, conform with International Accounting Standards.

The annual consolidated financial statements provide information on the financial condition and results of operations of the businesses of ABS-CBN and its subsidiaries. These financial statements include detailed information on the total assets, total liabilities and shareholders' equity, revenues, costs and expenses, operating income and income before tax, net income attributable to shareholders of ABS-CBN and minority interest, earnings per share, and EBITDA.

Business segment information is likewise provided for major business categories, including revenues, operating and net income, assets and liabilities, capital expenditures, and depreciation and amortization expenses.

## **Dealings in Company Shares**

ABS-CBN requires all members of the Board of Directors and principal officers to report any purchase, sale or change in their shareholdings of the Company's common shares or Philippine Depositary Receipts within three (3) trading days, in compliance with the PSE's requirement for such disclosure.

## RISK MANAGEMENT

ABS-CBN's Board of Directors and management are mindful of the potential impact of various risks on the Company's ability to deliver quality content across multiple platforms and, consequently, as a result of its operations, value to shareholders. In 2009, the Board of Directors Audit Committee oversaw Enterprise Risk Management.

In 2010, the newly created Risk Management Committee assumed this responsibility. At the same time, the Company's Board of Directors approved the appointment of a Chief Risk Management Officer, reporting directly to the Board of Directors. The Chief Risk Management Officer provides the overall leadership, vision, and direction for enterprise risk management by continuing to establish and implement an integrated risk management framework that covers all aspects of risk across the Company's organization and improves the Company's risk management readiness.

The Company's corporate strategy formulation and business decision-making processes always consider potential risks and the steps and costs necessary to minimize, if not eliminate, such risks. As part of its fiduciary responsibility and commitment to deliver optimum value to its stakeholders, ABS-CBN ensures that it has the proper control systems. To the extent possible, ABS-CBN adopts global best practices to identify, assess, analyze, and mitigate market, operating, financial, regulatory, community, reputational, and other risks. The Company contracted SGV (a member firm of Ernst and Young) in 2015 to assist in developing an ERM Framework and Program.

# AUDIT

# **Internal Audit**

The Internal Audit Division (IA Division) provides independent and objective assurance and consulting services to the Company's Board of Directors through its Audit Committee. Its primary function is to evaluate the adequacy, effectiveness, and efficiency of the Company's internal control system and recommend necessary improvements in control measures. It likewise employs an effective follow-up system to monitor the implementation of recommended controls.

The IA Division comprises people with varied specializations, most of whom are certified public accountants. It also has certified internal auditors, certified fraud examiners, certified forensic accountants, computer engineers, and trained quality assurance validators. Its Audit Analytics Team has members who have completed courses as certified data analysts.

The IA Division regularly audits the Company and its Subsidiaries based on an annual audit plan that the Audit Committee approves. Special audit projects are also undertaken based on the organization's requirements.

In 2022, the IA Division presented to the Audit Committee its audit plan, budget, updates on the status of audit projects, highlights of significant findings, implementation status of audit recommendations, and other significant audit activities.

The IA Division works closely with the Company's Risk Management and Compliance Officer.

## Report of the Audit Committee for the Year Ended December 31, 2022

The Audit Committee represents and assists the Board of Directors in fulfilling its oversight responsibilities by reviewing the:

- Reasonableness of the Company's financial statements, the efficiency of the financial reporting process, and soundness of the internal control environment;
- Objectivity, independence, and effectiveness of internal audit functions and processes;
- Qualifications, independence, and fees of the Company's external auditors concerning the annual review of the Company's financial statements; and
- Company's compliance with legal and regulatory requirements.

The roles and responsibilities of the Audit Committee are embodied in an Audit Committee Charter. In compliance with the Charter, the Audit Committee confirms that:

- The majority of the Audit Committee members are independent directors, including the Chairman;
- Quarterly meetings were held and attended by the Chairman and members of the Committee;
- The Committee reviewed and approved the internal audit scope, manpower resources, and competencies necessary to carry out the audit plan;
- The Committee reviewed the reports of the internal auditors and discussed the necessary corrective actions with the concerned management;
- The Committee reviewed the Company's internal control environment through the External Auditor's Management Letter, and Internal Audit reports on completed audit projects and found it adequate;
- The Committee reviewed the audited annual financial statements of the Company and its Subsidiaries and discussed it with management, internal auditors, and external auditors, taking into consideration that:
  - Management is responsible for the Company's financial statements and the related statements of financial condition and results of operations, and;
  - SGV & Co., the external auditor, is responsible for expressing an opinion on the conformity of the Company's audited financial statements with the Philippine Financial Reporting Standards and International Financial Reporting Standards, as appropriate.

# ROLE OF STAKEHOLDERS

## **Customers' Welfare**

The Company is committed to delivering world-class products and services and the responsible and creative utilization of resources, especially its human resource. It fosters and promotes an environment of professionalism based on competence, self-discipline, and responsible behavior. In establishing such an environment, a set of standards of acceptable behavior in performing one's job and dealing with co-employees and the public that is consistent with corporate policies and core values is necessary.

## Supplier/Contractor Selection and Criteria

In dealings with suppliers and contractors, the Company abides by its Code of Conduct, which states that favoring or conniving with suppliers, customers, or any other person in consideration of kickbacks, personal rebates, or any valuable consideration is considered an offense. Company personnel who do not adhere to this policy are dealt with accordingly.

The Company, likewise, has a general policy on the conduct of its bidding process to ensure fair and honest competition. The general policy for supplier/contractor selection is available on the Company's website.

## **Environmentally Friendly Value Chain**

The Company complies with several government environmental laws through the following initiatives: re-use or recycling of effluent water (PD984 or Clean Water Act); proper disposal of busted lamps, used oil, and used/spent batteries (RA6969 or Toxic Substance and Hazardous and Nuclear Waste Control Act) and annual stack emission testing of generator sets (RA8749 or Clean Air Act). The Company saves energy at its office headquarters by installing variable frequency drives for chilled water pump operations in the centralized air conditioning system. It also has materials recovery facilities for solid waste management, which results in an average reduction of twenty-five (25) tons per year of solid waste for disposal.

The vermicomposting facilities reduce solid waste from tree and plant trimmings, and the resulting organic fertilizer is used for plant propagation. The Company uses mostly "green sealed" or "designed for the environment" chemicals for housekeeping, which reduces the health risk among cleaners. The Company also has properly labeled trashcans (reusable, biodegradable, non-biodegradable), making segregating waste easy. It also uses biodegradable trash bags.

#### Whistle Blowing Policy

In November 2013, the Company implemented the Whistle Blowing Policy. This policy provides for and encourages employees and others to report, in good faith, any covered wrongful conduct committed by employees of which they have personal knowledge. The policy assures the employees of protection against harassment, threats, and any other form of retaliation from the persons reported. Any employee, who attempts, performs, causes, or encourages any retaliatory actions against a whistleblower and/or the whistleblower's relatives up to the fourth degree of consanguinity or affinity, will be subjected to disciplinary action and may be either suspended or dismissed without prejudice to other legal steps that the Company may take, upon showing that the motive of the said employee was due to the disclosure made whistleblower.

The Whistle Blowing Policy is a clear statement that if any covered wrongdoing by any of its employees is identified and reported accordingly, it will be dealt with through a thorough investigation and the proper imposition of accountability. To provide employees several avenues to report illegal or wrongful activities, the Policy allows reporting to any of the following: Head of Human Resources and Organizational Development, Head of Audit, Head of Legal, and employee's Division Head.

## **Creditors' Rights**

The Company complies with the debt servicing requirements of the creditors. The Company also ensures that the documentary requirements of the creditors are complete, accurate, and submitted on time.

Creditors are regularly provided with financial and operational information about the Company through regular briefings. The Company's CFO and Treasury Head update the creditors on the Company's performance periodically and when there is an immediate need. New contracts or agreements for investments, loan availments, asset disposals, mergers, acquisitions, etc., are reviewed by the Company's Legal Department to determine if certain provisions may violate existing loan covenants. In cases when certain covenants will be breached, the Treasury seeks the consent of creditors to undertake the new initiative or, when appropriate, negotiate with counterparties to remove/modify provisions that may have a consequence of breaching any loan covenants.

#### Interaction with Community

The ABS-CBN Lingkod Kapamilya Foundation, Inc. was established to become a holistic community builder. The Foundation's pillar programs will continue to provide safe spaces for children, aid those in need, provide educational assistance to all learners, provide environmental protection, and support for sustainable livelihood. Together with multi-sectoral partners, ALFKI will continue contributing to nation-building by building resilient communities.

Moving forward in 2023, the Foundation remains aligned with ABS-CBN's commitment to serving the Filipino.

## SUSTAINABILITY

#### Sustainability at ABS-CBN: A Commitment to Service for a Sustainable Future

For the Company, sustainability is its mandate to grow and operate the business in a way that leaves the world a better place. As a media and entertainment organization, the Company's mission is to serve the Filipino people by helping build a sustainable society. ABS-CBN continually adapts, innovates, and develops ways to mitigate our risks and identify social, environmental, and economic opportunities. ABS-CBN's actions are measured, and performance is measured through this lens.

For an enterprise as large and complex as ABS-CBN, many factors could materially affect its operations. Thus, failure to responsibly manage its multi-tiered operations and supply chain can negatively affect its people, customers, communities, and continued economic growth.

With this as a top priority, policies, standards, and guidelines for sustainable operations, supply chain management was created and strictly enforced in the administration of talents and employees, the acquisition, procurement, and management of needed goods and services, disposal of materials, and in the creation and dissemination of our products and services. ABS-CBN complies with local and international laws and standards and adheres to management best practices.

Sustainability is embedded at the core of the Company's business operations and is observed in every critical path of its supply chain, both upstream and downstream.

The Company's 2022 Sustainability Report can be found here: <u>https://www.abs-cbn.com/sustainability</u> <u>https://www.abs-cbn.com/sustainability/sustainability-report-2022/id-7e35b83c-eded-4812-b396-e4714e037048</u>

# SHAREHOLDERS' RIGHTS

The Company respects the rights of the stockholders as provided in the Corporation Code, namely:

- Right to vote on all matters that require their consent or approval;
- Pre-emptive rights;
- Power of inspection;
- Right to dividends; and
- Appraisal rights.

The shareholders, as a whole, have the right to receive timely and transparent information about the Company as may be required by laws or rules of the SEC and PSE.

#### **Right to Nominate Candidates for Board of Directors**

The By-Laws of the Company allow all stockholders, including minority shareholders, the right to nominate candidates for the Board of Directors.

#### **Conduct of Stockholders' Meeting**

Shareholders, including institutional shareholders, are encouraged to attend stockholders' meetings either personally or via remote communication. A written or printed notice of the annual meeting is delivered to each shareholder not less than twenty-one (21) days before the meeting date. Any stockholder entitled to vote may be represented at any regular or special meeting of stockholders by a duly executed proxy or cast their vote via electronic voting in absentia. Proxies should be in writing, properly signed, and witnessed by one party. The written proxy and the intention to vote via electronic voting in absentia shall be filed with the Office of the Corporate Secretary of the Company no later than ten (10) calendar days before the scheduled stockholders meeting.

Shareholders have the right to propose matters in the agenda of the annual meeting, provided that the proposed issues are for legitimate business purposes.

Shareholders likewise have the explicit right to probe and/or ask questions during the annual meeting. In the 2022 Annual Stockholders' Meeting, the shareholders asked several questions, which the Company answered. The minutes containing these questions and answers may be accessed at: https://www.abs-cbn.com/investors/asm-2022/results-of-2022-asm/minutes-of-the-2022-annual-stockholders-meeting/id-627. Details of attendance of shareholders, results of the voting, and the results of annual/special stockholders meetings' resolutions are disclosed in the Integrated-Annual Corporate Governance Report.

#### **INVESTOR RELATIONS**

ABS-CBN fully respects shareholder rights and complies with regulatory and legal requirements that enforce and ensure such rights are respected. These requirements include due and proper notification for general meetings and provision of adequate, transparent, and timely information due shareholders.

As a publicly listed corporation, ABS-CBN is subject to reporting requirements prescribed by regulatory authorities, including the SEC and the PSE. ABS-CBN is compliant in submitting timely structured and non-structured reports and disclosure filing required by the SEC and the PSE.

ABS-CBN's Chief Finance Officer, Head of Treasury, and Head of Investor Relations meet with representatives of institutional investors and investment funds upon request and at various investor conferences throughout the year to discuss the Company's businesses, operating and financial results, business prospects, and long-term plans. Inquiries from institutional and individual investors received by regular or electronic mail are also duly acknowledged and addressed promptly and transparently.

ABS-CBN maintains an investor relations website that contains information on the history and businesses of the Company, its Board of Directors and senior management executives, financial information and reports and disclosures filed with the SEC and the PSE, share price performance and dividend history, and investor relations contact information.

The office's contact details (e.g., telephone and email) for investor relations are provided on the ABS-CBN Investor Relations website – <u>https://www.abs-cbn.com/investors</u>.

#### **Evaluation System**

ABS-CBN continues to evaluate its compliance with its Manual of Corporate Governance. The Board of Directors regularly conducts its self-assessment and an assessment of ABS-CBN's compliance with the Manual of Corporate Governance. ABS-CBN participates in the corporate governance survey conducted by the PSE.

The Board of Directors likewise evaluates the performance of the Board, Chairman of the Board, Chief Executive Officer, Chief Risk Officer, Chief Audit Officer, and Chief Compliance Officer.

#### Measures to Comply with Leading Practices

ABS-CBN continues implementing enhancements to comply with leading practices on good corporate governance, such as revising its Corporate Governance Manual to comply with current SEC requirements and submitting the Annual Corporate Governance Report to the SEC. In 2017, the Board of Directors approved a whistle-blowing policy and a policy on insider trading. In 2018, the Board submitted its Integrated-Annual Corporate Governance Report to the SEC. It implemented measures to fully comply with the same, such as approving board committee charters, nomination, and election policies and conducting self-assessment surveys. In 2019, the Company adopted its Related Party Transactions Policy according to SEC directives. The members of the Board of Directors and the key officers attended a training seminar on corporate governance in 2020.

From 2018 to 2021, the Company received an Arrow Recognition from the Institute of Corporate Directors (ICD), recognizing ABS-CBN Corporation as a top-performing publicly-listed company in the Philippines under the ASEAN Corporate Governance Scorecard.

#### **Deviations from the Manual of Corporate Governance**

There were no reported deviations from the Company's Manual of Corporate Governance.

#### **Improvement of Corporate Governance**

ABS-CBN continues to review its Manual of Corporate Governance for improvements. In May 2017, the Company released its revised Manual on Corporate Governance to comply with the requirements under SEC Memorandum Circular No. 19, Series of 2016. ABS-CBN also reviews the charters of the different committees as well as evaluates existing policies on corporate governance. In July 2017, the Company approved its insider trading policy for directors, officers, and employees.

In 2018, ABS-CBN continued to improve its compliance with corporate governance regulations. It amended its Manual on Corporate Governance to include recommendations under the new Integrated Annual Corporate Governance Report and have the board committees approve its respective charters. In 2022, ABS-CBN continued to comply with more Integrated Annual Corporate Governance Report recommendations.

The Board likewise conducted a board self-assessment last March 2022 to review and evaluate the performance of the Board, its Committees, its members, and key corporate officers to measure the effectiveness of the company's governance practices.

# **ABS-CBN CORPORATION**

REPUBLIC OF THE PHILIPPINES ) PASIG CITY ) S.S.

# SECRETARY'S CERTIFICATE

I, ENRIQUE I. QUIASON, Filipino, of legal age, the duly elected and incumbent Corporate Secretary of ABS-CBN CORPORATION (the "Corporation"), a corporation duly organized and existing under the laws of the Republic of the Philippines, DO HEREBY CERTIFY, That:

I am familiar with the facts herein certified and duly authorized to certify the same;

None of the Directors and Independent Directors are elected Public Servants;

To the best of the Corporation's knowledge, information and belief, none of the Directors and Independent Directors and/or Officers of the Corporation are appointed and/or employees in any government agency.

WITNESS THE SIGNATURE of the undersigned this 14<sup>th</sup> day of April, 2023 at Pasig City.

**ENRIQUE I. QUIASON** Corporate Secretary

SUBSCRIBED AND SWORN TO before me in Pasig City on April 14, 2023 by affiant who personally appeared before me and exhibited to me his competent evidence of identity consisting of his Philippine Passport No. P9908505A issued on December 12, 2018, DFA NCR East, Metro Manila.

Doc. No. 097; Page No. 21; Book No. 11; Series of 2023.

IOH ACIO AN IUAN

# **CERTIFICATION OF INDEPENDENT DIRECTOR**

I, **RAFAEL L. ANDRADA**, Filipino, of legal age and a resident of 7 Legaspi Street, Alabang Hills Village, Muntinlupa City, after having been duly sworn to in accordance with law do hereby declare that:

- 1. I am a nominee for independent director of ABS-CBN Corporation.
- 2. I am affiliated with the following companies or organizations (including Government-Owned and Controlled Corporations):

COMPANY/ORGANIZATION	POSITION/RELATIONSHI P	PERIOD OF SERVIC E
LMG Corp.	Independent Director	5 years
-0-	-0-	-0-

- 3. I possess all the qualifications and none of the disqualifications to serve as an Independent Director of ABS-CBN Corporation, as provided for in Section 38 of the Securities Regulation Code, its Implementing Rules and Regulations, and other SEC issuances.
- 4. I am not related to any director, officer, or substantial shareholder of ABS-CBN Corporation or any of its subsidiaries and affiliates.
- 5. To the best of my knowledge, I am not the subject of any pending criminal or administrative investigation or proceeding.
- 6. I shall faithfully and diligently comply with my duties and responsibilities as an independent director under the Securities Regulation Code and its Implementing Rules and Regulations, Code of Corporate Governance, and other SEC issuances.
- 7. I shall inform the corporate secretary of ABS-CBN Corporation of any changes in the abovementioned information within five days from its occurrence.

Done, this 26th day of April, 2023 at Pasig City.

RAFAEL L. ANDRAD Affiant

SUBSCRIBED AND SWORN to before me this \_\_\_\_\_ day of April 26, 2023 at Pasig City, affiant personally appeared before me and exhibited to me his Passport with PP No. puls 27158 issued on [], as his competent evidence of identity. January 22, 2021 of PFA NCK for the

Doc. No.	117 ;
Page No.	25;
Book No.	II;
Series of 2	2023.

ACIO JUAN

# ABS-CBN CORPORATION

# CERTIFICATION OF INDEPENDENT DIRECTOR

I, RANDOLF S. DAVID, Filipino, of legal age and a resident of 17 Aguinaldo Street, UP Campus, Diliman, Quezon City, Philippines, after having been duly sworn to in accordance with law do hereby declare that:

1. I am a nominee for independent director of ABS-CBN Corporation and have been its independent director since July 29, 2021.

2. I am affiliated with the following companies or organization (including Government-Owned and Controlled Corporations):

COMPANY/ ORGANIZATION	POSITION/ RELATIONSHIP	PERIOD OF SERVICE
Ramon Magsaysay Award Foundation	Member, Board of Trustees	2019 to November 2023

3. I possess all the qualifications and none of the disqualifications to serve as an Independent Director of ABS-CBN Corporation, as provided for in Section 38 of the Securities Regulation Code, its Implementing Rules and Regulations and other SEC issuances.

4. I am not related to any of the director/officer/substantial shareholder of ABS-CBN Corporation and its subsidiaries and affiliates other than the relationship provided under Rule 38.2.3 of the Securities Regulation Code.

5. To the best of my knowledge, I am not the subject of any pending criminal or administrative investigation or proceeding.

6. I shall faithfully and diligently comply with my duties and responsibilities as independent director under the Securities and Regulation Code and its Implementing Rules and Regulations, Code of Corporate Governance and other SEC issuances.

7. I shall inform the Corporate Secretary of ABS-CBN Corporation of any changes in the abovementioned information within five days from its occurrence.

Done this <u>17 APR 2023</u> Pasig City.

**RANDOLF S. DAVID** 

Republic of the Philippines) Pasig City ) S.S.

SUBSCRIBED AND SWORN to before me this <u>17 APR 2023</u> at Pasig City, affiant having exhibited to me his **Passport # P7176494B Issued: 10 July 2021 Expires: 9 July 2031** as competent evidence of identity.

Doc. No.  $\frac{100}{22}$ ; Page No.  $\frac{22}{10}$ ; Book No.  $\underline{11}$ ; Series of 2023.

ACIO FOR AND SAN JUAN

1

# CERTIFICATION OF INDEPENDENT DIRECTOR

I, HONORIO G. POBLADOR IV, Filipino, of legal age and a resident of Luna Gardens, Rockwell Center, Makati City, Philippines, after having been duly sworn to in accordance with law do hereby declare that:

1. I am a nominee for independent director of ABS-CBN Corporation and have been its independent director on July 29, 2021.

2. I am affiliated with the following companies or organization (including Government-Owned and Controlled Corporations):

COMPANY/ ORGANIZATION	POSITION/ RELATIONSHIP	PERIOD OF SERVICE
The Navegar Fund	Founder and Managing Partner	2012 to present
Bistro Americano Corporation	Director	2014 to present
Bistro Italiano Corporation	Director	2014 to present
Creative Restaurant Concepts, Inc.	Director	2014 to present
Bistronomia	Director	2014 to present
WS and Landin, Inc.	Director	2017 to present
AG and Rock, Inc.	Director	2017 to present
Camp Resources	Director	2020 to present
Asia Digital Holdings	Director	2021 to present

3. I possess all the qualifications and none of the disqualifications to serve as an Independent Director of ABS-CBN Corporation, as provided for in Section 38 of the Securities Regulation Code, its Implementing Rules and Regulations and other SEC issuances.

4. I am not related to any of the director/officer/substantial shareholder of ABS-CBN Corporation and its subsidiaries and affiliates other than the relationship provided under Rule 38.2.3 of the Securities Regulation Code.

5. To the best of my knowledge, I am not the subject of any pending criminal or administrative investigation or proceeding.

6. I shall faithfully and diligently comply with my duties and responsibilities as independent director under the Securities and Regulation Code and its Implementing Rules and Regulations, Code of Corporate Governance and other SEC issuances.

7. I shall inform the Corporate Secretary of ABS-CBN Corporation of any changes in the abovementioned information within five days from its occurrence.

# **ABS-CBN CORPORATION**

Done this \_\_\_\_\_\_ at Pasig City.

HONORIO G. POBLADOR IV

Republic of the Philippines) Pasig City AKATI CITY ) S.S.

SUBSCRIBED AND SWORN to before me this \_\_\_\_\_\_\_ at Pasig City, affiant having exhibited to me his Passport No. P4990376B issued on February 29, 2020 expires on February 27, 2030 at DFA NCR East, Metro Manila as competent evidence of identity.

Doc. No. 3; Page No. 3; Book No. 7; Series of 2023.

2

ATTY. JOEL FEARER FLORES NOTARY PUBLIC OF MAKATI CITY UNTIL DECEMBER 31, 0-3 (2023-2024) APPOINTMENT NO. M-115 ROLL NO. 77376 / MCLE (EXEMPT) PTR NO. 9563564 / JAN. 03, 2023 / MAKATI CITY IBP NO. 261994 / JAN. 03, 2023 / PASIG CITY 107 O. BATAAN ST., GUADALUPE NUEVO, MAKATI CITY

#### ANNEX B

#### MANAGEMENT'S DISCUSSION & ANALYSIS OF FINANCIAL CONDITION AND RESULTS OF OPERATIONS

The following is a discussion of ABS-CBN Corporation and its Subsidiaries ("ABS-CBN" or the "Company") financial performance for the twelve months ended December 31, 2022, and 2021.

All values are presented in Philippine Pesos and are rounded to the nearest million, except when otherwise indicated.

The table below summarizes the results of operations for the year ending December 31, 2022.

(American million Deces)*	2022	2021	Variance	
(Amounts in million Pesos)*	2022	2021	Amount	%
Consolidated Revenues	19,197	17,825	1,372	8%
Advertising Revenues	6,395	5,293	1,102	21%
Consumer Sales	12,802	12,532	270	2%
Costs and Expenses	(23,451)	(22,535)	916	4%
Production Costs	(7,340)	(7,153)	187	3%
Cost of Sales and Services	(8,280)	(7,931)	349	4%
GAEX	(7,831)	(7,451)	380	5%
Financial Costs – net	(1,299)	(1,088)	211	19%
Equity in Net Income (Losses) of Assoc. and JV	0.29	(9.61)	9.90	103%
Other Income - net	3,256	572	2,684	469%
Loss Before Income Tax	(2,297)	(5,234)	2,937	56%
Provision for Income Tax	339	436	(97)	(22%)
Net Loss	(2,636)	(5,670)	3,034	54%
EBITDA	2,876	553	2,323	420%

\*Numbers are rounded off to the nearest PHP million which may cause small discrepancies in the displayed totals

#### **Consolidated Revenues**

For the year ended December 31, 2022, ABS-CBN generated consolidated revenues of P19.2 billion from advertising and consumer sales, P1.4 billion or 8% higher year-on-year.

Advertising revenues increased by P1.1 billion or 21% higher, attributable to election-related placements and regular advertising growth. Consumer sales increased by P270 million, driven by increased licensing and syndication of the Company's content library.

The comparative revenue mix is as follows:

	2022	2021
Advertising revenues	33%	30%
Consumer sales	67%	70%

<sup>1</sup>Numbers are rounded off to the nearest PHP million which may cause small discrepancies in the displayed totals.

#### **Consolidated Costs and Expenses**

Total costs and expenses amounted to P23.5 billion, P917 million, or a 4% increase year-on-year.

Production costs increased by P187 million or 3% higher year-on-year due to additional programs for IWANTTFC.

Cost of sales and services increased by <del>P</del>349 million, 4% higher year-on-year. The increase is attributable to the return of international events and movies released in 2022.

GAEX increased by P381 million or 5% compared to the previous year. The increase is mainly attributable to the Employee Stock Plan (ESP). The Company implemented the ESP, wherein company stocks were given to its employees to compensate for the voluntary pay cuts they took to help the Company in the previous year. The facilities-related expenses of cable and broadband business also drove the increase.

#### **Net Loss and EBITDA**

The Company registered a P2.6 billion net loss for the year ending December 31, 2022, a reduction in the net loss by P3 billion or 54% compared to last year.

EBITDA improved to P2.9 billion, a 433% improvement year-on-year.

#### **Business Segments**

The Company categorizes its operations into the following reportable businesses: (i) Content Production and Distribution and (ii) Sky Cable. This is the basis upon which the Company measures its business operations.

<image/>	Content Production and Distribution-Entertainment-News-International-Film & Music-Cable Networks-Digital-Live Events
<b>SKY SKY</b> cable fiber	<u>Sky Cable</u> - Cable TV - Broadband

The following analysis presents the results of operations of the Company's business segments for the twelve months ending December 31, 2022:

Segment	Operating Revenue		Net Incor	ne (Loss)
	2022 2021		2022	2021
Content Production and Distribution	11,100	9,342	(2,239)	(5,548)
Cable & Broadband	8,097	8,483	(397)	(122)

#### A. Content Production and Distribution

Despite the non-renewal of the Company's franchise, ABS-CBN remains committed to serving the Filipino. The Company continues to look for ways to serve as many Filipino families as possible. On June 2020, the Company launched its Kapamilya Channel on cable TV and its digital streaming channel "Kapamilya Online Live" on August 2020. On October 2020, ABS-CBN secured a content supply agreement with Zoe Broadcasting that allowed ABS-CBN's programs to air on Channel A2Z. On January 2021, some ABS-CBN shows also began airing on select time slots on TV5. Other partnerships include PIE Channel with Kroma Entertainment and BEAM. These initiatives helped the Company generate P6.4 billion in advertising revenues in 2022.

The Company also began ramping up content sales and licensing to domestic and international clients –including TV5, GMA Network, AMBS, Netflix, Viu, iQiyi, and WeTV. The Company distributed over 381 titles to various territories in Asia, Africa, the Middle East, and Europe, as well as over-the-top platforms generating ₱1.3 billion in revenue in 2022.

In addition, the Company widened its international reach by merging its owned domestic and international OTT platforms into "iWantTFC." It continues to utilize various 3<sup>rd</sup> party platforms like Youtube, Facebook, Tiktok, and Instagram to maximize its reach and generate advertising.

As economies began to open up, the Company restarted staging events and releasing movies in various countries worldwide.

#### B. Cable & Broadband

With Sky Cable unable to provide direct-to-home (DTH) service following the lapse of its franchise, the Company continued to focus on growing its broadband subscriber base. Following this direction, Sky Cable's revenues amounted to <del>P8</del> billion, despite the absence of DTH services.

#### **Capital Expenditures**

Capital expenditures and program rights acquisitions amounted to P 2.9 billion as of December 31, 2022.

#### **Statement of Financial Position Accounts**

As of December 31, 2022, total consolidated assets stood at P50 billion, 6.4%% lower than total assets of P53.4 billion as of December 31, 2021.

Shareholders' equity was at P11.4 billion, P672 million or 6% lower, vs. December 31, 2021.

The Company's net debt-to-equity ratio was at 1.38x and 1.46x as of December 31, 2022, and December 31, 2021, respectively.

#### Other Key Variable and Other Qualitative and Quantitative Factors

On March 16, 2023, The Board of Directors of ABS-CBN Corporation approved the sale by ABS-CBN Corporation of its interests in Sky Cable Corporation directly or indirectly representing 58.7% of the outstanding capital stock of Sky Cable. The total gross proceeds to be received by ABS-CBN from the sale of shares is approximately P4 billion.

All the other stockholders of Sky Cable, Lopez, Inc., and Sky Vision Corporation ("Sky Vision"), also agreed to sell their shares in Sky Cable to PLDT, Inc. The total purchase price to be paid by PLDT for all the issued and outstanding capital stock of Sky Cable is P6.75 billion. The proceeds to be received by Sky Vision will be used, among others, to settle its obligations, including its obligations to ABS-CBN.

The closing of the proposed transaction shall be subject to compliance with certain conditions precedent, which includes, among others, Sky Cable engaging exclusively in the broadband business, with the termination or cessation of operations of its pay TV and cable businesses, and obtaining all applicable government approvals and clearances.

# EXHIBIT 1 – Aging of Accounts Receivable

As of December 31, 2022 (Audited)

	Neither Past	Past Due but not Impaired		_		
	Due nor Impaired	Less than 30 days		Impaired	Allowance	Total
Trade receivables:						
Airtime	₽1,581,810	₽223,938	₽1,020,457	₽339,601	(₽339,601)	₽2,826,205
Subscriptions	335,604	32,359	221,456	1,576,404	(1,576,404)	589,419
Others	99,513	38,056	136,238	283,505	(283,505)	273,807
Nontrade receivables	374,231	12,374	307,053	607,424	(607,424)	693,658
Due from related parties	301,485	-	-	67,374	(67,374)	301,485
	₽ 2,692,643	₽306,727	₽ 1,685,204	₽2,874,308	(₽2,874,308)	₽ 4,684,574

As of December 31, 2021 (Audited)

	Past Due but not Neither Past Impaired		_			
	Due nor Impaired	Less than 30 days	30 Days and Over	Impaired	Allowance	Total
Trade receivables:						
Airtime	₽1,233,989	₽276,752	₽949,139	₽342,088	(₽342,088)	₽2,459,880
Subscriptions	261,150	31,526	380,444	1,427,951	(1,427,951)	673,120
Others	27,099	26,531	764,089	295,828	(295,828)	817,719
Nontrade receivables	385,583	16,992	554,163	493,922	(493,922)	956,738
Due from related parties	-	-	244,268	2,052	(2,052)	244,268
	₽1,907,821	₽351,801	₽2,892,103	₽2,561,841	(₽2,561,841)	₽5,151,725

#### MANAGEMENT'S DISCUSSION & ANALYSIS OF FINANCIAL CONDITION AND RESULTS OF OPERATIONS

The following is a discussion and analysis of ABS-CBN Corporation and Subsidiaries ("ABS-CBN" or the "Company") financial performance for the years ended December 31, 2021 and 2020.

All values are presented in Philippine pesos and are rounded to the nearest million, except when otherwise indicated.

#### FOR THE YEAR ENDED DECEMBER 31, 2021

The table below summarizes the results of operations for the years 2021 and 2020.

	2024	2020	Vari	ance
	2021	2020	Amount	%
Consolidated Revenues	<u> <del>P</del></u> 17,825	<u> <del>P</del></u> 21,420	<del>(P</del> 3,595)	(16.8)
Advertising Revenues	5,293	7,061	(1,768)	(25.0)
Consumer Sales	12,532	14,359	(1,827)	(12.7)
Sale of Services	12,505	13,953	(1,448)	(10.4)
Sale of Goods	27	406	(379)	(93.3)
Costs and Expenses	(22,535)	(33,548)	(11,014)	(32.8)
Production Costs	(7,153)	(10,311)	(3,158)	(30.6)
Cost of Sales and Services	(7,931)	(9,421)	(1,490)	(15.8)
General and Administrative	(7,451)	(13,816)		
Expenses (GAEX)			(6,365)	(46.1)
Financial Costs – net	(1,088)	(1,396)	(308)	(22.0)
Equity in Net Loss of	(9.61)	(48)	(38)	(79.2)
Associates and Joint Ventures				
Other Income – net	572	93	479	515
Net Income (Loss)	<del>(P</del> 5,670)	<del>(P</del> 13,531)	<u> </u>	(58.1)
EBITDA	<u>₽</u> 553	<del>(P</del> 6,234)	<u> <del>P</del></u> 6,787	(108.9)

#### **Consolidated Revenues**

For the year ended December 31, 2021, ABS-CBN generated consolidated revenues of P17.8 billion from advertising and consumer sales, P3.6 billion or 16.8% lower year-on-year.

Advertising revenues decreased by P1.8 billion or 25.0% lower, attributable to the absence of the Company in the Free-to-Air advertising space following the cease-and-desist order issued by NTC on the Company's broadcast operations on May 5, 2020, and the eventual adoption of a Resolution denying the franchise application of the Company by the House Committee on Legislative Franchises on July 10, 2020. The cease-and-desist order similarly affected consumer sales, prohibiting the Company from engaging in Sky Cable's DTH services and distributing TV Plus Boxes. In addition, the impact of the COVID-19 outbreak resulted in the Company being unable to generate revenues from concerts and events and box office receipts. The pandemic also resulted in the cessation of ancillary operations such as Heroes Burger, Kidzania Manila, and Studio XP. These unfortunate events resulted in a decrease in consumer revenues of P1.8 billion.

The comparative revenue mix is as follows:

	2021	2020
Advertising revenues	30%	33%
Consumer sales	70%	67%

#### **Consolidated Costs and Expenses**

Direct costs and expenses amounted to P11.0 billion, a 32.8% decrease year-on-year.

In compliance with the directive by the Office of the President of the Philippines imposing stringent social distancing measures on March 15, 2020, the Company ceased production of content the same day. This production stoppage was further extended after the NTC issued the cease-and-desist order to the Company. Instead, the Company decided to align the number of programs based on partnerships closed by the Company with various Free-to-Air operators. This alignment reduced production costs amounting to P3.2 billion or 30.6%.

Due to the cumulative impact of the COVID-19 outbreak and the cease-desist order issued by the NTC, the Company was forced to cease its Food & Beverage, Live Experiences, TV Plus, and Direct-to-Home business operations. This reduced the cost of sales and services by P379 million, or a 93.3% decrease year-on-year.

Following the franchise denial and the impact of COVID-19, the Company enforced stringent cost-cutting measures to manage the Company's financial performance further. The Company's GAEX decreased by P6.4 billion or 46.1% compared to the previous year.

#### Net Loss and EBITDA

The Company incurred a <del>P</del>5.7 billion net loss for the year ended December 31, 2021, a reduction in a net loss of <del>P</del>7.9 billion or 58.1% vs. last year.

EBITDA improved to P553 million, a 108.9% increase year-on-year.

#### **Business Segments**

The Company categorizes its operations for management purposes into the following reportable businesses: (i) Content Production and Distribution and (ii) Sky Cable. These segments provide the basis for which the Company measures its business operations.





<u>Sky Cable</u>

- Cable TV
- Broadband

The following analysis presents the results of operations of the Company's business segments for the Year ended December 31, 2021:

Segment	Operating	Revenue	Net Income				
	2021	2020	2021	2020			
Content Production and	<del>P</del> 9,342	<del>P</del> 11,816	<del>(P</del> 5,535)	<del>(P</del> 13,541)			
Distribution							
Cable & Broadband	8,483	9,604	(135)	14			

#### C. Content Production and Distribution

Despite the non-renewal of the Company's franchise, ABS-CBN remained committed to producing meaningful and quality content to continue serving the Filipino worldwide. The Company continued to look for ways to reach as many Filipinos as possible. On June 13, 2020, the Company launched its Kapamilya Channel on cable TV and its digital streaming channel "Kapamilya Online Live" on August 1, 2020. These platforms showcased the entertainment and news programs of ABS-CBN. On October 2020, ABS-CBN secured a content supply agreement with Zoe Broadcasting that allowed ABS-CBN's programs to air on Channel A2Z. On January 2021, some ABS-CBN shows also began airing on select time slots on TV5. These initiatives allowed ABS-CBN to increase its audience size and reach domestically. These initiatives allowed the Company to generate <del>P</del>5.1 billion in advertising revenues.

The Company widened its international reach by consolidating its owned and operated streaming platforms into "iWantTFC" while lifting geographic restrictions for entertainment and news content in certain regions worldwide. The Company also licensed over 180 titles to multiple territories in Asia, Africa, the Middle East, Europe, and various international OTT platforms generating over <del>P</del>528 million.

#### D. Sky Cable

With Sky Cable unable to provide direct-to-home (DTH) service following the lapse of its franchise, the Company continued to focus on growing its broadband subscriber base. Following this direction, Sky Cable's revenues amounted to P8.40 billion, despite the absence of DTH services.

# Capital Expenditures

Capital expenditures and program rights acquisitions amounted to P3.6 billion as of December 31, 2021.

#### **Statement of Financial Position Accounts**

On December 31, 2021, total consolidated assets stood at P52.6 billion, 10.8% lower than the P58.9 billion of December 31, 2020.

Shareholders' equity decreased to P12.0 billion or 30% on December 31, 2021, compared to the previous year.

The company's net debt-to-equity ratio was 1.46x and 0.88x as of December 31, 2021, and 2020, respectively.

#### MANAGEMENT'S DISCUSSION & ANALYSIS OF FINANCIAL CONDITION AND RESULTS OF OPERATIONS

The following is a discussion and analysis of ABS-CBN Corporation and Subsidiaries ("ABS-CBN" or the "Company") financial performance for the years ended December 31, 2020, and 2019.

#### FOR THE YEAR ENDED DECEMBER 31, 2020 and 2019

The table below summarizes the results of operations for the years 2020 and 2019.

	2020	2010	Varia	nce
	2020	2019	Amount	%
Consolidated Revenues	<u> </u>	<u> </u>	<del>(P</del> 21,415)	(50.0)
Advertising Revenues	7,061	22,942	(15,881)	(69.2)
Consumer Sales	14,359	19,893	(5 <i>,</i> 534)	(27.8)
Sale of Services	13,953	17,201	(3,248)	(18.9)
Sale of Goods	406	2,692	(2,286)	(84.9)
Costs and Expenses	(33,548)	(42,398)	(8,850)	(20.9)
Production Costs	(10,311)	(13,136)	(2,825)	(21.5)
Cost of Sales and Services	(9,421)	(13,148)	(3,727)	(28.3)
General and Administrative Expenses (GAEX)	(13,816)	(16,114)	(2,298)	(14.3)
Financial Costs – net	(1,396)	(1,299)	97	7.5
Equity in Net Loss of	(48)	(19)	29	152.6
Associates and Joint Ventures				
Other Income – net	93	530	437	(82.5)
Net Income (Loss)	<u>(P</u> 13,531)	<del>(P</del> 2,645)	<del>(P</del> 10,886)	411.6
EBITDA	<del>(P</del> 6,234)	<u> </u>	<del>(P</del> 15,388)	(168.1)

#### **Consolidated Revenues**

For the year ended December 31, 2020, ABS-CBN generated consolidated revenues of P21.4 billion from advertising and consumer sales, P21.4 billion or 50.0% lower year-on-year.

Advertising revenues decreased by P15.9 billion or 69.2% lower, attributable to the absence of the Company in the Free-to-Air advertising space following the cease-and-desist order issued by NTC on the Company's broadcast operations on May 5, 2020, and the eventual adoption of a Resolution denying the franchise application of the Company by the House Committee on Legislative Franchises on July 10, 2020. The cease-and-desist order similarly affected consumer sales, prohibiting the Company from engaging in Sky Cable's DTH services and distributing TV Plus Boxes. In addition, the impact of the COVID-19 outbreak resulted in the Company ceasing various ancillary operations such as Heroes Burger, Kidzania Manila, and Studio XP. These unfortunate events resulted in a decrease in consumer revenues of P5.5 billion.

The comparative revenue mix is as follows:

	2020	2019
Advertising revenues	33%	54%
Consumer sales	67%	46%

#### **Consolidated Costs and Expenses**

Direct costs and expenses amounted to P33.5 billion, a 20.9% decrease year-on-year.

In compliance by the Company on the directive by the Office of the President of the Philippines imposing stringent social distancing measures on March 15, 2020, the Company ceased production of content the same day. This cessation of production work was further extended after the cease-and-desist order issued by the NTC to the Company. The Company decided to align the number of programs based on the partnerships closed by the Company with various Free-to-Air operators. This alignment resulted in a reduction in production cost amounting to P2.8 billion or 21.5%.

Due to the cumulative impact of the COVID-19 outbreak and the cease-desist order issued by the NTC, the Company was forced to cease its Food & Beverage, Live Experiences, TV Plus, and Direct-to-Home business operations. This, in turn, resulted in a reduction in the cost of sales and services of P3.7 billion, or a 28.3% decrease year-on-year.

Following the abovementioned events, the Company was forced to implement a retrenchment program covering the Group effective end of business day of August 31, 2020. In addition to the retirement costs, the Company also provided additional separation benefits amounting to P1.1 billion during the year. The Company recognized impairment losses on its assets and TV Plus Boxes amounting to P668.7 million and P605.6 million, respectively. The impact of COVID-19 also brought about challenges in collection efforts which was reflected in increased provisions for estimated credit losses from P600 million in 2019 to P1.1 billion in 2020. Having all these considered, the Company enforced stringent cost-cutting measures to manage the Company's financial performance further. The Company's GAEX decreased by P2.3 billion or 14.3% compared to the previous year.

#### Net Loss and EBITDA

The Company incurred a P13.5 billion net loss for the year ended December 31, 2020.

EBITDA declined to (P6.2 billion), a 168.1% decrease year-on-year.

#### **Business Segments**

For management purposes, the Company categorizes its operations into the following reportable businesses: (i) Content Production and Distribution and (ii) Sky Cable (iii). This segmentation is the basis upon which the Company measures its business operations.

	Content Production and Distribution
Kapamilya channel	- Entertainment
<b>channel</b>	- News
	- International
ANC	- Film & Music
ABS-CBN NEWS CHANNEL CINEMADNE	- Cable Networks
	- Digital
	- Live Events
CHANNEL 11	- Themeparks (Ceased in 2020)
	- Home Shopping (Ceased in 2020)
ABS-CBN Entertainment @	- Licensing & Merchandising (Ceased in 2020)
<b>SKY SKY cable fiber</b>	<u>Sky Cable</u> - Cable TV - Broadband

The following analysis presents the results of operations of the Company's business segments for the Year ended December 31, 2020:

Segment	Operating	g Revenue	Net Income			
	2020	2019	2020	2019		
Content Production and Distribution	<del>P</del> 11,816	<del>P</del> 33,173	<del>(P</del> 13,544)	<del>(P</del> 2,817)		
Cable & Broadband	9,604	9,661	14	172		

#### E. Content Production and Distribution

Despite the non-renewal of the Company's franchise, ABS-CBN remained committed to producing meaningful and quality content to continue serving the Filipino worldwide. The Company continued looking for ways to reach as many Filipino families as possible. A light was shed on achieving this goal came when the Company launched its Kapamilya Channel on cable TV last June 13, 2020. Its digital streaming channel "Kapamilya Online Live" began operating on August 1, 2020, showcasing entertainment and news programs of ABS-CBN. On October 2020, ABS-CBN secured a content supply agreement with Zoe Broadcasting that allowed ABS-CBN's programs to air on Channel A2Z. These initiatives allowed ABS-CBN to be welcomed back to Filipino households worldwide. Launching these platforms permitted the Company to generate P1.01 billion in revenues, mainly from the 4<sup>th</sup> quarter.

The challenges to Free-to-Air paved the way for various opportunities in the digital landscape. The Company reached incredible milestones, including getting 30 million and 10 million subscribers for its ABS-CBN Entertainment and ABS-CBN News channels.

The Company furthered its international reach by merging its proprietary digital application with "IwantTFC" and unblocking entertainment and news content in various regions worldwide. The Company also distributed over 180 titles to multiple territories in Asia, Africa, the Middle East, Europe, and different Over-the-Top platforms, generating over USD 5.67 million.

#### F. Sky Cable

With Sky Cable unable to provide direct-to-home (DTH) service following the lapse of its franchise, the Company continued to focus on growing its broadband subscriber base. Following this direction, Sky Cable's revenues amounted to P9.60 billion, despite the absence of DTH services.

#### **Capital Expenditures**

Cash capital expenditures and program rights acquisitions amounted to P4.4 billion as of December 31, 2020.

#### **Statement of Financial Position Accounts**

As of December 31, 2020, total consolidated assets stood at P58.9 billion, 25.6% lower than the total assets of P79.2 billion as of December 31, 2019.

Shareholders' equity decreased to P17.2 billion or 44.7% on December 31, 2020, compared to the previous year.

The company's net debt-to-equity ratio was at 0.88x and 0.45x as of December 31, 2020, and 2019, respectively.



# **ABS-CBN CORPORATION**

#### STATEMENT OF MANAGEMENT'S RESPONSIBILITY FOR FINANCIAL STATEMENTS

The management of **ABS-CBN Corporation and Subsidiaries** is responsible for the preparation and fair presentation of the financial statements including the schedules attached therein, for the years ended December 31, 2022 and 2021, in accordance with the prescribed financial reporting framework indicated therein, and for such internal control as management determines is necessary to enable the preparation of financial statements that are free from material misstatement, whether due to fraud or error.

In preparing the financial statements, management is responsible for assessing the Group's ability to continue as a going concern, disclosing, as applicable matters related to going concern and using the going concern basis of accounting unless management either intends to liquidate the Company or to cease operations, or has no realistic alternative but to do so.

The Board of Directors is responsible for overseeing the Company's financial reporting process.

The Board of Directors reviews and approves the financial statements including the schedules attached therein, and submits the same to the stockholders or members.

SyCip Gorres Velayo & Co., the independent auditor appointed by the stockholders, has audited the financial statements of the Company in accordance with the Philippine Standards on Auditing, and in its report to the stockholders or members, has expressed its opinion on the fairness of presentation upon completion of such audit.

Martin L. Lopez Chairman of the Board

**Ricardo B. Tan, Jr.** Group Chief Financial Officer

Signed this 14 day of March , 2023

Carlo L. Katigbak President and Chief Executive Officer

SUBSCRBED AND SWORN to me before this \_ Passports, as follows:

#### NAMES

Martin L. Lopez Carlo L. Katigbak Ricardo B. Tan, Jr. PASSPORT NO. P9450479A P5367822B P7898714B

# DATE OF EXPIRY

11/6/2028 7/27/2030 10/17/2031

1 4 MAR 2023 day of \_\_\_\_\_

PLACE OF ISSUE

2

DFA, Manila DFA, Manila DFA, Manila

, 2023. Affiants exhibiting to me their

IO N JUAN FOR (RSM) 4/14/2025 21/F ADB Ave. cor. Poved

Doc. No. : Page No.: Book No.: TSeries of:

6

# COVER SHEET

# for AUDITED FINANCIAL STATEMENTS

																			SE	C Re	gistra	tion N	lumbe	er		1	8	0	
																										1	0	U	
0	MF	P A	ΝY	N	ΑM	1 E	1	1	1	1	1	1							1	1									
4	B	S	-	С	B	Ν		С	0	R	Р	0	R	A	Т	Ι	0	N		A	N	D							
S	U	B	S	Ι	D	Ι	A	R	Ι	E	S																		
																													Ī
																													Ī
																													ł
																													1
RI	NCI			FIC	E (1		Street	T	angay	/ / Cit	y / To	wn / I	Provin	ce)					1	1			1						Т
A	B	S	-	C	B	Ν		B	r	0	a	d	c	a	S	t		С	e	n	t	e	r	,		S	g	t	
E	S	g	u	e	r	r	a		A	v	e	n	u	e		c	0	r	n	e	r		M	0	t	h	e	r	
I	g	n	a	c	i	a		S	t	•	,		Q	u	e	Z	0	n		С	i	t	у						Ī
	[			Form								De	epartr					ort				S	econd	Ē.				Applic	а
		Α	A	С	F	S									RN		,							N	/	A			
										со	MF	P A P	NΥ	I N	IFC	) R	MA	<u>. т і</u>	0 1	J									
			Com	pany'	s Em	ail Ad	dress	6					ipany'										Mobi	le Nu	mber				-
			IR	@at	os-c	bn.	con	1				(6	532)	341	15 -	22'	72			_									
				la of	Ctool	holds						4.55		ootine	- (Ma	nth / I	Davi					Fina	ol Vor	r /1.1.	anth /	Davi			
			IN	lo. of	5.33		:15			1		Ann	ual M	Jun	-		Day)		]				al Yea			-			1
						-				J						-			]										]
													PE																
		Nan	ne of	Conta	act Pe	erson		Th	e des	ignat	ed co		perso mail <i>I</i>			e an (	Office	r of th		rporat elepho		umhe	or/s			Mohi	le Nu	mher	-
				do 1					]		Ric		an@			om				32) (						NIODI			-
																		1											
										_	ON																		

NOTE 1: In case of death, resignation or cessation of office of the officer designated as contact person, such incident shall be reported to the Commission within thirty (30) calendar days from the occurrence thereof with information and complete contact details of the new contact person designated.
 2: All Boxes must be properly and completely filled-up. Failure to do so shall cause the delay in updating the corporation's records with the Commission and/or non-receipt of Notice of Deficiencies. Further, non-receipt of Notice of Deficiencies shall not excuse the corporation from liability for its deficiencies.

deficiencies.





SyCip Gorres Velayo & Co. 6760 Ayala Avenue 1226 Makati City Philippines

Tel: (632) 8891 0307 Fax: (632) 8819 0872 ey.com/ph

# INDEPENDENT AUDITOR'S REPORT

The Board of Directors and Stockholders ABS-CBN Corporation ABS-CBN Broadcast Center Sgt. Esguerra Ave. corner Mother Ignacia Street Quezon City

# Opinion

We have audited the consolidated financial statements of ABS-CBN Corporation (the "Parent Company") and Subsidiaries (collectively referred to as "the Group"), which comprise the consolidated statements of financial position as at December 31, 2022 and 2021, and the consolidated statements of income, consolidated statements of comprehensive income, consolidated statements of changes in equity and consolidated statements of cash flows for each of the three years in the period ended December 31, 2022, and notes to the consolidated financial statements, including a summary of significant accounting policies.

In our opinion, the accompanying consolidated financial statements present fairly, in all material respects, the consolidated financial position of the Group as at December 31, 2022 and 2021, and its consolidated financial performance and its consolidated cash flows for each of the three years in the period ended December 31, 2021 in accordance with Philippine Financial Reporting Standards (PFRSs).

# **Basis for Opinion**

We conducted our audits in accordance with Philippine Standards on Auditing (PSAs). Our responsibilities under those standards are further described in the *Auditor's Responsibilities for the Audit of the Consolidated Financial Statements* section of our report. We are independent of the Group in accordance with the Code of Ethics for Professional Accountants in the Philippines (Code of Ethics) together with the ethical requirements that are relevant to our audit of the consolidated financial statements in the Philippines, and we have fulfilled our other ethical responsibilities in accordance with these requirements and the Code of Ethics. We believe that the audit evidence we have obtained is sufficient and appropriate to provide a basis for our opinion.

# Material Uncertainty Related to Going Concern

We draw attention to Note 1 to the consolidated financial statements, which indicates that the Group incurred net losses of P2.6 billion, P5.7 billion and P13.5 billion for the years ended December 31, 2022, 2021 and 2020, respectively. The Group's current liabilities exceeded its current assets by P2.7 billion and P0.9 billion as of December 31, 2022 and 2021, respectively. These conditions, along with other matters as set forth in Note 1, indicate that a material uncertainty exists that may cast significant doubt on the Group's ability to continue as a going concern. Our opinion is not modified in respect of this matter.





# **Key Audit Matters**

Key audit matters are those matters that, in our professional judgment, were of most significance in our audit of the consolidated financial statements of the current period. In addition to the matter described in the *Material Uncertainty Related to Going Concern* section of our report, we have determined the matters described below to be the key audit matters to be communicated in our report. These matters were addressed in the context of our audit of the consolidated financial statements as a whole, and in forming our opinion thereon, and we do not provide a separate opinion on these matters. For each matter in the following section, our description of how our audit addressed the matter is provided in that context.

We have fulfilled the responsibilities described in the *Auditor's Responsibilities for the Audit of the Consolidated Financial Statements* section of our report, including in relation to these matters. Accordingly, our audit included the performance of procedures designed to respond to our assessment of the risks of material misstatement of the consolidated financial statements. The results of our audit procedures, including the procedures performed to address the matters below, provide the basis for our audit opinion on the accompanying consolidated financial statements.

# **Revenue Recognition**

The Group derives significant portion of its revenue from advertising services which accounted for 33% of the total consolidated revenue for the year ended December 31, 2022. This matter is significant to our audit because of the magnitude of the amounts involved, the advertising revenue process is highly automated, and the amounts recognized depend on the calculated rates using a pricing scheme where billings are based on the actual ratings when the advertisements were aired, hence, results in variations in billings.

The Group's policy on airtime revenue recognition is disclosed in Note 2 to the consolidated financial statements.

# Audit response

We updated our understanding of the advertising revenue process and tested the relevant controls. We performed correlation analysis among advertising revenues, receivables and cash collection and examined and performed validation on the correlation variances. We selected sample invoices and traced their settlement to supporting documents such as official receipts, remittance advice and bank statements. We tested the airtime rates for selected sample billings by comparing the television ratings used against third-party television ratings reports and recomputed the billed amounts. We also tested sample transactions taking place within a certain period before and after year-end to evaluate the timing of the recognition of advertising revenues.

# Recoverability of Goodwill

Under PFRSs, the Group is required to annually test the amount of goodwill for impairment. As at December 31, 2022, the Group's goodwill amounted to  $\mathbb{P}4.8$  billion, which is considered significant to the consolidated financial statements. In addition, management's assessment process requires significant judgment and is based on assumptions which are subject to higher level of estimation uncertainty due to the current economic conditions which is still impacted by the coronavirus pandemic, specifically revenue growth and gross margins in its cable subscription, international broadcasting and broadband businesses, and discount rates, which were applied to the cash flow forecasts.





The Group's disclosures about goodwill are included in Notes 3 and 12 to the consolidated financial statements.

#### Audit response

We involved our internal specialist in evaluating the methodologies and the assumptions used in determining the value-in-use of the cash generating unit (CGUs). These assumptions include revenue growth and gross margins in its cable subscription, international broadcasting and broadband businesses and discount rates. We compared the key assumptions used, such as the revenue growth rate and gross margins against the historical performance of the CGU, industry and market outlook, and other relevant external data. We tested the parameters used in the determination of the discount rate against market data. We also reviewed the Group's disclosures about those assumptions to which the outcome of the impairment test is most sensitive; specifically, those that have the most significant effect in the determination of the recoverable amount of goodwill.

#### Impairment Testing of Property and Equipment and Program Rights

The denial of legislative franchise application and other factors as discussed in Note 1 are considered as impairment indicators that require an assessment of the recoverability of the Parent Company's non-financial assets, particularly its towers, transmission, and other broadcasting equipment, and program rights with carrying amounts of  $\mathbb{P}0.8$  billion and  $\mathbb{P}1.6$  billion, respectively, as of December 31, 2022. The determination of recoverable amounts of these assets using discounted cash flows technique and fair value less cost to sell requires the use of significant judgment, estimates, and assumptions, which are subject to higher level of estimation uncertainty due to the current economic conditions as impacted by the coronavirus pandemic, such as gross revenue, gross margin, operating expenses, long-term growth rate and discount rate that were then applied to the cash flows forecast and selling price and cost to sell for the fair value less cost to sell.

The disclosures in relation to the above matters are included in Notes 3, 10 and 12 to the consolidated financial statements.

#### Audit response

We involved our internal specialist in evaluating the methodologies and assumptions used in determining the recoverable amount of the towers, transmission, and other broadcasting equipment, and program rights. We evaluated the key assumptions used to estimate the discounted cash flows of the CGU, which include the gross revenue, gross margin, operating expenses, long-term growth rate and discount rate, based on our understanding of the Parent Company's business plan and by reference to historical performance of the CGU and relevant market data, as applicable, taking into consideration the impact associated with the coronavirus pandemic. For the fair value less cost to sell, we tested the fair values used in the calculation by comparing the amounts to supporting agreements.

# Recoverability of Deferred Tax Assets

The analysis of the recoverability of deferred tax assets of significant entities within the Group was significant to our audit because the assessment process is complex and judgmental, and is based on assumptions that are affected by expected future market or economic conditions, including the impact of the coronavirus pandemic, and the expected performance of these entities.





The disclosures in relation to deferred taxes are included in Note 29 to the consolidated financial statements.

#### Audit response

We evaluated management's assessment on the availability of future taxable income assessment in reference to financial forecast and tax strategies. In addition, we evaluated the assumptions used in the financial forecasts as part of the impairment testing for goodwill. We evaluated the reconciling items considered in computing the forecasted taxable income with reference to prior years' reconciling items and their expected timing of reversal.

# **Other Information**

Management is responsible for the other information. The other information comprises the SEC Form 17-A and SEC Form 20-IS (Definitive Information Statement) for the year ended December 31, 2022 but does not include the consolidated financial statements and our auditor's report thereon. The SEC Form 17-A and SEC Form 20-IS (Definitive Information Statement) for the year ended December 31, 2022, are expected to be made available to us after that date.

Our opinion on the consolidated financial statements does not cover the other information and we will not express any form of assurance conclusion thereon.

In connection with our audits of the consolidated financial statements, our responsibility is to read the other information identified above when it becomes available and, in doing so, consider whether the other information is materially inconsistent with the consolidated financial statements or our knowledge obtained in the audits, or otherwise appears to be materially misstated.

If, based on the work we have performed on the other information that we obtained prior to the date of this auditor's report, we conclude that there is a material misstatement of this other information, we are required to report that fact. We have nothing to report in this regard.

# Responsibilities of Management and Those Charged with Governance for the Consolidated Financial Statements

Management is responsible for the preparation and fair presentation of the consolidated financial statements in accordance with PFRSs, and for such internal control as management determines is necessary to enable the preparation of consolidated financial statements that are free from material misstatement, whether due to fraud or error.

In preparing the consolidated financial statements, management is responsible for assessing the Group's ability to continue as a going concern, disclosing, as applicable, matters related to going concern and using the going concern basis of accounting unless management either intends to liquidate the Group or to cease operations, or has no realistic alternative but to do so.

Those charged with governance are responsible for overseeing the Group's financial reporting process.





# Auditor's Responsibilities for the Audit of the Consolidated Financial Statements

Our objectives are to obtain reasonable assurance about whether the consolidated financial statements as a whole are free from material misstatement, whether due to fraud or error, and to issue an auditor's report that includes our opinion. Reasonable assurance is a high level of assurance, but is not a guarantee that an audit conducted in accordance with PSAs will always detect a material misstatement when it exists. Misstatements can arise from fraud or error and are considered material if, individually or in the aggregate, they could reasonably be expected to influence the economic decisions of users taken on the basis of these consolidated financial statements.

- 5 -

As part of an audit in accordance with PSAs, we exercise professional judgment and maintain professional skepticism throughout the audit. We also:

- Identify and assess the risks of material misstatement of the consolidated financial statements, whether due to fraud or error, design and perform audit procedures responsive to those risks, and obtain audit evidence that is sufficient and appropriate to provide a basis for our opinion. The risk of not detecting a material misstatement resulting from fraud is higher than for one resulting from error, as fraud may involve collusion, forgery, intentional omissions, misrepresentations, or the override of internal control.
- Obtain an understanding of internal control relevant to the audit in order to design audit procedures that are appropriate in the circumstances, but not for the purpose of expressing an opinion on the effectiveness of the Group's internal control.
- Evaluate the appropriateness of accounting policies used and the reasonableness of accounting estimates and related disclosures made by management.
- Conclude on the appropriateness of management's use of the going concern basis of accounting and, based on the audit evidence obtained, whether a material uncertainty exists related to events or conditions that may cast significant doubt on the Group's ability to continue as a going concern. If we conclude that a material uncertainty exists, we are required to draw attention in our auditor's report to the related disclosures in the consolidated financial statements or, if such disclosures are inadequate, to modify our opinion. Our conclusions are based on the audit evidence obtained up to the date of our auditor's report. However, future events or conditions may cause the Group to cease to continue as a going concern.
- Evaluate the overall presentation, structure and content of the consolidated financial statements, including the disclosures, and whether the consolidated financial statements represent the underlying transactions and events in a manner that achieves fair presentation.
- Obtain sufficient appropriate audit evidence regarding the financial information of the entities or business activities within the Group to express an opinion on the consolidated financial statements. We are responsible for the direction, supervision and performance of the audit. We remain solely responsible for our audit opinion.





- 6 -

We communicate with those charged with governance regarding, among other matters, the planned scope and timing of the audit and significant audit findings, including any significant deficiencies in internal control that we identify during our audit. We also provide those charged with governance with a statement that we have complied with relevant ethical requirements regarding independence, and to communicate with them all relationships and other matters that may reasonably be thought to bear on our independence, and where applicable, related safeguards.

From the matters communicated with those charged with governance, we determine those matters that were of most significance in the audit of the consolidated financial statements of the current period and are therefore the key audit matters. We describe these matters in our auditor's report unless law or regulation precludes public disclosure about the matter or when, in extremely rare circumstances, we determine that a matter should not be communicated in our report because the adverse consequences of doing so would reasonably be expected to outweigh the public interest benefits of such communication.

The engagement partner on the audit resulting in this independent auditor's report is Djole S. Garcia.

SYCIP GORRES VELAYO & CO.

Djøle S. Garcia

Dyble S. Garcia Partner CPA Certificate No. 0097907 Tax Identification No. 201-960-347 BOA/PRC Reg. No. 0001, August 25, 2021, valid until April 15, 2024 SEC Firm Accreditation No. 0001-SEC (Group A) Valid to cover audit of 2021 to 2025 financial statements of SEC covered institutions SEC Partner Accreditation No. 97907-SEC (Group A) Valid to cover audit of 2022 to 2026 financial statements of SEC covered institutions

Valid to cover audit of 2022 to 2026 financial statements of SEC covered institutions BIR Accreditation No. 08-001998-102-2021, September 16, 2021 to September 15, 2024 PTR No. 9564626, January 3, 2023, Makati City

March 14, 2023



# **CONSOLIDATED STATEMENTS OF FINANCIAL POSITION** (Amounts in Thousands)

	December 31				
	2022	2021			
ASSETS					
Current Assets					
Cash and cash equivalents (Note 6)	₽1,936,852	₽2,539,978			
Short-term investments (Note 6)	11,055	10,818			
Trade and other receivables (Notes 7 and 23)	4,684,574	5,151,725			
Inventories (Note 8)	263,876	385,955			
Program rights and other intangible assets (Note 12)	582,537	701,796			
Other current assets (Notes 9 and 15)	4,433,886	4,976,450			
	11,912,780	13,766,722			
	, ,	, ,			
Noncurrent assets held for sale (Note 31)	409,442	173,490			
Total Current Assets	12,322,222	13,940,212			
Noncurrent Assets					
Property and equipment (Notes 10 and 18)	24,461,485	26,285,854			
Goodwill, program rights and other intangible assets - net of current portion	, ,	, ,			
(Note 12)	8,928,015	9,482,557			
Financial assets at fair value through other comprehensive income (FVOCI)	0,720,010	,102,557			
(Note 13)	44,357	41,658			
Investment properties (Notes 11 and 18)	1,266	1,294			
Investments in associates and joint ventures (Note 14)	116,477	121,775			
Deferred tax assets (Note 29)	1,530,464	1,097,950			
	2,549,271				
Other noncurrent assets (Notes 16 and 23) Total Noncurrent Assets	37,631,335	2,429,603			
	, ,	39,460,691			
TOTAL ASSETS	₽49,953,557	₽53,400,903			
LIABILITIES AND EQUITY					
Current Liabilities					
	D10 072 050	<b>P10 044 120</b>			
Trade and other payables (Notes 4, 17, 23 and 30)	₽10,972,959	₽10,044,129			
Contract liabilities (Note 9)	1,755,011	2,166,105			
Income tax payable	215,166	334,018			
Obligations for program rights (Note 19)	119,168	124,767			
Current lease liabilities (Note 32)	213,864	172,727			
Interest-bearing loans and borrowings (Notes 10, 11 and 18)	1,711,132	2,004,882			
Total Current Liabilities	14,987,300	14,846,628			
Noncurrent Liabilities					
Interest-bearing loans and borrowings - net of current portion					
(Notes 10, 11 and 18)	16,017,185	18,250,975			
Obligations for program rights - net of current portion (Note 19)	45,053	159,084			
Accrued pension obligation and other employee benefits (Note 30)	6,082,299	6,850,961			
Deferred tax liabilities (Note 29)	481,758	249,762			
Noncurrent lease liabilities (Note 32)	450,809	460,672			
	188,019	172,693			
Convertible holes (Note 20)		316,061			
Convertible notes (Note 20) Other noncurrent liabilities (Note 21)	278,730	510,001			
	278,730	26,460,208			

(Forward)



	Dec	cember 31
	2022	2021
Equity Attributable to Equity Holders of the Parent Company		
Capital stock (Note 22):		
Common	₽899,807	₽872,124
Preferred	200,000	200,000
Additional paid-in capital	4,428,800	4,745,399
Treasury shares and Philippine depository receipts convertible to common		
shares (Note 22)	(544,168)	(1,638,719)
Exchange differences on translation of foreign operations	854,231	207,219
Fair value reserves on financial assets at FVOCI (Note 13)	75,368	77,869
Shared-based payment plan	(264)	_
Retained earnings (Note 22)	6,855,255	8,691,759
Equity attributable to equity holders of the Parent Company	12,769,029	13,155,651
Noncontrolling Interests (Note 4)	(1,346,625)	(1,061,584)
Total Equity	11,422,404	12,094,067
TOTAL LIABILITIES AND EQUITY	₽49,953,557	₽53,400,903



# CONSOLIDATED STATEMENTS OF INCOME

(Amounts in Thousands, Except Per Share Amounts)

		ears Ended Dece	
	2022	2021	2020
<b>REVENUES</b> (Notes 5, 23, 24 and 31)	₽19,196,916	₽17,825,204	₽21,419,757
<b>PRODUCTION COSTS</b> (Notes 10, 12, 23, 25, 30 and 31)	(7,340,082)	(7,152,642)	(10,310,826)
<b>COST OF SERVICES</b> (Notes 8, 10, 12, 15, 23, 26, 30 and 31)	(8,165,429)	(7,890,298)	(9,136,575)
COST OF SALES (Notes 8, 10, 23, 26, 30 and 31)	(114,423)	(40,546)	(284,707)
GROSS PROFIT	3,576,982	2,741,718	1,687,649
GENERAL AND ADMINISTRATIVE EXPENSES (Notes 7, 8, 10, 11, 12, 22, 23, 27, 30 and 31)	(7,831,131)	(7,450,527)	(13,815,768)
FINANCE COSTS (Notes 18, 20 and 28)	(1,131,776)	(1,178,095)	(1,213,934)
INTEREST INCOME (Note 6)	12,740	8,515	201,101
FOREIGN EXCHANGE GAINS (LOSSES) - Net	(179,692)	81,545	(382,796)
EQUITY IN NET INCOME (LOSSES) OF ASSOCIATES AND JOINT VENTURES (Note 14)	286	(9,607)	(47,634)
OTHER INCOME - Net (Notes 28 and 32)	3,255,565	572,290	92,837
LOSS BEFORE INCOME TAX	(2,297,026)	(5,234,161)	(13,478,545)
PROVISION FOR (BENEFIT FROM) INCOME TAX (No	ote 29)		
Current Deferred	236,553 102,369 338,922	287,710 148,512 436,222	538,985 (486,714) 52,271
NET LOSS	( <b>P</b> 2,635,948)	(£5,670,383)	(₽13,530,816)
Net loss Attributable to:			
Equity holders of the Parent Company (Note 35) Noncontrolling interests	(¥2,459,841) (176,107)	(¥5,638,992) (31,391)	(¥13,456,161) (74,655)
	(¥2,635,948)	(£5,670,383)	(₽13,530,816)
Basic/Diluted Loss Per Share Attributable to Equity Holders of the Parent Company (Note 35)	( <b>₽2.887</b> )	(₽6.857)	(₽16.356)



# **CONSOLIDATED STATEMENTS OF COMPREHENSIVE INCOME** (Amounts in Thousands)

	Y	ears Ended Dece	ember 31
	2022	2021	2020
NET LOSS	(₽2,635,948)	(₽5,670,383)	(₽13,530,816)
OTHER COMPREHENSIVE INCOME (LOSS)			
Other comprehensive income (loss) not to be reclassified to			
profit or loss in subsequent periods:			
Remeasurement gain (loss) on defined benefit plan - net			
of tax (Note 30)	508,303	150,935	(350,002)
Fair value adjustments on financial assets at FVOCI - net			
of tax (Note 13)	3,599	452,425	34,462
	511,902	603,360	(315,540)
Other comprehensive loss to be reclassified to profit or loss in subsequent periods:			
Exchange differences on translation of foreign operations	647,012	(37,761)	(305,709)
OTHER COMPREHENSIVE INCOME (LOSS)	1,158,914	565,599	(621,249)
TOTAL COMPREHENSIVE LOSS	(₽1,477,034)	(₽5,104,784)	(₽14,152,065)
	(#1,477,034)	(£3,104,704)	(#14,152,005)
Total Comprehensive Loss Attributable to:			
Equity holders of the Parent Company	( <b>₽1,191,993</b> )	(₽5,134,488)	(₽13,986,948)
Noncontrolling interests	(285,041)	29,704	(165,117)
	(£1,477,034)	(₽5,104,784)	(₽14,152,065)



# CONSOLIDATED STATEMENTS OF CHANGES IN EQUITY FOR THE YEARS ENDED DECEMBER 31, 2022, 2021 AND 2020 (Amounts in Thousands)

					Attributal	ole to Equity Holde	rs of the Parent C	ompany				_	
				Treasury									
				Shares									
			8	and Philippine									
				Depository	Eachanas	Fair Value	Remeasure- ment Gain						
	Capital Stock	(Note 22)		Receipts Convertible to	Exchange	Reserves on Financial	(Loss) on		Retained Ea	rnings (Note 22)		Noncontrolling	
—		<u></u>	Additional		Translation of		Defined Benefit	Share-based		8.	-	Interests	
			Paid-in	Shares	Foreign	At FVOCI	Plan - Net	Payment				(Notes 17	
	Common	Preferred	Capital	(Note 22)	Operations	(Note 13)	(Note 30)	•	Appropriated	Unappropriated	Total	and 20)	Total Equity
At December 31, 2021	₽872,124	₽200,000	₽4,745,399	( <b>P1,638,719</b> )	₽207,219	₽77,869	₽-	₽-	₽-	₽8,691,759	₽13,155,651	(₽1,061,584)	₽12,094,067
Net loss	_	_	-	-	_	_	_	-	-	(2,459,841)	(2,459,841)	(176,107)	(2,635,948)
Other comprehensive income	-	-	-	-	647,012	3,599	617,237	-	-	-	1,267,848	(108,934)	1,158,914
Total comprehensive income (loss)	-	-	-	-	647,012	3,599	617,237	-	-	(2,459,841)	(1,191,993)	(285,041)	(1,477,034)
Remeasurement gain on defined benefit plan transferred													
to retained earnings	_	-	-	-	-	-	(617,237)	-	-	617,237	-	-	-
Sale of treasury shares (Note 22)	-	-	(594,551)	1,094,551	-	-	-	-	-	-	500,000	-	500,000
Transfer of fair value reserves on financial assets at													
FVOCI	-	-	-	-	-	(6,100)	-	-	-	6,100	-	-	-
Others (Note 22)	27,683	-	277,952	-	-	-	-	(264)	-	-	305,371	-	305,371
At December 31, 2022	<b>₽899,807</b>	₽200,000	₽4,428,800	(₽544,168)	₽854,231	₽75,368	₽	(264)	₽	₽6,855,255	₽12,769,029	(₽1,346,625)	₽11,422,404

				Attribut	able to Equity Hold	ers of the Parent Cor	npany				_	
				Treasury								
				Shares								
				and Philippine			Remeasure-					
				Depository	Exchange	Fair Value	ment Gain					
	Capital Sto	ck (Note 22)	Additional		Differences in Translation of	Reserves on Financial Assets I	(Loss) on Defined Benefit	Retained Ear	nings (Note 22)		Noncontrolling Interests	
				Common Shares	Foreign	At FVOCI	Plan - Net			-	(Notes 17	
	Common	Preferred	Capital	(Note 22)	Operations	(Note 13)	(Note 30)	Appropriated	Unappropriated	Total	and 20)	Total Equity
At December 31, 2020	₽872,124	₽200,000	₽4,745,399	(₽1,638,719)	₽244,980	₽71,712	₽-	₽16,200,000	(₽2,405,357)	₽18,290,139	(₽1,091,288)	₽17,198,851
Net loss	-	-	-	-	-	-	-	-	(5,638,992)	(5,638,992)	(31,391)	(5,670,383)
Other comprehensive income	_	-	-	_	(37,761)	452,425	89,840	-	-	504,504	61,095	565,599
Total comprehensive income (loss)	-	_	-	-	(37,761)	452,425	89,840	-	(5,638,992)	(5,134,488)	29,704	(5,104,784)
Remeasurement gain on defined benefit plan transferred	-	-	-	-	-	-						
to retained earnings							(89,840)	-	89,840	-	-	-
Reversal of appropriation of retained earnings	-	-	-	-	-	-	-	(16,200,000)	16,200,000	-	-	-
Transfer of fair value reserves on financial assets at												
FVOCI	-	-	-	-	-	(446,268)	-	-	446,268	-	-	-
At December 31, 2021	₽872,124	₽200,000	₽4,745,399	(₽1,638,719)	₽207,219	₽77,869	₽_	₽-	₽8,691,759	₽13,155,651	(1,061,584)	₽12,094,067



	Attributable to Equity Holders of the Parent Company								_			
				Treasury								
				Shares								
				and Philippine			Remeasure-					
				Depository	Exchange	Fair Value	ment Gain					
	Comital Sta	alt (Nata 22)		1	Differences in	Reserves on	(Loss) on	Datained For	nings (Nata 22)		Noncontrolling	
—	Capital Sto	ock (Note 22)		Convertible to	Translation of F		efined Benefit -	Retained Earnings (Note 22)		-	Interests	
			Paid-in (	Common Shares	Foreign	At FVOCI	Plan - Net				(Notes 17	
	Common	Preferred	Capital	(Note 22)	Operations	(Note 13)	(Note 30)	Appropriated	Unappropriated	Total	and 20)	Total Equity
At December 31, 2019	₽872,124	₽200,000	₽4,745,399	(₽1,638,719)	₽550,689	₽172,920	₽-	₽16,200,000	₽10,914,963	₽32,017,376	(₽926,171)	₽31,091,205
Net loss	-	-	-	-	-	-	-	-	(13,456,161)	(13,456,161)	(74,655)	(13,530,816)
Other comprehensive income (loss)	-	-	-	-	(305,709)	34,462	(259,540)	-	-	(530,787)	(90,462)	(621,249)
Total comprehensive income (loss)	-	-	-	-	(305,709)	34,462	(259,540)	-	(13,456,161)	(13,986,948)	(165,117)	(14,152,065)
Remeasurement loss on defined benefit plan transferred	-	-	-	-								
to retained earnings					-	-	259,540	-	(259,540)	-	-	-
Transfer of fair value reserves on financial assets at												
FVOCI	-	-	-	-	-	(135,670)	-	-	135,670	-	-	-
Others	-	-	-	-	-	-	-	-	259,711	259,711	-	259,711
At December 31, 2020	₽872,124	₽200,000	₽4,745,399	(₽1,638,719)	₽244,980	₽71,712	₽-	₽16,200,000	(₽2,405,357)	₽18,290,139	(₽1,091,288)	₽17,198,851



# CONSOLIDATED STATEMENTS OF CASH FLOWS

(Amounts in Thousands)

	Years Ended December 31					
	2022	2021	2020			
CASH FLOWS FROM OPERATING ACTIVITIES						
Loss before income tax	(₽2,297,026)	(₽5,234,161)	(₽13,478,545)			
Adjustments to reconcile loss before income tax to net cash	(=2,2)7,020)	(=3,23=,101)	(=13,=70,3=3)			
flows:						
Depreciation and amortization						
(Notes 10, 11, 25, 26 and 27)	3,121,495	3,425,454	3,591,768			
Impairment loss (Notes 10, 12, 14, 16 and 27)	48,376	118,309	699,692			
Amortization of:	40,570	110,507	077,072			
Program rights and other intangibles (Note 12)	896,590	1,118,188	2,130,841			
Debt issue costs (Note 28)	20,496	1,110,100	2,130,841 20,831			
Deferred charges (Note 26)	20,470	17,874	20,831			
Interest expense (Note 28)		1,149,831	1,180,429			
Gain on sale of noncurrent assets held for sale	1,101,000	1,149,031	1,160,429			
(Notes 28 and 31)	(2 055 578)					
	(2,055,578)	—	—			
Loss (gain) on sale of property and equipment (Notes 10 and 28)	(175 105)	$(101 \ 101)$	270 510			
	(475,195)	(184,484)	279,519			
Movements in accrued pension obligation and other	(((1 520)	(107.004)	570 216			
employee benefits (Note 30)	(661,530)	(107,994)	572,316			
Loss on extinguishment of program rights (Note 12)	- 1 49 2 40	80,019	-			
Net unrealized foreign exchange loss (gain)	148,349	(31,683)	(99,092)			
Equity in net losses (income) of associates and joint	( <b>290</b> )	0.607	17 621			
ventures (Note 14)	(286) (12 740)	9,607	47,634			
Interest income (Notes 6)	(12,740)	(8,515)	(201,101)			
Dividend income (Note 13)	-	(7,245)	(7,862)			
Working capital changes:						
Decrease (increase) in: Trade and other receivables	1 407 279	200 494	1 072 506			
Inventories	1,497,378	399,484	4,873,586			
	122,128	55,876	150,545			
Other current assets	136,355	(585,052)	959,204			
Increase (decrease) in:	007 553	1 445 026	(2 150 501)			
Trade and other payables	882,553	1,445,026	(3,158,581)			
Other noncurrent liabilities	194,665	(128,710) 98,995	(220,967) (147,760)			
Obligations for program rights Contract liabilities	( <b>98,383</b> ) ( <b>411,004</b> )		,			
	(411,094)	9,066	(270,714)			
Net cash generated from (used in) operations	2,158,439	1,639,904	(3,078,238)			
Income taxes paid	(355,405)	(172,213)	(623,113)			
Net cash provided by (used in) operating activities	1,803,034	1,467,691	(3,701,351)			
CASH FLOWS FROM INVESTING ACTIVITIES						
Payments for additions to:						
Property and equipment (Notes 5 and 10)	(2,395,643)	(3,388,712)	(3,039,097)			
Goodwill, program rights and other intangible assets	(_,c>,c,c,c,c)	(0,000,712)	(0,00),0)))			
(Notes 12 and 36)	(234,243)	(505,944)	(857,983)			
Decrease (increase) in short-term investments	(237)	862	6,987,015			
Proceeds from sale of:	(=01)	002	0,207,015			
Property and equipment and noncurrent						
assets held for sale (Notes 10 and 31)	3,743,310	555,477	645,198			
FVOCI (Note 13)	7,000	472,613	235,742			
	7,000	7/2,015	233,142			

(Forward)



	Years Ended December 31			
	2022	2021	2020	
Interest received	₽14,466	₽10,603	₽373,394	
Decrease (increase) in other noncurrent assets	(620,658)	89,489	182,213	
Return of investment in a joint venture (Note 14)	_	_	182,000	
Net cash provided by (used in) investing activities	513,995	(2,765,612)	4,708,482	
CASH FLOWS FROM FINANCING ACTIVITIES				
Payments of:				
Long-term debt (Notes 18 and 36)	(2,548,036)	(1,461,938)	(4,560,130)	
Interest (Note 36)	(1,135,848)	(1,116,002)	(1,205,551)	
Principal portion of lease liabilities (Note 32)	(226,503)	(284,948)	(255,131)	
Proceeds from sale of treasury shares	500,000	_	_	
Decrease in (additions to) restricted cash (Note 15)	473,509	75,103	(695,471)	
Proceeds from availment of long-term debt (Note 36)	-	200,403	_	
Net cash used in financing activities (Note 36)	(2,936,878)	(2,587,382)	(6,716,283)	
EFFECTS OF EXCHANGE RATE CHANGES				
AND TRANSLATION ADJUSTMENTS				
ON CASH AND CASH EQUIVALENTS	16,723	(4,445)	(31,039)	
NET DECREASE IN CASH AND CASH EQUIVALENTS	(603,126)	(3,889,748)	(5,740,191)	
CASH AND CASH EQUIVALENTS AT BEGINNING OF				
YEAR	2,539,978	6,429,726	12,169,917	
CASH AND CASH EQUIVALENTSAT END OF YEAR				
(Note 6)	₽1,936,852	₽2,539,978	₽6,429,726	

See accompanying Notes to Consolidated Financial Statements.



# ABS-CBN CORPORATION AND SUBSIDIARIES

NOTES TO CONSOLIDATED FINANCIAL STATEMENTS (Amounts in Thousands Unless Otherwise Specified)

# 1. Corporate Information, Status of Operations and Authorization for Issuance of the Consolidated Financial Statements

ABS-CBN Corporation ("ABS-CBN" or "Parent Company") was incorporated in the Philippines on July 11, 1946. On July 27, 1994, the Philippine Securities and Exchange Commission ("SEC") approved the extension of the corporate term of the Parent Company for another 50 years. The Parent Company's core business is television and radio broadcasting. Its subsidiaries and associates are involved in the following related businesses: cable and television distribution and movie production, audio recording and distribution, video/audio post-production and film distribution. Other activities of the subsidiaries include merchandising and internet services. The Parent Company was a holder of a legislative franchise to construct, install, operate and maintain, for commercial purposes and in the public interest, radio and television broadcasting stations in the Philippines until May 4, 2020. On July 10, 2020, the House Committee on Legislative Franchises (regular and ex-officio members) voted to adopt a resolution denying the franchise application of the Parent Company (the "Resolution").

ABS-CBN and Subsidiaries (collectively referred to as "the Group") incurred net losses of  $\mathbb{P}2.6$  billion,  $\mathbb{P}5.7$  billion and P13.5 billion for the years ended December 31, 2022, 2021 and 2020, respectively. The Group's current liabilities exceeded its current assets by  $\mathbb{P}2.7$  billion and  $\mathbb{P}0.9$  billion as of December 31, 2022 and 2021, respectively. Moreover, the Parent Company is required to maintain certain financial ratios and the effectivity of the standstill provision in the Parent Company's Omnibus Intercreditor and Security Agreement with its lenders will expire on June 30, 2023 (the "Long Stop date") (refer to Note 18). These conditions indicate that a material uncertainty exists that may cast significant doubt on the Group's ability to continue as a going concern and, therefore, the Group may not be able to realize its assets and discharge its liabilities in the normal course of business.

The Group continues to explore and pursue other business relationships with local and foreign entities to ensure the maximum exposure and monetization of its content assets. To continue to be of service to "The Filipino People", the Parent Company launched its Kapamilya Channel on cable TV, and subsequently, its digital streaming channel "Kapamilya Online Live" on August 2020. The Parent Company also partnered with broadcasting companies for a wider reach by providing content. On October 2020, the Parent Company secured a content supply agreement with Zoe Broadcasting that allowed ABS-CBN's programs to be shown on Channel A2Z. In January 2021, some ABS-CBN shows also began airing on select time slots on TV5. Other partnerships include content supply agreements on Pinoy Interactive Entertainment (PIE) channel with Kroma Entertainment and BEAM. These initiatives generated revenue amounting to P6.4 billion in advertising revenue in 2022.

In addition, the Group also began ramping up content sales and licensing of its contents to both domestic and international clients – a roster that includes TV5, GMA Network, AMBS, Netflix, Viu, iQiyi, WeTV, where the Company distributed over 381 titles to various territories in Asia, Africa, Middle East and Europe as well as over-the-top platforms generating P1.3 billion in revenue in 2022.

Management assessed that the Group will be able to maintain its positive cash position and settle its liabilities as they fall due within the next 12 months through management's plans on future actions as discussed in Note 3.

Lopez Inc., a Philippine entity, has 56% economic interest in the Parent Company, with 79% voting rights. Lopez, Inc. is the ultimate parent company.



The common shares of ABS-CBN were listed beginning July 8, 1992 and have been traded in the Philippine Stock Exchange (PSE) since then.

The registered office address of the Parent Company is ABS-CBN Broadcast Center, Sgt. Esguerra Avenue corner Mother Ignacia St., Quezon City.

The accompanying consolidated financial statements were approved and authorized for issuance by the Board of Directors (BOD) of the Parent Company on March 14, 2023.

# 2. Summary of Significant Accounting and Financial Reporting Policies

#### **Basis of Preparation**

The consolidated financial statements of the Group have been prepared on a historical cost basis, except for investments in equity shares and club shares which have been measured at fair value. The consolidated financial statements are presented in Philippine peso, which is the Parent Company's functional and presentation currency. All values are rounded to the nearest thousand, except for number of shares, per share amounts and when otherwise indicated.

# Statement of Compliance

The consolidated financial statements of the Group were prepared in compliance with Philippine Financial Reporting Standards (PFRSs).

# Changes in Accounting Policies and Disclosures

Several amendments and interpretations apply for the first time in 2022, but do not have an impact on the consolidated financial statements of the Group, unless otherwise indicated. The Group has not early adopted any standards, interpretations or amendments that have been issued but are not yet effective.

• Amendments to PFRS 3, Reference to the Conceptual Framework

The amendments are intended to replace a reference to the Framework for the Preparation and Presentation of Financial Statements, issued in 1989, with a reference to the Conceptual Framework for Financial Reporting issued in March 2018 without significantly changing its requirements. The amendments added an exception to the recognition principle of PFRS 3, *Business Combinations* to avoid the issue of potential 'day 2' gains or losses arising for liabilities and contingent liabilities that would be within the scope of PAS 37, *Provisions, Contingent Liabilities and Contingent Assets* or Philippine-IFRIC 21, *Levies*, if incurred separately.

At the same time, the amendments add a new paragraph to PFRS 3 to clarify that contingent assets do not qualify for recognition at the acquisition date.

The Group adopted the amendments beginning January 1, 2022. These amendments have no impact on the Group's consolidated financial statements.

• Amendments to PAS 16, Property, Plant and Equipment

The amendments prohibit entities deducting from the cost of an item of property, plant and equipment, any proceeds from selling items produced while bringing that asset to the location and condition necessary for it to be capable of operating in the manner intended by management. Instead, an entity recognizes the proceeds from selling such items, and the costs of producing those items, in profit or loss.



The Group adopted the amendments beginning January 1, 2022. These amendments have no impact on the Group's consolidated financial statements.

• Amendments to PAS 37, Onerous Contracts – Costs of Fulfilling a Contract

The amendments specify which costs an entity needs to include when assessing whether a contract is onerous or loss-making. The amendments apply a "directly related cost approach". The costs that relate directly to a contract to provide goods or services include both incremental costs and an allocation of costs directly related to contract activities. General and administrative costs do not relate directly to a contract and are excluded unless they are explicitly chargeable to the counterparty under the contract.

The Group adopted the amendments beginning January 1, 2022. These amendments have no impact on the Group's consolidated financial statements

- Annual Improvements to PFRSs 2018-2020 Cycle
  - Amendments to PFRS 1, *First-time Adoption of Philippines Financial Reporting Standards, Subsidiary as a first-time adopter*

The amendment permits a subsidiary that elects to apply paragraph D16(a) of PFRS 1 to measure cumulative translation differences using the amounts reported in the parent's consolidated financial statements, based on the parent's date of transition to PFRS, if no adjustments were made for consolidation procedures and for the effects of the business combination in which the parent acquired the subsidiary. This amendment is also applied to an associate or joint venture that elects to apply paragraph D16(a) of PFRS 1.

• Amendments to PFRS 9, *Financial Instruments, Fees in the '10 per cent' test for derecognition of financial liabilities* 

The amendment clarifies the fees that an entity includes when assessing whether the terms of a new or modified financial liability are substantially different from the terms of the original financial liability. These fees include only those paid or received between the borrower and the lender, including fees paid or received by either the borrower or lender on the other's behalf.

o Amendments to PAS 41, Agriculture, Taxation in fair value measurements

The amendment removes the requirement in paragraph 22 of PAS 41 that entities exclude cash flows for taxation when measuring the fair value of assets within the scope of PAS 41.

The Group adopted the amendments beginning January 1, 2022. These amendments have no impact on the Group's consolidated financial statements.



<u>Basis of Consolidation and Noncontrolling Interests</u> The consolidated financial statements include the financial statements of the Parent Company and its subsidiaries.

# The following is a list of the subsidiaries as at December 31, 2022 and 2021:

	Place of		Functional	Effective Intere	>cf
Company	Incorporation	Principal Activities	Currency	2022	2021
Content Production and Distribution	meorporation	Timeipai rieuvides	Currency	2022	2021
Global:					
ABS-CBN Global Ltd. (ABS-CBN Global) <sup>(a) (j)</sup>	Cayman Islands	Holding company	United States dollar (USD)	100.0	100.0
ABS-CBN Europe Ltd. (ABS-CBN Europe) <sup>(b)(c) (j) (dd)</sup>	United Kingdom	Cable and satellite programming services	Great Britain pound (GBP)	100.0	100.0
ABS-CBN Japan, Inc. (ABS- CBN Japan) <sup>(d) (j)</sup>	Japan	Cable and satellite programming services	Japanese yen (JPY)	100.0	100.0
ABS-CBN Middle East FZ-LLC (ABS-CBN Middle East) <sup>(b) (j)</sup>	Dubai, UAE	Cable and satellite programming services	United Arab Emirates dirham (AED)	100.0	100.0
ABS-CBN Global Hungary Kft. (ABS-CBN Hungary) <sup>(j)</sup>	Budapest, Hungary	Holding company	USD	100.0	100.0
Makati Kft. <sup>(j)</sup>	Budapest, Hungary	Holding company	USD	100.0	100.0
ABS-CBN International, Inc. (ABS-CBN International) <sup>(j) (n)</sup>	California, USA	Cable and satellite programming services	USD	100.0	100.0
ABS-CBN Australia Pty. Ltd. (ABS-CBN Australia) <sup>(j) (k)</sup>	Victoria, Australia	Cable and satellite programming services	Australian dollar (AUD)	100.0	100.0
ABS-CBN Canada, ULC (ABS-CBN Canada) <sup>(j) (k)</sup>	Canada	Cable and satellite programming services	Canadian dollar (CAD)	100.0	100.0
ABS-CBN Telecom North America, Inc. <sup>(j) (k)</sup>	California, USA	Telecommunications	USD	100.0	100.0
Films and Music:					
ABS-CBN Film Productions, Inc. (ABS-CBN Films)	Philippines	Movie production	Philippine peso	100.0	100.0
Cinescreen, Inc. (Cinescreen) <sup>(f)</sup>	Philippines	Theater operator	Philippine peso	100.0	100.0
Narrowcast					
Creative Programs, Inc. (CPI) <sup>(v)</sup>	Philippines	Content development, publishing and programming services	Philippine peso	100.0	100.0
Others:		100			
ABS-CBN Europe Remittance Inc. <sup>(d) (j) (y) (∞)</sup>	United Kingdom	Services - money remittance	GBP	100.0	100.0
E-Money Plus, Inc. <sup>(b)</sup>	Philippines	Services - money remittance	Philippine peso	100.0	100.0
ABS-CBN Global Remittance Inc. <sup>(j) (k) (y)</sup>	California, USA	Services - money remittance	USD	100.0	100.0
ABS-CBN Canada Remittance Inc. <sup>(j) (n) (y)</sup>	Canada	Services - money remittance	CAD	100.0	100.0
ABS-CBN Center for Communication Arts, Inc. <sup>(e)</sup>	Philippines	Educational/training	Philippine peso	100.0	100.0
ABS-CBN Global Cargo Corporation <sup>(t)</sup>	Philippines	Non-vessel operations common carrier	Philippine peso	100.0	100.0
ABS-CBN Integrated and Strategic Property Holdings, Inc.	Philippines	Real estate	Philippine peso	100.0	100.0
ABS-CBN Shared Service Center PTE. Ltd. <sup>(j) (m)</sup>	Singapore	Services - support	Singapore dollar (SGD)	100.0	100.0
Professional Services for Television & Radio, Inc.	Philippines	Services - production	Philippine peso	100.0	100.0
Grassfed Corporation	Philippines	Services - livestock	Philippine peso	100.0	100.0
Probabilistic Insights, Inc. (aa)	Philippines	Services - support	Philippine peso	100.0	100.0
Rosetta Holdings Corporation (RHC)	Philippines	Holding company	Philippine peso	100.0	100.0
Callirrhoe, Inc.	Philippines	Holding company	Philippine peso	100.0	100.0
Eukelade Holding Corporation	Philippines	Holding company	Philippine peso	100.0	100.0
Sarimanok News Network, Inc.	Philippines	Content development and	Philippine peso	100.0	100.0
The Big Dipper Digital Content & Design Inc. (Big Dipper)	, Philippines	programming services Digital film archiving and central library, content licensing and transmission	Philippine peso	100.0	100.0

(Forward)



	Place of		Functional	Effective Inte	rest
Company	Incorporation	Principal Activities	Currency	2022	2021
The Chosen Bun, Inc. (Chosen Bun) <sup>(z)</sup>	Philippines	Services - restaurant and food	Philippine peso	100.0	100.0
TV Food Chefs, Inc. (bb)	Philippines	Services - restaurant and food	Philippine peso	100.0	100.0
iConnect Convergence, Inc.	Philippines	Service - call center	Philippine peso	100.0	100.0
ABS-CBN Studios, Inc.	Philippines	Production facility	Philippine peso	100.0	100.0
Medianow Strategies, Inc. (Medianow) <sup>(x)</sup>	Philippines	Marketing, sales and advertising	Philippine peso	79.7	79.7
Sapientis Holdings Corporation (Sapientis	) Philippines	Holding company	Philippine peso	100.0	100.0
Columbus Technologies, Inc. (CTI) <sup>(q)</sup>	Philippines	Holding company	Philippine peso	70.0	70.0
ABS-CBN Convergence, Inc, (ABS-C) <sup>(q)</sup>	Philippines	Telecommunication	Philippine peso	69.3	69.3
ABS-CBN Theme Parks and Resorts Holdings, Inc. (ABS-CBN Theme Parks)	Philippines	Holding company	Philippine peso	100.0	100.0
ABS-CBN Themed Experiences, Inc. (ABS-CBN Themed Experiences) <sup>(u)(bb</sup>	Philippines	Management of locations	Philippine peso	100.0	100.0
Play Innovations, Inc. (PII) <sup>(g) (bb)</sup>	Philippines	Theme park	Philippine peso	73.0	73.0
Play Innovations Hungary Kft. (Play Innovations) <sup>(j) (g)</sup>	Budapest, Hungary	Theme park	USD	73.0	73.0
Cable and Broadband					
Sky Vision Corporation (Sky Vision) (w) (see Note 4)	Philippines	Holding Company	Philippine peso	75.0	75.0
Sky Cable Corporation (Sky Cable) <sup>(w)</sup> (see Note 4)	Philippines	Cable television services	Philippine peso	59.4	59.4
Bisaya Cable Television Network, Inc. <sup>(h) (i) (w)</sup>	Philippines	Cable television services	Philippine peso	59.4	59.4
Bright Moon Cable Networks, Inc.(h) (w)	Philippines	Cable television services	Philippine peso	59.4	59.4
Cavite Cable Corporation <sup>(h) (w)</sup>	Philippines	Cable television services	Philippine peso	59.4	59.4
Cepsil Consultancy and Management Corporation <sup>(h) (w)</sup>	Philippines	Cable television services	Philippine peso	59.4	59.4
Davao Cableworld Network, Inc. <sup>(h) (o) (w)</sup>	Philippines	Cable television services	Philippine peso	59.4	59.4
HM Cable Networks, Inc. <sup>(h) (w)</sup>	Philippines	Cable television services	Philippine peso	59.4	59.4
HM CATV, Inc. <sup>(h) (w)</sup>	Philippines	Cable television services	Philippine peso	59.4	59.4
Hotel Interactive Systems, Inc. <sup>(h) (w)</sup>	Philippines	Cable television services	Philippine peso	59.4	59.4
Isla Cable TV, Inc. <sup>(h) (w)</sup>	Philippines	Cable television services	Philippine peso	59.4	59.4
Moonsat Cable Television, Inc.(h) (o) (w)	Philippines	Cable television services	Philippine peso	59.4	59.4
Pilipino Cable Corporation (PCC) <sup>(h) (w)</sup>	Philippines	Cable television services	Philippine peso	59.4	59.4
Satellite Cable TV, Inc. <sup>(h) (w)</sup>	Philippines	Cable television services	Philippine peso	59.4	59.4
Sun Cable Holdings, Incorporated (SCHI) <sup>(h) (w)</sup>	Philippines	Holding company	Philippine peso	59.4	59.4
Sun Cable Systems Davao, Inc.(h) (i) (w)	Philippines	Cable television services	Philippine peso	59.4	59.4
Sunvision Cable, Inc. <sup>(h) (w)</sup>	Philippines	Cable television services	Philippine peso	59.4	59.4
Tarlac Cable Television Network, Inc.(h) (w	<sup>)</sup> Philippines	Cable television services	Philippine peso	59.4	59.4
Telemondial Holdings, Inc. <sup>(h) (i) (w)</sup>	Philippines	Holding company	Philippine peso	59.4	59.4
JMY Advantage Corporation <sup>(h) (w)</sup>	Philippines	Cable television services	Philippine peso	56.4	56.4
Cebu Cable Television, Inc. <sup>(h) (o) (p) (w)</sup>	Philippines	Cable television services	Philippine peso	57.4	57.4
Suburban Cable Network, Inc. <sup>(h) (w)</sup>	Philippines	Cable television services	Philippine peso	54.9	54.9
Pacific CATV, Inc. (Pacific) <sup>(h) (o) (w)</sup>	Philippines	Cable television services	Philippine peso	58.0	58.0
First Ilocandia CATV, Inc. <sup>(h) (o) (w)</sup>	Philippines	Cable television services	Philippine peso	54.9	54.9
Mactan CATV Network, Inc. <sup>(h) (o) (p) (w)</sup>	Philippines	Cable television services	Philippine peso	56.6	56.6
Discovery Mactan Cable, Inc. <sup>(h) (s) (w)</sup>	Philippines	Cable television services	Philippine peso	41.6	41.6
Home-Lipa Cable, Inc. <sup>(h) (s) (w)</sup>	Philippines	Cable television services	Philippine peso	35.6	35.6

<sup>(a)</sup> With branches in the Philippines and Taiwan

(b) Through ABS-CBN Global

(c) With branches in Italy and Spain
 (d) Subsidiary of ABS-CBN Europe

 (e) Nonstock ownership interest
 (f) On June 5, 2017, the SEC approved the incorporation of Cinescreen. Cinescreen was established primarily to own, acquire, establish, lease, maintain, operate, manage, control, promote, advertise, undertake and carry on the business of theatres, movie houses and places of public amusement and entertainment.

(g) Through ABS-CBN Theme Parks (h) Through Sky Cable

(i) Subsidiary of SCHI

(i) Considered as foreign subsidiary
 (k) Subsidiary of ABS-CBN International

(*l*) With a branch in Luxembourg

<sup>(m)</sup> With a regional operating headquarters in the Philippines

<sup>(n)</sup> Through ABS-CBN Hungary



- <sup>(o)</sup> Subsidiary of PCC
- <sup>(p)</sup> Through Pacific
- (q) Through Sapientis
- <sup>(r)</sup> With branch in Korea
- $^{(s)}$  A subsidiary of Sky Cable where Sky Cable effectively owns more than 50% interest
- (t) In liquidation
- (u) On July 7, 2017, the SEC approved the incorporation of ABS-CBN Themed Experiences. ABS-CBN Themed Experiences was established primarily to design, build, develop, manage, operate and maintain theme and amusement parks, hotels, restaurants, coffee shops, refreshment parlors and other attractions and facilities.
- (v) On September 18, 2018, the SEC approved the merger of CPI and ABS-CBN Publishing with the former being the surviving entity.
   (w) In 2012, ABS-CBN acquired additional interest in Sky Vision increasing its economic interest to 24.8%. On the same year, Lopez, Inc. also executed a proxy in favor of ABS-CBN assigning its voting rights in Sky Vision. As a result, ABS-CBN has a voting interest of 75% in Sky Vision since 2012. Sky Vision is the holding company of Sky Cable, where ABS-CBN has an economic interest of 57.4% in 2014. In 2015, ABS-CBN purchased additional shares in Sky Vision increasing its economic interest on Sky Vision and Sky Cable to 75% and 59.4%, respectively.
- (x) In 2014, CPI and Sky Cable entered into an agreement to form a joint venture company. Medianow, which was incorporated on August 22, 2014, is 78.7% effectively owned by the Group in 2014. As a result of the acquisition of additional interest in Sky Vision, economic interest on Medianow increased to 79.7% in 2015.
- <sup>(y)</sup> On June 30, 2018, ABS-CBN Europe Remittance Inc., ABS-CBN Global Remittance Inc. and ABS-CBN Canada Remittance Inc. ceased operations.
- (z) On March 12, 2019, the SEC approved the incorporation of Chosen Bun. Chose Bun was established primarily to raise, process, manufacture and package all kinds of food products; to establish, operate, manage and maintain restaurants, coffee shops, and refreshments parlors; to serve and cater foods, drinks, refreshments and other food or commodities.
- (aa) On June 18, 2019, the SEC approved the incorporation of Probabilistic Insights, Inc. Probabilistic Insights, Inc. was established primarily to provide software products and data science services including but not limited to management consulting, marketing services such as direct marketing, database marketing, workshop facilitation and marketing training.

<sup>(bb)</sup>The Group decided to wind-down its food and beverage and experience operations in July 2020.

(cc) On December 21, 2021, ABS-CBN Europe Remittance Inc closed.

<sup>(dd)</sup>In April 2022 and July 2021, ABS-CBN Europe closed its branches in Italy and Spain, respectively.

The Group controls an investee if and only if the Group has:

- Power over the investee (i.e., existing rights that give it the current ability to direct the relevant activities of the investee),
- Exposure, or rights, to variable returns from its involvement with the investee, and
- The ability to use its power over the investee to affect its returns.

When the Group has less than a majority of the voting or similar rights of an investee, the Group considers all relevant facts and circumstances in assessing whether it has power over an investee, including:

- The contractual arrangement with the other vote holders of the investee,
- Rights arising from other contractual arrangements,
- The Group's voting rights and potential voting rights.

The Group re-assesses whether or not it controls an investee if facts and circumstances indicate that there are changes to one or more of the three elements of control. Consolidation of a subsidiary begins when the Group obtains control over the subsidiary and ceases when the Group loses control of the subsidiary. Assets, liabilities, income and expenses of a subsidiary acquired or disposed during the year are included in the consolidated financial statements from the date the Group gains control until the date the Group ceases to control the subsidiary.

The financial statements of the subsidiaries are prepared for the same reporting year as the Parent Company, using consistent accounting policies. All significant intra-group balances, transactions, income and expenses and profits and losses are eliminated in full during consolidation.

Noncontrolling interests represent the portion of profit or loss and net assets not held by the Parent Company and are presented separately from equity attributable to equity holders of the Parent Company in the consolidated financial statements. This includes the equity interests in Sky Vision, Sky Cable and its subsidiaries, subsidiaries of Sapientis, ABS-CBN Theme Parks and Medianow.



A change in the ownership interest of a subsidiary, without a loss of control, is considered as an acquisition or disposal of noncontrolling interest and accounted for as an equity transaction. The difference between the amount by which the noncontrolling interest is adjusted and the fair value of the consideration paid or received is recorded directly in equity.

If the Group loses control over a subsidiary, it:

- Derecognizes the assets (including goodwill) and liabilities of the subsidiary
- Derecognizes the carrying amount of any noncontrolling interest
- Derecognizes the cumulative translation differences recorded in equity
- Recognizes the fair value of the consideration received
- Recognizes the fair value of any investment retained
- Recognizes any surplus or deficit in profit or loss
- Reclassifies the parent's share of components previously recognized in OCI to profit or loss or retained earnings, as appropriate

Profit or loss and each component of OCI are attributed to the equity holders of the Parent Company and to the noncontrolling interests, even if this results in the noncontrolling interests having a deficit balance.

#### **Business Combination and Goodwill**

Business combinations are accounted for using the acquisition method. The cost of an acquisition is measured as the aggregate of the consideration transferred, measured at acquisition date fair value and the amount of any noncontrolling interest in the acquiree. For each business combination, the acquirer measures the noncontrolling interest in the acquiree either at fair value or at the proportionate share of the acquiree's identifiable net assets. Acquisition-related costs incurred are expensed and included in administrative expenses.

When the Group acquires a business, it assesses the financial assets and liabilities assumed for appropriate classification and designation in accordance with the contractual terms, economic circumstances and pertinent conditions as at the acquisition date. This includes the separation of embedded derivatives in host contracts by the acquiree.

If the business combination is achieved in stages, the acquisition date fair value of the acquirer's previously held equity interest in the acquiree is remeasured to fair value at the acquisition date through profit or loss. It is then considered in the determination of goodwill.

Any contingent consideration to be transferred by the acquirer will be recognized at fair value at the acquisition date. Subsequent changes to the fair value of the contingent consideration which is deemed to be an asset or liability, will be recognized in profit or loss. If the contingent consideration is classified as equity, it should not be remeasured until it is finally settled within equity.

Goodwill acquired in a business combination is initially measured at cost being the excess of the cost of business combination over the interest in the net fair value of the acquiree's identifiable assets, liabilities and contingent liabilities. If the fair value of the net assets acquired is in excess of the aggregate consideration transferred, the Group re-assesses whether it has correctly identified all of the assets acquired and all of the liabilities assumed and reviews the procedures used to measure the amounts to be recognized at the acquisition date. If the reassessment still results in an excess of the fair value of net assets acquired over the aggregate consideration transferred, then the gain is recognized in the consolidated statement of income.



If the initial accounting for business combination can be determined only provisionally by the end of the period by which the combination is effected because either the fair value to be assigned to the acquiree's identifiable assets, liabilities or contingent liabilities or the cost of the combination can be determined only provisionally, the Group accounts for the combination using provisional values. Adjustment to these provisional values as a result of completing the initial accounting shall be made within 12 months from the acquisition date. The carrying amount of an identifiable asset, liability, or contingent liability that is recognized from that date and goodwill or any gain recognized shall be adjusted from the acquisition date by the amount equal to the adjustment to the fair value at the acquisition date of the identifiable asset, liability or contingent liability being recognized or adjusted.

After initial recognition, goodwill is measured at cost less any accumulated impairment losses. For the purpose of impairment testing, goodwill acquired in a business combination is, from the acquisition date, allocated to each of the Group's cash-generating units that are expected to benefit from the combination, irrespective of whether other assets or liabilities of the acquiree are assigned to those units.

Where goodwill forms part of a cash-generating unit and part of the operation within that unit is disposed of, the goodwill associated with the operation disposed of is included in the carrying amount of the operation when determining the gain or loss on disposal of the operation. Goodwill disposed of in this circumstance is measured based on the relative values of the operation disposed of and the portion of the cash-generating unit retained.

#### Business Combination Involving Entities under Common Control

Where there are business combinations in which all the combining entities within the group are ultimately controlled by the same ultimate parent before and after the business combination and that the control is not transitory ("business combinations under common control"), the Group may account such business combinations under the acquisition method of accounting or pooling of interests method, if the transaction was deemed to have substance from the perspective of the reporting entity. In determining whether the business combination has substance, factors such as the underlying purpose of the business combination and the involvement of parties other than the combining entities such as the noncontrolling interest, shall be considered.

In cases where the business combination has no substance, the Group shall account for the transaction similar to a pooling of interests. The assets and liabilities of the acquired entities and that of the Group are reflected at their carrying values. The difference in the amount recognized and the fair value of the consideration given, is accounted for as an equity transaction, i.e., as either a contribution or distribution of equity. Further, when a subsidiary is disposed in a common control transaction, the difference in the amount recognized and the fair value of consideration received is also accounted for as an equity transaction.

#### Foreign Currency Translation and Transaction

*Functional and Presentation Currency.* The consolidated financial statements are presented in Philippine peso, which is the Parent Company's functional and presentation currency. Each entity determines its own functional currency, which is the currency that best reflects the economic substance of the underlying events and circumstances relevant to that entity, and items included in the financial statements of each entity are measured using that functional currency.

The functional currency of all the subsidiaries, except foreign subsidiaries, is the Philippine peso. The functional currencies of the foreign subsidiaries are disclosed under the Basis of Consolidation section. As at financial reporting date, the assets and liabilities of foreign subsidiaries are translated into the presentation currency of the Parent Company (the Philippine peso) at the rate of exchange ruling at financial reporting date and, their statements of income are translated at the weighted



average exchange rates for the year. The exchange differences arising on the translation are taken directly to "Exchange differences on translation of foreign operations" in the OCI and "Exchange differences on translation of foreign operations" account within the equity section of the consolidated statement of financial position. Upon disposal of any of these foreign subsidiaries, the deferred cumulative amount recognized in equity relating to that particular foreign subsidiary will be recognized in the consolidated statement of income. Any goodwill arising on the acquisition of a foreign operation and any fair value adjustments to the carrying amounts of assets and liabilities arising on the acquisition are treated as assets and liabilities of the foreign operation and translated at the spot rate of exchange at the reporting date.

*Foreign Currency-denominated Transactions*. Transactions in foreign currencies are initially recorded in the functional currency exchange rate ruling at the date of the transactions. Monetary assets and liabilities denominated in foreign currencies are retranslated at the functional currency closing exchange rate at financial reporting date.

All differences are taken to the consolidated statement of income. Nonmonetary items that are measured in terms of historical cost in a foreign currency are translated using the exchange rates at the dates of the initial transactions. Nonmonetary items measured at fair value in a foreign currency are translated using the exchange rates at the date when the fair value was determined.

# Fair Value Measurement

The Group measures financial instruments at fair value at each financial reporting date.

Fair value is the estimated price that would be received to sell an asset or paid to transfer a liability in an orderly transaction between market participants at the measurement date. The fair value measurement is based on the presumption that the transaction to sell the asset or transfer the liability takes place either:

- In the principal market for the asset or liability, or
- In the absence of a principal market, in the most advantageous market for the asset or liability.

The principal or the most advantageous market must be accessible by the Group.

The fair value of an asset or a liability is measured using the assumptions that market participants would use when pricing the asset or liability, assuming that market participants act in their economic best interest.

A fair value measurement of a nonfinancial asset takes into account a market participant's ability to generate economic benefits by using the asset in its highest and best use or by selling it to another market participant that would use the asset in its highest and best use.

The Group uses valuation techniques that are appropriate in the circumstances and for which sufficient data are available to measure fair value, maximizing the use of relevant observable inputs and minimizing the use of unobservable inputs.

All assets and liabilities for which fair value is measured or disclosed in the consolidated financial statements are categorized within the fair value hierarchy, described as follows, based on the lowest level input that is significant to the fair value measurement as a whole:

- Level 1: Quoted (unadjusted) market prices in active markets for identical assets or liabilities
- Level 2: Valuation techniques for which the lowest level input that is significant to the fair value measurement is directly or indirectly observable



 Level 3: Valuation techniques for which the lowest level input that is significant to the fair value measurement is unobservable

For assets and liabilities that are recognized in the consolidated financial statements on a recurring basis, the Group determines whether transfers have occurred between levels in the hierarchy by reassessing categorization (based on the lowest level input that is significant to the fair value measurement as a whole) at every financial reporting date.

For the purpose of fair value disclosures, the Group has determined classes of assets and liabilities on the basis of the nature, characteristics and risks of the asset or liability and the level of the fair value hierarchy as explained above.

# Financial Statements Classification

The Group presents assets and liabilities in the consolidated statements of financial position based on current/noncurrent classification. An asset is current when it is:

- Expected to be realized or intended to be sold or consumed in the normal operating cycle;
- Held primarily for the purpose of trading;
- Expected to be realized within twelve months after the financial reporting period; or
- Cash or cash equivalent unless restricted from being exchanged or used to settle a liability for at least twelve months after the financial reporting date.

All other assets are classified as noncurrent.

A liability is current when:

- It is expected to be settled in the normal operating cycle;
- It is held primarily for the purpose of trading;
- It is due to be settled within twelve months after the financial reporting date; or
- There is no unconditional right to defer the settlement of the liability for at least twelve months after the financial reporting date.

All other liabilities are classified as noncurrent.

Deferred tax assets and liabilities are classified as noncurrent assets and liabilities, respectively.

# Cash and Cash Equivalents

Cash includes cash on hand and in banks. Cash equivalents are short-term, highly liquid investments that are readily convertible to known amounts of cash with original maturities of three months or less from dates of acquisitions and that are subject to an insignificant risk of change in value.

#### Short-term Investments

Short-term investments represent investments that are readily convertible to known amounts of cash with original maturities of more than three months to one year.

#### Financial Instruments

*Date of Recognition.* Financial instruments are recognized in the consolidated statement of financial position when the Group becomes a party to the contractual provisions of the instrument. Purchases or sales of financial assets that require delivery of assets within the time frame established by regulation or convention in the marketplace are recognized using trade date accounting. Derivatives are recognized on trade date accounting.



*Day 1 Difference*. Where the transaction price in a non-active market is different from the fair value of other observable current market transactions in the same instrument or based on a valuation technique whose variables include only data from observable market, the Group recognizes the difference between the transaction price and fair value (a Day 1 difference) in the consolidated statement of income. In cases where unobservable data is used, the difference between the transaction price and model value is only recognized in the consolidated statement of income when the inputs become observable or when the instrument is derecognized. For each transaction, the Group determines the appropriate method of recognizing the Day 1 difference amount.

#### Financial Assets

*Initial Recognition and Measurement of Financial Assets*. Financial assets are classified, at initial recognition, and subsequently measured at amortized cost, FVOCI, and fair value through profit or loss (FVTPL).

The classification of financial assets at initial recognition depends on the financial asset's contractual cash flow characteristics and the Group's business model for managing them. With the exception of trade receivables that do not contain a significant financing component or for which the Group has applied the practical expedient, the Group initially measures a financial asset at its fair value plus, in the case of a financial asset not at fair value through profit or loss, transaction costs. Trade receivables that do not contain a significant financing component or for which the Group has applied the practical expedient as a significant financing component or for which the Group has applied the practical expedient are measured at the transaction price determined under PFRS 15, *Revenue from Contracts with Customers*.

In order for a financial asset to be classified and measured at amortized cost or FVOCI, it needs to give rise to cash flows that are 'solely payments of principal and interest (SPPI)' on the principal amount outstanding. This assessment is referred to as the SPPI test and is performed at an instrument level. Financial assets with cashflows that are not SPPI are classified and measured at FVTPL, irrespective of the business model.

The Group's business model for managing financial assets refers to how it manages its financial assets in order to generate cash flows. The business model determines whether cash flows will result from collecting contractual cash flows, selling the financial assets, or both.

*Subsequent Measurement.* For purposes of subsequent measurement, financial assets are classified in four categories: financial assets at amortized cost (debt instruments), financial assets at FVOCI with recycling of cumulative gains and losses (debt instruments), financial assets designated at FVOCI with no recycling of cumulative gains and losses upon derecognition (equity instruments), and financial assets at FVTPL.

- a. *Financial Assets at Amortized Cost (Debt Instruments)*. This category is the most relevant to the Group. The Group measures financial assets at amortized cost if both of the following conditions are met:
  - the financial asset is held within a business model with the objective to hold financial assets in order to collect contractual cash flows; and
  - the contractual terms of the financial asset give rise on specified dates to cash flows that are solely payments of principal and interest on the principal amount outstanding.

Financial assets at amortized cost are subsequently measured using the effective interest (EIR) method and are subject to impairment. Gains and losses are recognized in profit or loss when the asset is derecognized, modified or impaired.



This category includes the Group's cash and cash equivalents, short-term investments, trade and other receivables and deposits (included under "Other noncurrent assets" account).

- b. *Financial Assets at FVOCI (Debt Instruments)*. The Group measures debt instruments at fair value through OCI if both of the following conditions are met:
  - the financial asset is held within a business model with the objective of both holding to collect contractual cash flows and selling; and
  - the contractual terms of the financial asset give rise on specified dates to cash flows that are solely payments of principal and interest on the principal amount outstanding.

For debt instruments at FVOCI, interest income, foreign exchange revaluation and impairment losses or reversals are recognized in the consolidated statement of income and computed in the same manner as for financial assets measured at amortized cost. The remaining fair value changes are recognized in OCI. Upon derecognition, the cumulative fair value change recognized in OCI is recycled to profit or loss.

The Group has no debt instruments at FVOCI as at December 31, 2022 and 2021.

*c. Financial Assets designated at FVOCI (Equity Instruments).* Upon initial recognition, the Group can elect to classify irrevocably its equity investments as equity instruments designated at fair value through OCI when they meet the definition of equity under PAS 32, *Financial Instruments: Presentation* and are not held for trading. The classification is determined on an instrument-by-instrument basis.

Gains and losses on these financial assets are never recycled to profit or loss. Dividends are recognized as other income in the statement of profit or loss when the right of payment has been established, except when the Group benefits from such proceeds as a recovery of part of the cost of the financial asset, in which case, such gains are recorded in OCI. Equity instruments designated at FVOCI are not subject to impairment assessment.

The Group elected to classify irrevocably its listed and non-listed equity investments and investments in club shares under this category.

d. Financial Assets at FVTPL. Financial assets at FVTPL include financial assets held for trading, financial assets designated upon initial recognition at fair value through profit or loss, or financial assets mandatorily required to be measured at fair value. Financial assets are classified as held for trading if they are acquired for the purpose of selling or repurchasing in the near term. Derivatives, including separated embedded derivatives, are also classified as held for trading unless they are designated as effective hedging instruments. Financial assets with cash flows that are not solely payments of principal and interest are classified and measured at fair value through profit or loss, irrespective of the business model. Notwithstanding the criteria for debt instruments to be classified at amortized cost or at fair value through OCI, as described above, debt instruments may be designated at fair value through profit or loss on initial recognition if doing so eliminates, or significantly reduces, an accounting mismatch.

Financial assets at FVTPL are carried in the consolidated statement of financial position at fair value with net changes in fair value recognized in the consolidated statement of income.

This category includes derivative instruments.

The Group has not designated any financial assets at FVTPL as at December 31, 2022 and 2021.



*Embedded Derivatives.* A derivative embedded in a hybrid contract, with a financial liability or nonfinancial host, is separated from the host and accounted for as a separate derivative if: the economic characteristic and risks are not closely related to the host; a separate instrument with the same terms as the embedded derivative would meet the definition of a derivative; and the hybrid contract is not measured at fair value through profit or loss. Embedded derivatives are measured at fair value ecognized in profit or loss. Reassessment only occurs if there is either a change in the terms of the contract that significantly modifies the cash flows that would otherwise be required or a reclassification of a financial asset out of the fair value through profit or loss category.

A derivative embedded with a hybrid contract containing a financial asset host is not accounted for separately. The financial asset host together with the embedded derivative is required to be classified in its entirety as a financial asset at fair value through profit or loss.

The Group has no embedded derivatives as at December 31, 2022 and 2021.

*Derecognition of Financial Assets.* A financial asset (or, where applicable, a part of a financial asset or part of a group of similar financial assets) is primarily derecognized (i.e., removed from the Group's consolidated statement of financial position) when:

- the rights to receive cash flows from the asset have expired; or
- the Group has transferred its rights to receive cash flows from the asset or has assumed an obligation to pay the received cash flows in full without material delay to a third party under a 'pass-through' arrangement; and either (a) the Group has transferred substantially all the risks and rewards of the asset, or (b) the Group has neither transferred nor retained substantially all the risks and rewards of the asset, but has transferred control of the asset.

When the Group has transferred its rights to receive cash flows from an asset or has entered into a pass-through arrangement, it evaluates if, and to what extent, it has retained the risks and rewards of ownership. When it has neither transferred nor retained substantially all of the risks and rewards of the asset, nor transferred control of the asset, the Group continues to recognize the transferred asset to the extent of its continuing involvement. In that case, the Group also recognizes an associated liability. The transferred asset and the associated liability are measured on a basis that reflects the rights and obligations that the Group has retained.

Continuing involvement that takes the form of a guarantee over the transferred asset is measured at the lower of the original carrying amount of the asset and the maximum amount of consideration that the Group could be required to repay.

# Modification of financial assets

The Group derecognizes a financial asset when the terms and conditions have been renegotiated to the extent that, substantially, it becomes a new asset, with the difference between its carrying amount and the fair value of the new asset recognized as a derecognition gain or loss in profit or loss, to the extent that an impairment loss has not already been recorded.

The Group considers both qualitative and quantitative factors in assessing whether a modification of financial asset is substantial or not. When assessing whether a modification is substantial, the Group considers the following factors, among others:

- Change in currency
- Introduction of an equity feature
- Change in counterparty
- If the modification results in the asset no longer considered "solely payment for principal and interest"



The Group also performs a quantitative assessment similar to that being performed for modification of financial liabilities. In performing the quantitative assessment, the Group considers the new terms of a financial asset to be substantially different if the present value of the cash flows under the new terms, including any fees paid net of any fees received and discounted using the original effective interest rate, is at least 10% different from the present value of the remaining cash flows of the original financial asset.

When the contractual cash flows of a financial asset are renegotiated or otherwise modified and the renegotiation or modification does not result in the derecognition of that financial asset, the Group recalculates the gross carrying amount of the financial asset as the present value of the renegotiated or modified contractual cash flows discounted at the original EIR (or credit-adjusted EIR for purchased or originated credit-impaired financial assets) and recognizes a modification gain or loss in the statement of income.

When the modification of a financial asset results in the derecognition of the existing financial asset and the subsequent recognition of a new financial asset, the modified asset is considered a 'new' financial asset. Accordingly, the date of the modification shall be treated as the date of initial recognition of that financial asset when applying the impairment requirements to the modified financial asset. The newly recognized financial asset is classified as Stage 1 for ECL measurement purposes, unless the new financial asset is deemed to be originated as credit impaired (POCI).

*Impairment of Financial Assets and Contract Assets.* The Group recognizes an expected credit loss (ECL) for all debt instruments not held at fair value through profit or loss. ECLs are based on the difference between the contractual cash flows due in accordance with the contract and all the cash flows that the Group expects to receive, discounted at an approximation of the original effective interest rate. The expected cash flows will include cash flows from the sale of collateral held or other credit enhancements that are integral to the contractual terms.

ECLs are recognized in two stages. For credit exposures for which there has not been a significant increase in credit risk since initial recognition, ECLs are provided for credit losses that result from default events that are possible within the next 12-months (a 12-month ECL). For those credit exposures for which there has been a significant increase in credit risk since initial recognition, a loss allowance is required for credit losses expected over the remaining life of the exposure, irrespective of the timing of the default (a lifetime ECL).

For cash and cash equivalents and short-term investments, the Group applies a general approach in calculating ECLs. The Group recognizes a loss allowance based on either 12-month ECL or lifetime ECL, depending on whether there has been a significant increase in credit risk on its cash and cash equivalents and short-term investments since initial recognition.

For trade and other receivables and contract assets, the Group applies a simplified approach in calculating ECLs. Therefore, the Group does not track changes in credit risk, but instead recognizes a loss allowance based on lifetime ECLs at each reporting date. The Group has established a provision matrix that is based on its historical credit loss experience, adjusted for forward-looking factors specific to the debtors and the economic environment.

The Group considers a financial asset in default when contractual payments are generally 60 to 90 days past due. However, in certain cases, the Group may also consider a financial asset to be in default when internal or external information indicates that the Group is unlikely to receive the outstanding contractual amounts in full before taking into account any credit enhancements held by the Group. A financial asset is written off when there is no reasonable expectation of recovering the contractual cash flows.



# **Financial Liabilities**

*Initial Recognition and Measurement of Financial Liabilities.* Financial liabilities are classified, at initial recognition, as financial liabilities at FVTPL, loans and borrowings, payables, or as derivatives designated as hedging instruments in an effective hedge, as appropriate.

All financial liabilities are recognized initially at fair value and, in the case of loans and borrowings and payables, net of directly attributable transaction costs.

The Group's financial liabilities are trade and other payables, interest-bearing loans and borrowings, obligations for program rights, convertible note and customers' deposits (included under "Other noncurrent liabilities" account).

*Subsequent Measurement*. The measurement of financial liabilities depends on their classification, as described below:

a. *Financial Liabilities at FVTPL*. Financial liabilities at FVTPL include financial liabilities held for trading and financial liabilities designated upon initial recognition as at FVTPL.

Financial liabilities are classified as held for trading if they are incurred for the purpose of repurchasing in the near term. This category also includes derivative financial instruments entered into by the Group that are not designated as hedging instruments in hedge relationships as defined by PFRS 9. Separated embedded derivatives are also classified as held for trading unless they are designated as effective hedging instruments.

Gains or losses on liabilities held for trading are recognized in the consolidated statement of income. Financial liabilities designated upon initial recognition at fair value through profit or loss are designated at the initial date of recognition, and only if the criteria in PFRS 9 are satisfied.

The Group has not designated any financial liability as at FVTPL.

b. *Financial Liabilities at Amortized Cost.* This is the category most relevant to the Group. After initial recognition, interest-bearing loans and borrowings are subsequently measured at amortized cost using the EIR method. Gains and losses are recognized in profit or loss when the liabilities are derecognized as well as through the EIR amortization process.

Amortized cost is calculated by taking into account any discount or premium on acquisition and fees or costs that are an integral part of the EIR. The EIR amortization is included under "Finance costs" account in the consolidated statement of income.

Classified under this category are trade and other payables, interest-bearing loans and borrowings, obligations for program rights, convertible note and customers' deposits (included under "Other noncurrent liabilities" account).

*Derecognition of Financial Liabilities.* A financial liability is derecognized when the obligation under the liability is discharged, cancelled or has expired.

Where an existing financial liability is replaced by another from the same lender on substantially different terms, or the terms of an existing liability are substantially modified, such an exchange or modification is treated as a derecognition of the original liability and the recognition of a new liability, and the difference in the respective carrying amounts is recognized in the consolidated statement of income.



#### Exchange or modification

The Group considers both qualitative and quantitative factors in assessing whether a modification of financial liabilities is substantial or not. The terms are considered substantially different if the present value of the cash flows under the new terms, including any fees paid net of any fees received and discounted using the original effective interest rate, is at least 10% different from the present value of the remaining cash flows of the original financial liability. However, under certain circumstances, modification or exchange of a financial liability may still be considered substantial, even where the present value of the cash flows under the new terms is less than 10% different from the present value of the remaining cash flows of the original financial liability. There may be situations where the modification of the financial liability is so fundamental that immediate derecognition of the original financial liability is appropriate (e.g., restructuring a financial liability to include an embedded equity component).

When an existing financial liability is replaced by another from the same lender on substantially different terms, or the terms of an existing liability are substantially modified, such an exchange or modification is treated as a derecognition of the original liability and the recognition of a new liability. The difference between the carrying value of the original financial liability and the fair value of the new liability is recognized in profit or loss.

When the exchange or modification of the existing financial liability is not considered as substantial, the Group recalculates the gross carrying amount of the financial liability as the present value of the renegotiated or modified contractual cash flows discounted at the original EIR and recognizes a modification gain or loss in profit or loss.

If modification of terms is accounted for as an extinguishment, any costs or fees incurred are recognized as part of the gain or loss on the extinguishment. If the modification is not accounted for as an extinguishment, any costs or fees incurred adjust the carrying amount of the financial instrument and are amortized over the remaining term of the modified financial instrument.

#### Classification of Financial Instruments Between Liability and Equity

A financial instrument is classified as liability if it provides for a contractual obligation to:

- deliver cash or another financial asset to another entity;
- exchange financial assets or financial liabilities with another entity under conditions that are
  potentially unfavorable to the Group; or
- satisfy the obligation other than by the exchange of a fixed amount of cash or another financial asset for a fixed number of own equity shares.

If the Group does not have an unconditional right to avoid delivering cash or another financial asset to settle its contractual obligation, the obligation meets the definition of a financial liability.

The components of issued financial instruments that contain both liability and equity elements are accounted for separately, with the equity component being assigned the residual amount after deducting from the instrument as a whole the amount separately determined as the fair value of the liability component on the date of issue.

#### Offsetting Financial Instruments

Financial assets and financial liabilities are offset with the net amount reported in the consolidated statement of financial position if, and only if, there is a currently enforceable legal right to offset the recognized amounts and there is an intention to settle on a net basis, or to realize the asset and settle the liability simultaneously. The Group assesses that it has a currently enforceable right of offset if the right is not contingent on a future event, and is legally enforceable in the normal course of



business, event of default, and event of insolvency or bankruptcy of the Group and all of the counterparties.

#### Inventories

Inventories are valued at the lower of cost and net realizable value. Cost is determined using the moving average method. Net realizable value of inventories that are for sale is the selling price in the ordinary course of business, less the cost of marketing and distribution. Net realizable value of inventories not held for sale is the current replacement cost.

# Other Current Assets

*Restricted Cash.* Restricted cash pertains to funds intended for debt repayment and is not available for any disbursement transactions other than its specified purpose.

*Creditable Withholding Taxes (CWT).* CWT represents the amount withheld by the Group's customers in relation to its revenues. These are recognized upon collection of the related billings and are utilized as tax credits against income tax due as allowed by the Philippine taxation laws and regulations.

*Advances to Suppliers.* Advances to suppliers represent advance payments on goods to be received or services to be incurred in connection with the Group's operations and are generally applied to acquisition of inventories and fixed assets and availment of services and others within the next financial year.

*Preproduction Expenses.* Preproduction expenses represent costs incurred prior to the airing of the programs or episodes. These costs include talent fees of artists and production staff and other costs directly attributable to production of programs. These are charged to expense upon airing of the related program or episodes. Costs related to previously taped episodes determined not to be aired are charged to expense.

*Prepayments.* Prepayments are carried at cost and are amortized on a straight-line basis over the period of expected usage, which is equal to or less than 12 months or within the normal operating cycle.

#### Noncurrent Assets Held for Sale

Noncurrent assets is classified as held for sale if their carrying amounts will be recovered principally through a sale transaction rather than through continuing use. Non-current assets classified as held for sale are measured at the lower of their carrying amount and fair value less costs to sell. Costs to sell are the incremental costs directly attributable to the disposal of an asset, excluding finance costs and income tax expense.

The criteria for held for sale classification is regarded as met only when the sale is highly probable, and the asset or disposal group is available for immediate sale in its present condition. Actions required to complete the sale should indicate that it is unlikely that significant changes to the sale will be made or that the decision to sell will be withdrawn. Management must be committed to the plan to sell the asset and the sale is expected to be completed within one year from the date of the classification.

Property, plant and equipment and intangible assets are not depreciated or amortized once classified as held for sale. Assets and liabilities classified as held for sale are presented separately as current items in the consolidated statement of financial position.



# Property and Equipment

Property and equipment, except land, are carried at cost (including capitalized interest), excluding the costs of day-to-day servicing, less accumulated depreciation, amortization and any impairment in value. Such cost includes the cost of replacing part of such property and equipment when that cost is incurred if the recognition criteria are met. Land is stated at cost, which includes initial purchase price and other cost directly attributable in bringing such asset to its working condition, less any impairment in value.

Initial installation costs, including materials, labor and overhead costs are capitalized as part of distribution equipment (included in the "Towers, transmission, television, radio, movie and auxiliary equipment" account) and depreciated over the subscriber relationship or the estimated useful life of the distribution equipment whichever is shorter. The costs of subsequent disconnection and reconnection are charged to profit or loss when incurred.

Unissued spare parts represent major spare parts that can be used only in connection with the distribution equipment. Unissued spare parts are not depreciated but tested for impairment until these become available for use. These are included in the "Other equipment" account.

When each major inspection is performed, its cost is recognized in the carrying amount of the property and equipment as a replacement if the recognition criteria are satisfied.

The Group recognizes right-of-use assets at the commencement date of the lease (i.e., the date the underlying asset is available for use). Right-of-use assets are initially measured at cost, less any accumulated depreciation and impairment losses, and adjusted for any remeasurement of lease liabilities. The initial cost of right-of-use assets includes the amount of lease liabilities recognized, initial direct costs incurred, lease payments made at or before the commencement date less any lease incentives received and estimate of costs to be incurred by the lessee in dismantling and removing the underlying asset, restoring the site on which it is located or restoring the underlying asset to the condition required by the terms and conditions of the lease, unless those costs are incurred to produce inventories.

Unless the Group is reasonably certain to obtain ownership of the leased asset at the end of the lease term, the recognized right-of-use assets are depreciated on a straight-line basis over the shorter of their estimated useful life and lease term. Right-of-use assets are subject to impairment.

Asset Type	Number of Years
Land improvements	5 to 10
Right-of-use assets	5 to 9
Buildings and improvements	10 to 40
Towers, transmission, television, radio, movie and	
auxiliary equipment	5 to 20
Other equipment	3 to 25

Depreciation and amortization are computed on a straight-line method over the following useful lives of property and equipment:

The property and equipment's residual values, useful lives and method of depreciation and amortization are reviewed, and adjusted if appropriate, at each financial reporting date.

Construction in-progress represents equipment under installation and building under construction and is stated at cost, which includes cost of construction and other direct costs. Construction in-progress is not depreciated until such time that the relevant assets are completed and become available for operational use.



An item of property and equipment is derecognized upon disposal or when no future economic benefits are expected from its use or disposal. Any gain or loss arising on derecognition of the asset (calculated as the difference between the net disposal proceeds and the carrying amount of the asset) is included in the consolidated statement of income in the year the asset is derecognized.

#### Asset Retirement Obligation

The net present value of legal obligations associated with the retirement of an item of property and equipment that resulted from the acquisition, construction or development and the normal operations of property and equipment is recognized in the period in which it is incurred and a reasonable estimate of the obligation can be made. This is included as part of "Other noncurrent liabilities" account in the consolidated statement of financial position. These obligations are accreted and such accretion is recognized as expense in the consolidated statement of income. The related asset retirement cost is capitalized under "Property and equipment" account in the consolidated statement of financial position and is being depreciated on a straight-line basis.

# Intangible Assets

Intangible assets acquired separately are measured on initial recognition at cost. If payment for an intangible asset is deferred beyond normal credit terms, its cost is the cash price equivalent. The difference between this amount and the total payments is recognized as interest expense over the period of credit. The cost of intangible assets acquired in a business combination is the fair value as at the date of acquisition. The useful lives of intangible assets are assessed to be either finite or indefinite. Following initial recognition, intangible assets are carried at cost less any accumulated amortization in the case of intangible assets with finite lives, and any accumulated impairment losses. Intangible assets with finite lives are amortized over the useful economic life and assessed for impairment whenever there is an indication that the intangible asset may be impaired. The amortization period and method for an intangible asset with a finite useful life is reviewed at least each financial reporting date. Changes in the expected useful life or the expected pattern of consumption of future economic benefits embodied in the asset is accounted for by changing the amortization period or method, as appropriate, and treated as changes in accounting estimates. The amortization of intangible assets with finite lives is recognized in the consolidated statement of income in the expense category consistent with the function of the intangible asset.

Intangible assets with indefinite useful lives are tested for impairment annually or more frequently if an indication of impairment exists either individually or at the cash-generating unit level. Such intangibles are not amortized. Intangible asset with an indefinite life is reviewed annually to determine whether indefinite life assessment continues to be supportable. If not, the change in the useful life assessment from indefinite to finite is made on a prospective basis.

Amoruzation	i piogram rigin	s is computed on	a straight-fille	method over the	following method.

m rights is computed on a straight line method over the following method.

Category	Policy
Specific run with specific terms	
Multiple runs with specific terms	For fixed term program and film rights, amortized on a straight-line basis over the license term as indicated in the contract, regardless if program and film right is aired or not.
Multiple runs with indefinite start date of license term	program and min right is area of not.



Category	Policy
Perpetual rights	For perpetuity program and film rights, amortized on a straight-line basis at the beginning of the term as indicated in the contract, regardless if the program and film right is aired or not, and shall run over a period of 15 years from the start of amortization.

Effective January 1, 2022, in view of the change in the expected pattern of economic benefits from the assets, the Group revised the estimated useful life and amortization method of trademarks from indefinite life to remaining useful life of 15 years (see Note 3).

The policies applied on other intangible assets are as follows:

Intangible Asset	Useful Lives	Amortization Method Used	Impairment Testing	Current and Noncurrent Classification
Music Rights	Finite (useful economic benefit) – 50 years	Amortized on a straight-line basis over the economic useful life	If the remaining expected benefit period is shorter than the Group's initial estimates, the Group accelerates amortization of the cost. Impairment loss is also recognized if the carrying value exceeds the asset's recoverable amount.	Based on the estimated year of usage
Movie In- process/Filmed Entertainment	Finite	Amortized on accelerated method (i.e., majority of the cost is amortized upon showing and the remainder is over 15 years)	If the unamortized film cost is higher than the fair value of the film, the asset is written down to its recoverable amount.	Based on the estimated year of usage
Story and Publication	Finite (useful economic benefit) – 10 to 50 years	Amortized on a straight-line basis over the economic useful life	If the remaining expected benefit period is shorter than the Group's initial estimates, the Group accelerates amortization of the cost. Impairment loss is also recognized if the carrying value exceeds the asset's recoverable amount.	Based on the estimated year of usage
Video Rights, and Record Master	Finite – six months	Amortized on a straight-line basis over six months	If the remaining expected benefit period is shorter than the Group's initial estimates, the Group accelerates amortization of the cost. Impairment loss is also recognized if the carrying value exceeds the asset's recoverable amount.	Current



Intangible Asset	Useful Lives	Amortization Method Used	Impairment Testing	Current and Noncurrent Classification
Customer Relationships	Finite – 3 to 25 years	Amortized on a straight-line basis over the estimated customer service life	If the remaining expected benefit period is shorter than the Group's initial estimates, the Group accelerates amortization of the cost. Impairment loss is also recognized if the carrying value exceeds the asset's recoverable amount.	Noncurrent
Cable Channels – CPI	Finite - 10 years	Amortized on a straight-line basis over a period of 10 years	If the remaining expected benefit period is shorter than the Group's initial estimates, the Group accelerates amortization of the cost. Impairment loss is also recognized if the carrying value exceeds the asset's recoverable amount.	Noncurrent
Production and Distribution Business - Middle East	Finite - 25 years	Amortized on a straight-line basis over the period of 25 years	If the remaining expected benefit period is shorter than the Group's initial estimates, the Group accelerates amortization of the cost. Impairment loss is also recognized if the carrying value exceeds the asset's recoverable amount.	Noncurrent
Trademarks	Finite – 15 years	Amortized on a straight-line basis over a period of 15 years	If the remaining expected benefit period is shorter than the Group's initial estimates, the Group accelerates amortization of the cost. Impairment loss is also recognized if the carrying value exceeds the asset's recoverable amount	Noncurrent
Digital Platforms	Finite - 5 years	Amortized on a straight-line basis over the estimated useful life	If the expected benefit period is shorter than the Group's initial estimates, the Group accelerates the amortization of the cost	Noncurrent
IP Block	Indefinite	No amortization	Annually and more frequently when an indication of impairment exists.	Noncurrent





Intangible Asset	Useful Lives	Amortization Method Used	Impairment Testing	Current and Noncurrent Classification
			Impairment loss is also recognized if the carrying value exceeds the asset's recoverable amount.	
Business Process Re-engineering	Finite - 7 years	Amortized on a straight-line basis over the estimated useful life	If the expected benefit period is shorter than the Group's initial estimates, the Group accelerates the amortization of the cost	Noncurrent

# **Investment Properties**

Investment properties, except land, are measured at cost, including transaction costs, less accumulated depreciation and any impairment in value. The carrying amount includes the cost of replacing part of an existing investment property at the time the cost is incurred if the recognition criteria are met, and excludes day-to-day servicing of an investment property. Land is stated at cost, less any impairment in value.

Transfers are made to or from investment property only when there is a change in use. For a transfer from investment property to owner-occupied property, the deemed cost for subsequent accounting is the carrying value at the date of change in use. If owner-occupied property becomes an investment property, the Group accounts for such property in accordance with the policy stated under "Property and equipment" account up to the date of change in use.

Investment properties are derecognized when either they have been disposed of or when the investment property is permanently withdrawn from use and no future economic benefit is expected from its disposal. Any gains or losses on the retirement or disposal of an investment property are recognized in the consolidated statement of income in the year of retirement or disposal.

# Investments in Associates

The Group's investments in associates are accounted for under the equity method of accounting. An associate is an entity over which the Group has significant influence or the power to participate in the financial and operating policy decisions of the investee, but has no control or joint control over those policies.

The considerations made in determining significant influence are similar to those necessary to determine control over subsidiaries.

Under the equity method, investment in associates is carried in the consolidated statement of financial position at cost plus post-acquisition changes in the Group's share in net assets of the associate. Goodwill relating to an associate is included in the carrying amount of the investment and is not tested for impairment. The consolidated statement of income reflects the Group's share on the financial performance of an associate. When the Group's share of losses in an associate equal or exceeds its interest in the associate, including any other unsecured receivables, the Group does not recognize further losses, unless it has incurred obligations or made payments on behalf of the associate. Where there has been a change recognized directly in the equity of the associate, the Group recognizes its share in any changes and discloses this, when applicable, in the consolidated statement of changes in equity.



The reporting dates of the associates and the Group are identical and the associates' accounting policies conform to those used by the Group for like transactions and events in similar circumstances. Unrealized intercompany gains and losses arising from the transactions with the associate are eliminated to the extent of the interest in the associate.

Upon loss of significant influence over the associate, the Group measures and recognizes any retained investment at its fair value. Any difference between the carrying amount of the associate upon loss of significant influence and the fair value of the retained investment and proceeds from disposal is recognized in the consolidated statement of income.

#### Investments in Joint Ventures

A joint venture is a type of joint arrangement whereby the parties that have joint control of the arrangement have rights to the net assets of the joint venture. Joint control is the contractually agreed sharing of control of an arrangement, which exists only when decisions about the relevant activities require unanimous consent of the parties sharing control. The considerations made in determining joint control are similar to those necessary to determine control over subsidiaries.

The Group's investments in joint ventures are accounted for using the equity method. Under the equity method, the investment in a joint venture is carried in the consolidated statement of financial position at cost plus post-acquisition changes in the Group's share in net assets of the joint venture. Goodwill relating to the joint venture is included in the carrying amount of the investment and is neither amortized nor individually tested for impairment. The consolidated statement of income reflects the Group's share of the results of operations of the joint venture. Any change in the OCI of the joint venture is presented as part of the Group's OCI. In addition, when there has been a change recognized directly in the equity of the joint venture, the Group recognizes its share of any changes, when applicable, in the consolidated statement of changes in equity. Unrealized gains and losses resulting from transactions between the Group and the joint venture are eliminated to the extent of the interest in the joint venture.

The aggregate of the Group's share in profit or loss of a joint venture is shown in the face of the consolidated statement of income outside operating profit and represents share in income or loss after tax and noncontrolling interests in the subsidiaries of the joint venture.

The reporting dates of the joint venture and the Group and the joint venture's accounting policies conform to those used by the Group for like transactions and events in similar circumstances.

Upon loss of joint control over the joint venture, the Group measures and recognizes any retained investment at its fair value. Any difference between the carrying amount of the former joint venture upon loss of joint control and the fair value of the retained investment and proceeds from disposal is recognized in the consolidated statement of income.

When the remaining investment in a joint venture constitutes significant influence, it is accounted for as an investment in an associate. The Group continues to apply the equity method and does not remeasure the retained interest.



# Tax Credits

Tax credits from government airtime sales availed under Presidential Decree (PD) No. 1362 are recognized in the books upon actual airing of government commercials and advertisements. These are included under "Other noncurrent assets" account in the consolidated statement of financial position.

#### Impairment of Nonfinancial Assets

The Group assesses at each financial reporting date whether there is an indication that property and equipment, investment properties, program rights and other intangible assets with finite lives, investments in associates and joint ventures and tax credits may be impaired. If any such indication exists, or when annual impairment testing for an asset is required, the Group makes an estimate of the asset's recoverable amount. An asset's recoverable amount is the higher of an asset's or cash-generating unit's fair value, less costs to sell and its value in use and is determined for an individual asset, unless the asset does not generate cash inflows that are largely independent of those from other assets or groups of assets. Where the carrying amount of an asset exceeds its recoverable amount, the asset is considered impaired and is written down to its recoverable amount. In assessing value in use, the estimated future cash flows are discounted to their present value using a pre-tax discount rate that reflects current market assessments of the time value of money and the risks specific to the asset. Impairment losses are recognized in the consolidated statement of income in those expense categories consistent with the function of the impaired asset.

For assets excluding goodwill, an assessment is made at each financial reporting date as to whether there is any indication that previously recognized impairment losses may no longer exist or may have decreased. If such indication exists, the recoverable amount is estimated.

A previously recognized impairment loss is reversed only if there has been a change in the estimates used to determine the asset's recoverable amount since the last impairment loss was recognized. If that is the case, the carrying amount of the asset is increased to its recoverable amount. The increased amount cannot exceed the carrying amount that would have been determined, net of depreciation and amortization, had no impairment loss been recognized for the asset in prior years. Such reversal is recognized in the consolidated statement of income. After such a reversal, the depreciation and amortization are adjusted in future periods to allocate the asset's revised carrying amount, less any residual value, on a systematic basis over its remaining useful life.

The following criteria are also applied in assessing impairment of specific nonfinancial assets:

*Intangible Assets with Indefinite Life.* Goodwill, trademark (for 2021 and prior years) and IP block are reviewed for impairment, annually or more frequently if events or changes in circumstances indicate that the carrying value may be impaired. Impairment is determined for goodwill, trademarks and IP block by assessing the recoverable amount of the cash-generating units, to which the goodwill, trademarks and IP block relates. Where the recoverable amount of the cash-generating unit (or group of cash-generating units) is less than the carrying amount of the cash-generating unit (or group of cash-generating units) to which the goodwill, trademarks and IP block has been allocated, an impairment loss is recognized in the consolidated statement of income. Impairment losses relating to goodwill cannot be reversed for subsequent increases in its recoverable amount in future periods. The Group performs its annual impairment test of goodwill, trademarks and IP block as at December 31 of each year.

*Investments in Associates and Joint Ventures.* After application of the equity method, the Group determines whether it is necessary to recognize any additional impairment loss with respect to the Group's net investments in the associates and joint ventures. The Group determines at each financial reporting date whether there is any objective evidence that the investments in associates and joint



ventures are impaired. If this is the case, the Group calculates the amount of impairment as being the difference between the recoverable amount of an investment in associate and joint ventures and the carrying value and recognizes the loss as part of "Equity in net earnings (losses) of associates and joint ventures" in the consolidated statement of income.

#### Paid-in Capital

The Group has issued par value capital stock that is classified as equity. Incremental costs directly attributable to the issuance of new capital stock are shown in equity as a deduction, net of tax, from the proceeds.

When the Group issues its par value shares, the proceeds shall be credited to the "Capital stock" account in the consolidated statement of financial position to the extent of the par value, with any excess being reflected as "Additional paid-in capital" in the consolidated statement of financial position.

Where the Group purchases its capital stock and PDRs issued by ABS-CBN Holdings that are convertible to Parent Company common shares (recorded as "Treasury shares and PDRs convertible to common shares" account in the consolidated statement of financial position), the consideration paid, including any directly attributable incremental costs (net of applicable taxes) is deducted from equity attributable to the equity holders of the Parent Company until the shares are cancelled or reissued. Where such shares are subsequently reissued, any consideration received, net of any directly attributable incremental transaction costs and the related tax effects, is included in equity attributable to the equity holders of the Parent Company.

#### Share-based Payment Transactions

Employees and talents (including directors) of the Group receive remuneration in the form of sharebased payment transactions from the Parent Company and from Lopez Holdings Corporation (a commonly-controlled entity), whereby eligible participants render services as consideration for equity instruments (equity-settled transactions). Selected key employees of the Group, also receive remuneration in the form of share-based payment transactions, whereby the Group incurs a liability to pay cash (cash-settled transactions) to the employees in consideration for their services rendered.

*Equity-settled Transactions*. The cost of equity-settled transactions is determined by the fair value of the stock options at the date the option is granted. The fair value is determined using the Black-Scholes-Merton Option Pricing Model. In valuing equity-settled transactions, no account is taken of any performance conditions, other than conditions linked to the price of the subjected shares ("market conditions") and non-vesting conditions, if applicable.

The cost of equity-settled transactions is recognized, together with a corresponding increase in "Share-based payment plan" account in equity, over the period in which the performance and/or service conditions are fulfilled (the vesting period).

The cumulative expense recognized for equity-settled transactions at each financial reporting date until the vesting date reflects the extent to which the vesting period has expired and the best estimate of the number of equity instruments that will ultimately vest at that date. The current income or expense charges in "Personnel expenses", under "General and administrative expenses" account in the consolidated statement of income, represents the movement in cumulative expense recognized as at financial reporting date.

No expense is recognized for awards that do not ultimately vest.

When the terms of an equity-settled transaction award are modified, the minimum expense recognized is the expense as if the terms had not been modified, if the original terms of the award are met. An additional expense is recognized for any modification that increases the total fair value of the share-based payment transaction, or is otherwise beneficial to the employee as measured at the date of modification.

When an equity-settled award is cancelled with payment, it is treated as if it vested on the date of cancellation, and any expense not yet recognized for the award is recognized immediately. This includes any award where non-vesting conditions within the control of either the entity or the employee are not met. However, if a new award is substituted for the cancelled award, and designated as a replacement award on the date that it is granted, the cancelled and new awards are treated as if they were a modification of the original award, as described in the previous paragraph. There is no reversal of cost already charged after vesting of the equity-settled transactions, only transfers between components of equity.

*Cash-settled Transactions.* The cost of liability from the cash-settled transactions for notional shares allocated to selected key employees is measured by reference to the market price of the Parent Company's share as at financial reporting date. At each financial reporting date between the grant date and settlement, the liability recognized is the fair value of the award at that date multiplied by the expired portion of the vesting period. All changes in the liability are recognized in profit or loss for the period.

# Retained Earnings (Deficit)

Retained earnings (Deficit) includes cumulative balance of net income or loss attributable to the equity holders of the Parent Company and reduced by dividends on capital stock.

Retained earnings (Deficit) may also include effect of changes in accounting policy as may be required by the standard's transitional provisions.

# Deposit for future subscription

Deposit for future subscription accounts represents funds received by the Group which it records as such with a view to applying the same as payment for additional issuance of shares or increase in capital stock. Deposits for future subscription is reported as part of the statement of changes in equity and as a separate item in the equity section of the statement of financial position, if the following criteria are met, otherwise, this is classified as non-current liability:

- the unissued authorized capital stock of the entity is insufficient to cover the number of shares indicated in the contract
- there is BOD's approval on the proposed increase in authorized capital stock (for which a deposit was received by the Group);
- there is stockholders' approval of said proposed increase; and
- the application for the approval of the proposed increase has been filed with the SEC on or before the financial reporting date

#### Dividends on Common and Preferred Shares of the Parent Company

Dividends on common and preferred shares are recognized as liability and deducted from equity when approved by the BOD of the Parent Company. Dividends for the year that are approved after the financial reporting date are dealt with as an event after financial reporting date.



# **Revenue Recognition**

Revenue from contracts with customers is recognized when control of the goods or services are transferred to the customer at an amount that reflects the consideration to which the Group expects to be entitled in exchange for those goods or services, excluding amounts collected on behalf of third parties. The Group assesses its revenue arrangements against specific criteria to determine if it is acting as principal or agent.

Revenue is recognized when the Group satisfies a performance obligation by transferring a promised good or service to the customer, which is when the customer obtains control of the good or service. A performance obligation may be satisfied at a point in time or over time. The amount of revenue recognized is the amount allocated to the satisfied performance obligation.

The disclosures of significant accounting judgments, estimates and assumptions relating to revenue from contracts with customers are provided in Note 3.

The following specific recognition criteria must also be met before revenue is recognized:

*Advertising revenue*. Revenue is recognized at a point in time when advertisement is aired. Under PFRS 15, bonus spots are considered as separate performance obligations. Accordingly, transaction price shall be separately allocated to bonus spots based on standalone selling price and recognized as revenue when these are aired. The Parent Company uses the cost per individual rating point (CPIRP) pricing scheme. The scheme provides that the advertising spots sold will be computed using a multiplier based on the actual rating point of the spot aired as provided by a third-party measurement company.

The Group receives non-cash considerations (such as program materials, merchandise or services) from certain customers in exchange for advertising time. The fair value of such non-cash considerations received from the customers is included in the transaction price and measured upon airing of the advertisement.

The Group applies the requirements of PFRS 13, *Fair Value Measurement* in measuring the fair value of the non-cash considerations. If the fair value cannot be reasonably estimated, the non-cash consideration is measured indirectly by reference to the stand-alone selling price of the advertisements when aired.

Industry rules allow ABS-CBN to sell up to 18 minutes of commercial spots per hour of television programming. These spots are sold mainly through advertising agencies which act as the buying agents of advertisers, and to a lesser extent, directly to advertisers. Agency commissions are recognized at a standard rate of 15%.

Incentives, which include volume discounts for large quantities of telecast order, are recognized upon airing.

Payments received before broadcast (pay before broadcast) represent customer deposits, which are recognized as revenue upon airing of related advertisements. These are included in the consolidated statement of financial position as part of "Contract liabilities".



Sale of services comprise of the following:

a. Subscription fees are recognized as follows:

*DTH and Internet Protocol Television Subscribers and Cable Operators.* Subscription fees are recognized over the subscription period in accordance with the terms of the subscription agreements.

*Share in DirecTV Subscription Revenue.* Subscription revenue from subscribers of DirecTV who subscribe to the "The Filipino Channel" is recognized over time in accordance with the Deal Memorandum as discussed in Note 32.

*Subscription Revenue from TFC.tv (formerly TFC Now).* Payment from online streaming services of Filipino-oriented content and programming received in advance is deferred (included as "Contract liabilities" in 2020 and 2019 in the consolidated statement of financial position) and recognized as revenue on a straight-line basis over the period during which the service is rendered.

*Cable and Broadband Subscribers*. Subscription and related installation fees are recognized over the subscription period and estimated length of customer relationship, respectively, in accordance with the terms of the subscription agreements. Subscription and related installation fees billed and collected in advance are deferred and shown as part of "Contract liabilities" and recognized as revenue when service is rendered.

Sky Cable offers bundled cable and broadband services and is assessed as two separate performance obligations. The performance obligations to deliver cable television and broadband services on a monthly basis qualify as performance obligations satisfied over time since the customer simultaneously receives and consumes the benefit provided by the Group's performance.

- b. Installation service fees are recognized over the estimated customer relationship period.
- c. Income from film exhibition is recognized on the dates the films are shown.
- d. Short-messaging-system/text-based revenue, sale of news materials and Group-produced programs are recognized upon delivery.
- e. Royalty income is recognized at a point in time upon rendering of service based on the terms of the agreement and is reduced to the extent of the share of the composers or co-publishers of the songs produced for original sound recording. It also includes income from Parent Company's share in fees from endorsements and other external services of its talents equivalent to 10% of gross receipts.
- f. Ancillary rights, which pertain to income from TV rights and cable rights, are recognized either outright or over the license period. The Group recognizes revenue over the license period if all of the following criteria are met; otherwise, revenue is recognized outright:
  - the contract requires, or the customer reasonably expects, that the Group will undertake activities that significantly affect the intellectual property to which the customer has rights
  - the rights granted by the license directly expose the customer to any positive or negative effects of the Group's activities
  - those activities do not result in the transfer of a good or a service to the customer as those activities occur.



- g. Service fee revenue are recognized at a point in time when these services are rendered.
- h. Sponsorship revenue are recognized at a point in time when sponsorship services are rendered.
- i. Admission revenue and ticket sales are recognized at a point in time when tickets are used or expired. Tickets issued are initially recorded as contract liabilities.
- j. Other revenues include fees for IPTV reauthorization, restocking, shipping and activation, publishing revenue and remittance revenue. Revenue is recognized at a point in time when these services are rendered.

Sale of goods is recognized at a point in time when delivery has taken place and control has been completed. These are stated net of sales discounts.

#### Other Revenue

Other revenue is recognized when:

- a. Rental income is recognized as income on a straight-line basis over the lease term.
- b. Channel lease revenue is recognized as income on a straight-line basis over the lease term.
- c. Interest income is recognized on a time proportion basis that reflects the effective yield on the asset.
- d. Dividends are recognized when the shareholders' right to receive payment is established.

#### Contract Balances

*Trade Receivables.* A receivable represents the Group's right to an amount of consideration that is unconditional (i.e., only the passage of time is required before payment of the consideration is due). Refer to the accounting policies of Financial Instruments section.

*Contract Assets.* A contract asset is the right to consideration in exchange for goods or services transferred to the customer. If the Group performs by transferring goods or services to a customer before the customer pays consideration or before payment is due, a contract asset is recognized for the earned consideration that is conditional.

*Contract Liabilities.* A contract liability is the obligation to transfer goods or services to a customer for which the Group has received consideration (or an amount of consideration is due) from the customer. If a customer pays consideration before the Group transfers goods or services to the customer, a contract liability is recognized when the payment is made or the payment is due, whichever is earlier. Contract liabilities are recognized as revenue when the Group performs under the contract.

#### Incremental Costs to Obtain a Contract

The Group incurs certain incremental costs to obtain a contract with a customer that would not have been incurred if the contract had not been entered into. Under PFRS 15, these are recognized as incremental costs of obtaining a contract and are capitalized as an asset if the costs are expected to be recoverable. These costs are amortized on a systematic basis that is consistent with the Group's transfer of the related goods or services to the customer. The Group applies the practical expedient to immediately expense contract costs that are expected to be amortized within one year or less. Sky Cable is precluded from availing the practical expedient because the amortization period of its contract cost asset is more than one year.



Costs incurred prior to obtaining contract with customer are not capitalized but are expensed as incurred.

Capitalized contract costs are subject to an impairment assessment at the end of each reporting period. Impairment losses are recognized in profit or loss.

# Cost and Expense Recognition

Cost and expenses are decreases in economic benefits during the accounting period in the form of outflows or decrease of assets or incurrence of liabilities that result in decrease in equity, other than those relating to distribution to equity participant. Cost and expenses other than those with specific policies are recognized in the consolidated statement of income in the year these are incurred.

#### Leases

The Group assesses at contract inception whether a contract is, or contains, a lease. That is, if the contract conveys the right to control the use of an identified asset for a period of time in exchange for consideration. The Group applies a single recognition and measurement approach for all leases, except for short-term leases and leases of low-value assets. The Group recognizes lease liabilities to make lease payments and right-of-use assets representing the right to use the underlying assets.

*Lease liability.* At the commencement date of the lease, the Group recognizes lease liabilities measured at the present value of lease payments to be made over the lease term. The lease payments include fixed payments (including in-substance fixed payments) less any lease incentives receivable, variable lease payments that depend on an index or a rate, and amounts expected to be paid under residual value guarantees. The lease payments also include the exercise price of a purchase option reasonably certain to be exercised by the Group and payments of penalties for terminating a lease, if the lease term reflects the Group exercising the option to terminate. The variable lease payments that do not depend on an index or a rate are recognized as expense in the period on which the event or condition that triggers the payment occurs.

In calculating the present value of lease payments, the Group uses the incremental borrowing rate at the lease commencement date if the interest rate implicit in the lease is not readily determinable. After the commencement date, the amount of lease liabilities is increased to reflect the accretion of interest and reduced for the lease payments made. In addition, the carrying amount of lease liabilities is remeasured if there is a modification, a change in the lease term, a change in the in-substance fixed lease payments or a change in the assessment to purchase the underlying asset.

*Short-term leases.* The Group applies the short-term lease recognition exemption to its short-term leases of equipment (i.e., those leases that have a lease term of 12 months or less from the commencement date and do not contain a purchase option). Lease payments on short-term leases are recognized as expense on a straight-line basis over the lease term.

*Group as Lessor*. Leases where the Group does not transfer substantially all the risk and benefits of ownership of the asset are classified as operating lease. Initial direct cost incurred in negotiating and arranging an operating lease are added to the carrying amount of the leased asset and recognized over the lease term on the same bases as rental income.

#### Provisions

Provisions are recognized when the Group has a present obligation (legal or constructive) as a result of a past event, it is probable that an outflow of resources embodying economic benefits will be required to settle the obligation and a reliable estimate can be made of the amount of the obligation. If the effect of the time value of money is material, provisions are determined by discounting the



expected future cash flows at a pre-tax rate that reflects current market assessments of the time value of money and, where appropriate, the risks specific to the liability.

Where discounting is used, the increase in the provision due to the passage of time is recognized as an interest expense.

# **Borrowing Costs**

Borrowing costs are capitalized if they are directly attributable to the acquisition, construction or production of a qualifying asset. Qualifying assets are assets that necessarily take a substantial period of time to get ready for its intended use or sale. To the extent that funds are borrowed specifically for the purpose of obtaining a qualifying asset, the amount of borrowing costs eligible for capitalization on that asset shall be determined as the actual borrowing costs incurred on that borrowing during the year, less any investment income on the temporary investment of those borrowings. To the extent that funds are borrowed generally and used for the purpose of obtaining a qualifying asset, the amount of borrowing costs eligible for capitalization shall be determined by applying a capitalizable rate to the expenditures on that asset. The capitalization rate shall be the weighted average of the borrowing costs applicable to borrowings that are outstanding during the year, other than borrowings made specifically for the purpose of obtaining a qualifying asset. The amount of borrowing costs capitalization are shall be the weighted average of the borrowing costs applicable to borrowings that are outstanding during the year, other than borrowings made specifically for the purpose of obtaining a qualifying asset.

Capitalization of borrowing costs commences when the activities necessary to prepare the asset for intended use are in progress and expenditures and borrowing costs are being incurred. Borrowing costs are capitalized until the asset is available for their intended use. If the resulting carrying amount of the asset exceeds its recoverable amount, an impairment loss is recognized. Borrowing costs include interest charges and other costs incurred in connection with the borrowing of funds, as well as exchange differences arising from foreign currency borrowings used to finance these projects, to the extent that they are regarded as an adjustment to interest costs.

All other borrowing costs are expensed as incurred in the year in which they occur.

# Pension Costs and Other Employee Benefits

The Group's pension plans are funded (Parent Company, Sky Cable and PCC) and unfunded (other subsidiaries) defined benefit pension plans, except for ABS-CBN International, which has a defined contribution pension plan. The cost of providing benefits under the defined benefit plans is determined separately for each plan using the projected unit credit actuarial valuation method.

*Defined Benefit Pension Plans.* The net defined benefit liability or asset is the aggregate of the present value of the defined benefit obligation at the end of the reporting period reduced by the fair value of plan assets (if any), adjusted for any effect of limiting a net defined benefit asset to the asset ceiling. The asset ceiling is the present value of any economic benefits available in the form of refunds from the plan or reductions in future contributions to the plan.

Defined benefit costs comprise the following:

- Service cost
- Net interest on the net defined benefit obligation or asset
- Remeasurements of net defined benefit obligation or asset

Service costs which include current service costs, past service costs and gains or losses on nonroutine settlements are recognized as part of costs and expenses in the consolidated statement of income. Past service costs are recognized when plan amendment or curtailment occurs. These amounts are calculated periodically by independent qualified actuaries.



Net interest on the net defined benefit obligation or asset is the change during the period in the net defined benefit obligation or asset that arises from the passage of time which is determined by applying the discount rate based on government bonds to the net defined benefit liability or asset. Net interest on the net defined benefit obligation or asset is recognized under costs and expenses in the consolidated statement of income.

Remeasurements comprising actuarial gains and losses, return on plan assets and any change in the effect of the asset ceiling (excluding net interest on defined benefit obligation) are recognized immediately in OCI in the period in which they arise and subsequently transferred to retained earnings. Remeasurements are not reclassified to profit or loss in subsequent periods.

Plan assets are assets that are held by a long-term employee benefit fund. Fair value of plan assets is based on market price information. When no market price is available, the fair value of plan assets is estimated by discounting expected future cash flows using a discount rate that reflects both the risk associated with the plan assets and the maturity or expected disposal date of those assets (or, if they have no maturity, the expected period until the settlement of the related obligations).

If the fair value of the plan assets is higher than the present value of the defined benefit obligation, the measurement of the resulting defined benefit asset is limited to the present value of economic benefits available in the form of refunds from the plan or reductions in future contributions to the plan.

The Group's right to be reimbursed of some or all of the expenditure required to settle a defined benefit obligation is recognized as a separate asset at fair value when and only when reimbursement is virtually certain.

*Defined Contribution Pension Plans.* For ABS-CBN International, the defined contribution pension plan is composed of the contribution of ABS-CBN International or employee (or both) to the employee's individual account. These contributions generally are invested on behalf of the employee through American Funds. Employees ultimately receive the balance in their account, which is based on contributions plus or minus investment gains or losses. The value of each account will fluctuate due to changes in the value of investments.

The amount of the Group's contribution to the defined contribution pension plan is recognized as expense in the period incurred.

*Termination Benefit.* Termination benefits are employee benefits provided in exchange for the termination of an employee's employment before the normal retirement date as a result of either an entity's decision or an employee's decision to accept an offer of benefits in exchange for the termination of employment.

A liability and expense for a termination benefit is recognized at the earlier of when the entity can no longer withdraw the offer of those benefits and when the entity recognizes related restructuring costs. Initial recognition and subsequent changes to termination benefits are measured in accordance with the nature of the employee benefit, as either post-employment benefits, short-term employee benefits, or other long-term employee benefits.

*Employee Leave Entitlement.* Employee entitlements to annual leave are recognized as a liability when they are accrued to the employees. The undiscounted liability for leave expected to be settled wholly before 12 months after the end of the annual reporting period is recognized for services rendered by employees up to the end of the reporting period. Liability for leaves expected to be settled beyond 12 months are recognized as part of the noncurrent portion of other employee benefits liability and measured at the present value of the benefit as at financial reporting date.



#### Taxes

*Current Tax.* Current tax assets and liabilities for the current and prior periods are measured at the amount expected to be recovered from or paid to the tax authorities. The tax rates and tax laws used to compute the amount are those that are enacted or substantively enacted as at financial reporting date.

Current tax relating to items recognized directly in equity is recognized in equity and not in the consolidated statement of income.

*Deferred Tax.* Deferred tax is provided, using the liability method, on all temporary differences at financial reporting date between the tax bases of assets and liabilities and their carrying amounts for financial reporting purposes.

Deferred tax liabilities are recognized for all taxable temporary differences, including asset revaluations. Deferred tax assets are recognized for all deductible temporary differences, carryforward benefits of unused tax credits from excess minimum corporate income tax (MCIT) over the regular corporate income tax (RCIT), and unused net operating loss carryover (NOLCO), to the extent that it is probable that sufficient future taxable profit will be available against which the deductible temporary differences and carryforward benefits of unused tax credits from excess MCIT over RCIT and unused NOLCO can be utilized. Deferred tax, however, is not recognized when it arises from the initial recognition of an asset or liability in a transaction that is not a business combination and, at the time of the transaction, affects neither the accounting nor taxable profit.

Deferred tax liabilities are not provided on nontaxable temporary differences associated with investments in domestic subsidiaries and associates. With respect to investments in other subsidiaries and associates, deferred tax liabilities are recognized except where the timing of the reversal of the temporary difference can be controlled and it is probable that the temporary difference will not reverse in the foreseeable future.

The carrying amount of deferred tax assets is reviewed at each financial reporting date and reduced to the extent that it is no longer probable that sufficient future taxable profit will be available to allow all or part of the deferred income tax assets to be utilized. Unrecognized deferred tax assets are measured at each financial reporting date and are recognized to the extent that it has become probable that sufficient future taxable profit will allow the deferred tax to be recovered.

Deferred tax assets and liabilities are measured at the tax rates that are expected to apply in the year when the asset is realized or the liability is settled, based on tax rates and tax laws that have been enacted or substantively enacted as at financial reporting date.

Deferred tax relating to items recognized outside profit and loss is recognized in correlation to the underlying transaction either in OCI or directly in equity and not in the consolidated statement of income.

Deferred tax assets and liabilities are offset, if a legally enforceable right exists to offset current tax assets against current tax liabilities and the deferred taxes relate to the same taxable entity and the same tax authority.

VAT. Revenue, expenses and assets are recognized net of the amount of VAT, if applicable.

When VAT from sales of goods and/or services (output VAT) exceeds VAT passed on from purchases of goods or services (input VAT), the excess is recognized as payable in the statement of financial position. When VAT passed on from purchases of goods or services (input VAT) exceeds



VAT from sales of goods and/or services (output VAT), the excess is recognized as an asset in the statement of financial position to the extent of the recoverable amount.

Earnings (Loss) Per Share (EPS) attributable to the Equity Holders of the Parent Company Basic EPS amounts are calculated by dividing the net income or loss (less preferred shares, if any) attributable to equity holders of the Parent Company for the year over the weighted average number of common shares outstanding (net of treasury shares and PDRs) during the year, with retroactive adjustments for any stock dividends and stock split.

Diluted EPS amounts are computed in the same manner, adjusted for the dilutive effect of any potential common shares. As the Group has no dilutive potential common shares outstanding, basic and diluted EPS are stated at the same amount.

# Contingencies

Contingent liabilities are not recognized in the consolidated financial statements. These are disclosed in the notes to consolidated financial statements unless the possibility of an outflow of resources embodying economic benefits is remote. Contingent assets are not recognized in the consolidated financial statements but disclosed in the notes to consolidated financial statements when an inflow of economic benefits is probable.

#### Events after Financial Reporting Date

Any event after financial reporting date that provides additional information about the Group's financial position at financial reporting date (adjusting events) are reflected in the consolidated financial statements. Events after financial reporting date that are not adjusting events are disclosed in the notes to consolidated financial statements, when material.

#### Segment Reporting

For management purposes, the Group's operating businesses are organized and managed separately into two (2) business activities. Such business segments are the bases upon which the Group reports its operating segment information. The Group operates in three (3) geographical areas where it derives its revenue. Financial information on segment reporting is presented in Note 5.

#### **Future Changes in Accounting Policies**

The standards, amendments and interpretations that are issued, but not yet effective as at December 31, 2022 are disclosed in the next section. The Group intends to adopt these standards, if applicable, when these become effective. Adoption of these pronouncements is not expected to have a significant impact on the Group's consolidated financial statements unless otherwise indicated.

# Effective beginning on or after January 1, 2023

Amendments to PAS 1 and PFRS Practice Statement 2, Disclosure of Accounting Policies

The amendments provide guidance and examples to help entities apply materiality judgements to accounting policy disclosures. The amendments aim to help entities provide accounting policy disclosures that are more useful by:

- Replacing the requirement for entities to disclose their 'significant' accounting policies with a requirement to disclose their 'material' accounting policies, and
- Adding guidance on how entities apply the concept of materiality in making decisions about accounting policy disclosures



The amendments to the Practice Statement provide non-mandatory guidance. Meanwhile, the amendments to PAS 1 are effective for annual periods beginning on or after January 1, 2023. Early application is permitted as long as this fact is disclosed. The amendments are not expected to have a material impact on the Group.

Amendments to PAS 8, Definition of Accounting Estimates

The amendments introduce a new definition of accounting estimates and clarify the distinction between changes in accounting estimates and changes in accounting policies and the correction of errors. Also, the amendments clarify that the effects on an accounting estimate of a change in an input or a change in a measurement technique are changes in accounting estimates if they do not result from the correction of prior period errors.

An entity applies the amendments to changes in accounting policies and changes in accounting estimates that occur on or after January 1, 2023 with earlier adoption permitted. The amendments are not expected to have a material impact on the Group.

• Amendments to PAS 12, Deferred Tax related to Assets and Liabilities arising from a Single Transaction

The amendments narrow the scope of the initial recognition exception under PAS 12, so that it no longer applies to transactions that give rise to equal taxable and deductible temporary differences.

The amendments also clarify that where payments that settle a liability are deductible for tax purposes, it is a matter of judgement (having considered the applicable tax law) whether such deductions are attributable for tax purposes to the liability recognized in the financial statements (and interest expense) or to the related asset component (and interest expense).

An entity applies the amendments to transactions that occur on or after the beginning of the earliest comparative period presented for annual reporting periods on or after January 1, 2023.

Effective beginning on or after January 1, 2024

Amendments to PAS 1, Classification of Liabilities as Current or Non-current

The amendments clarify paragraphs 69 to 76 of PAS 1, *Presentation of Financial Statements*, to specify the requirements for classifying liabilities as current or non-current. The amendments clarify:

- What is meant by a right to defer settlement
- That a right to defer must exist at the end of the reporting period
- That classification is unaffected by the likelihood that an entity will exercise its deferral right
- That only if an embedded derivative in a convertible liability is itself an equity instrument would the terms of a liability not impact its classification

The amendments are effective for annual reporting periods beginning on or after January 1, 2024 and must be applied retrospectively.



Amendments to PFRS 16, *Lease Liability in a Sale and Leaseback* 

The amendments specify how a seller-lessee measures the lease liability arising in a sale and leaseback transaction in a way that it does not recognize any amount of the gain or loss that relates to the right of use retained.

The amendments are effective for annual reporting periods beginning on or after January 1, 2024 and must be applied retrospectively. Earlier adoption is permitted and that fact must be disclosed.

#### Effective beginning on or after January 1, 2025

• PFRS 17, Insurance Contracts

PFRS 17 is a comprehensive new accounting standard for insurance contracts covering recognition and measurement, presentation and disclosure. Once effective, PFRS 17 will replace PFRS 4, *Insurance Contracts*. This new standard on insurance contracts applies to all types of insurance contracts (i.e., life, non-life, direct insurance and re-insurance), regardless of the type of entities that issue them, as well as to certain guarantees and financial instruments with discretionary participation features. A few scope exceptions will apply.

The overall objective of PFRS 17 is to provide an accounting model for insurance contracts that is more useful and consistent for insurers. In contrast to the requirements in PFRS 4, which are largely based on grandfathering previous local accounting policies, PFRS 17 provides a comprehensive model for insurance contracts, covering all relevant accounting aspects. The core of PFRS 17 is the general model, supplemented by:

- A specific adaptation for contracts with direct participation features (the variable fee approach)
- A simplified approach (the premium allocation approach) mainly for short-duration contracts

On December 15, 2021, the FRSC amended the mandatory effective date of PFRS 17 from January 1, 2023 to January 1, 2025. This is consistent with Circular Letter No. 2020-62 issued by the Insurance Commission which deferred the implementation of PFRS 17 by two (2) years after its effective date as decided by the IASB.

PFRS 17 is effective for reporting periods beginning on or after January 1, 2025, with comparative figures required. Early application is permitted.

#### Deferred effectivity

• Amendments to PFRS 10, Consolidated Financial Statements, and PAS 28, Sale or Contribution of Assets between an Investor and its Associate or Joint Venture

The amendments address the conflict between PFRS 10 and PAS 28 in dealing with the loss of control of a subsidiary that is sold or contributed to an associate or joint venture. The amendments clarify that a full gain or loss is recognized when a transfer to an associate or joint venture involves a business as defined in PFRS 3. Any gain or loss resulting from the sale or contribution of assets that does not constitute a business, however, is recognized only to the extent of unrelated investors' interests in the associate or joint venture.



On January 13, 2016, the Financial Reporting Standards Council deferred the original effective date of January 1, 2016 of the said amendments until the IASB completes its broader review of the research project on equity accounting that may result in the simplification of accounting for such transactions and of other aspects of accounting for associates and joint ventures.

The Group continues to assess the impact of the new and amended accounting standards and interpretations effective subsequent to December 31, 2022 financial statements. Additional disclosures required by these amendments will be included in the consolidated financial statements when these amendments are adopted.

### 3. Management's Use of Judgments, Estimates and Assumptions

The Group's consolidated financial statements prepared under PFRSs require management to make judgments and estimates that affect amounts reported in the consolidated financial statements and related notes. Future events may occur which will cause the judgments and assumptions used in arriving at the estimates to change. The effects of any change in judgments and estimates are reflected in the consolidated financial statements as they become reasonably determinable.

Judgments and estimates are continually evaluated and are based on historical experience and other factors, including expectations of future events that are believed to be reasonable under the circumstances.

The Group based its assumptions and estimates on parameters available when the financial statements were prepared. Existing circumstances and assumptions about future developments, however, may change due to market changes or circumstances arising that are beyond the control of the Group. Such changes are reflected in the assumptions when they occur.

#### Judgments

In the process of applying the Group's accounting policies, management has made the following judgments, apart from those involving estimations, which have the most significant effect on the amounts recognized in the consolidated financial statements.

#### Going Concern Assessment

As discussed in Note 1, the Group incurred net losses of  $\mathbb{P}2.6$  billion,  $\mathbb{P}5.7$  billion and  $\mathbb{P}13.5$  billion for the years ended December 31, 2022, 2021 and 2020, respectively. The Group's current liabilities exceeded its current assets by  $\mathbb{P}2.7$  billion and  $\mathbb{P}1.0$  billion as of December 31, 2022 and 2021, respectively. Moreover, the Parent Company is required to maintain certain financial ratios and the effectivity of the standstill provision in the Parent Company's Omnibus Intercreditor and Security Agreement with its lenders will expire on June 30, 2023 (refer to Note 18). These conditions indicate that a material uncertainty exists that may cast significant doubt on the Group's ability to continue as a going concern and, therefore, the Group may not be able to realize its assets and discharge its liabilities in the normal course of business.

To address the impact of the factors which indicate that there is a material uncertainty in the Group's ability to continue as a going concern:

1. The Group has and will continue to pursue partnerships with various reputable companies that will allow the Parent Company to share its produced content nationwide.



- 2. The Group continues to operate in other businesses that do not require a legislative franchise, such as, international licensing and distribution, digital and cable businesses, as well as, continue with the syndication of content through various streaming services.
- 3. The Company has adopted and continues to implement cost control measures and reducing general and administrative expenses or overhead, rationalizing capital expenditures, and streamlining its manpower requirements.
- 4. The Parent Company continues to service its loan obligations with its creditor banks. The Parent Company is in discussions with its lenders to address the effect of the expiry of the standstill, including, but not limited to, the waiver of financial ratios for 2023 and the long-stop date, possible options for the early settlement of the loan through sale of certain properties, and possible restructuring of the remaining loan balance.
- 5. The Group continues to explore and intends to pursue all available remedies and courses of action, and will comply with relevant legal, regulatory and contractual requirements, to be able to sustain its current and future business operations, which do not necessarily involve broadcast only.

After considering the responses of the Group to address these uncertainties, management assessed that the Group will be able to maintain its positive cash position and settle its liabilities as they fall due within 12 months from the end of the reporting period. Accordingly, the consolidated financial statements are prepared on a going concern basis.

*Revenue from Contracts with Customers.* The Group applied the following judgments that significantly affect the determination of the amount and timing of revenue from contracts with customers:

*a. Identifying Performance Obligations.* The Group identifies performance obligations by considering whether the promised goods or services in the contract are distinct goods or services. A good or service is distinct when the customer can benefit from the good or service on its own or together with other resources that are readily available to the customer and the Group's promise to transfer the good or service to the customer is separately identifiable from the other promises in the contract.

Revenues earned from multiple element arrangements are split into separately identifiable performance obligations based on their relative stand-alone selling price to reflect the substance of the transaction.

In relation to the subscription business, Sky Cable offers bundled cable and broadband services and is assessed as two separate performance obligations. The performance obligations to deliver cable television and broadband services on a monthly basis qualify as performance obligations satisfied over time since the customer simultaneously receives and consumes the benefit provided by the Group's performance.



- *b. Principal versus Agent Consideration.* The Group enters into contracts with its customers. The Group determined that it controls the goods and services before they are transferred to customers, and it has the ability to direct their use. The following factors indicate that the Group controls the goods and services before they are being transferred to customers. Therefore, the Group determined that it is a principal in these contracts.
  - The Group is primarily responsible for fulfilling the promise to provide the specified goods and services.
  - The Group has inventory risk on the goods and services before these are transferred to the customer.
  - The Group has discretion in establishing the prices for the other party's goods or services and, therefore, the benefit that the Group can receive from those goods or services is not limited. It is incumbent upon the Group to establish the price of its services to be offered to its customers.
  - The Group's consideration in these contracts is the entire consideration billed to the service provider.

Based on the foregoing, the Group is considered the principal in its contracts with its customers. It has the primary obligation to provide the services to them.

*c. Revenue Recognition.* The Group recognizes revenue over time or at a point in time depending on its evaluation of when the customer obtains control of the promised goods or services.

The subscription revenue from cable and broadband service, because transfer of control is assessed to be over the contract period, is recognized monthly as the Group provides the service. The related installation service is not distinct from the cable and broadband service, revenue is recognized over the period the cable and broadband services are provided to the customer.

For licensing, judgment is exercised in determining whether the Group can recognize revenue outright or over the license period. The Group recognizes revenue over the license period if all of the following criteria are met; otherwise, revenue is recognized outright:

- the contract requires, or the customer reasonably expects, that the Group will undertake activities that significantly affect the intellectual property to which the customer has rights
- the rights granted by the license directly expose the customer to any positive or negative effects of the Group's activities
- those activities do not result in the transfer of a good or a service to the customer as those activities occur.

Revenues from other revenue streams are recognized at a point in time when control over goods or services is transferred.

*Determination of Functional Currency.* The Parent Company and all other subsidiaries, except for foreign subsidiaries, have determined that their functional currency is the Philippine peso. The Philippine peso is the currency of the primary economic environment in which the Parent Company and all other subsidiaries, except for foreign subsidiaries, operate. The Philippine peso is also the currency that mainly influences the sale of goods and services as well as the costs of selling such goods and providing such services.

Each foreign subsidiary determines its functional currency (i.e., USD, GBP, JPY, AUD, CAD, EUR or SGD). Thus, the accounts of foreign subsidiaries were translated to Philippine peso for purposes of consolidation to the Group's accounts.



Determination of lease term of contracts with renewal and termination options – Group as Lessee. The Group has several lease contracts that include extension and termination options. The Group applies judgement in evaluating whether it is reasonably certain whether or not to exercise the option to renew or terminate the lease. That is, it considers all relevant factors that create an economic incentive for it to exercise either the renewal or termination. After the commencement date, the Group reassesses the lease term if there is a significant event or change in circumstances that is within its control and affects its ability to exercise or not to exercise the option to renew or to terminate (e.g., construction of significant leasehold improvements or significant customization to the leased asset).

- 40 -

The Group included the renewal period as part of the lease term for leases of office spaces and warehouses with shorter non-cancellable period (i.e., three to five years). The Group typically exercises its option to renew for these leases because there will be a significant negative effect on operations if a replacement asset is not readily available. Furthermore, the periods covered by termination options are included as part of the lease term only when they are reasonably certain not to be exercised.

Leases - Estimating the Incremental Borrowing Rate. The Group cannot readily determine the interest rate implicit in the lease, therefore, it uses its incremental borrowing rate (IBR) to measure lease liabilities. The IBR is the rate of interest that the Group would have to pay to borrow over a similar term, and with a similar security, the funds necessary to obtain an asset of a similar value to the right-of-use asset in a similar economic environment. The IBR therefore reflects what the Group 'would have to pay', which requires estimation when no observable rates are available (such as for subsidiaries that do not enter into financing transactions) or when they need to be adjusted to reflect the terms and conditions of the lease (for example, when leases are not in the subsidiary's functional currency). The Group estimates the IBR using observable inputs (such as market interest rates) when available and is required to make certain entity-specific estimates (such as the subsidiary's stand-alone credit rating) (see Note 32).

#### Estimates and Assumptions

The key assumptions concerning the future and other key sources of estimation at the financial reporting date that have a significant risk of causing a material adjustment to the carrying amounts of assets and liabilities within the next financial year are discussed below.

#### Allowance for ECL

- a. Definition of Default and Credit-Impaired Financial Assets. Under PFRS 9, the Group defines a financial instrument as in default, which is fully aligned with the definition of credit-impaired, when it meets one or more of the following criteria:
  - Quantitative Criteria. The borrower is generally more than 60 to 90 days past due on its contractual payments, which is consistent with the Group's definition of default.
  - Qualitative Criteria. The borrower meets unlikeliness to pay criteria, which indicates the borrower is in significant financial difficulty. These are instances where:
    - a. The borrower is experiencing financial difficulty or is insolvent;
    - b. The borrower is in breach of financial covenant(s); or
    - c. It is becoming probable that the borrower will enter bankruptcy or other financial reorganization.

The criteria above have been applied to all financial instruments held by the Group and are consistent with the definition of default used for internal credit risk management purposes. The default definition has been applied consistently to model the probability of default (PD), loss given default (LGD) and exposure at default (EAD) throughout the Group's ECL calculation.



*b. Simplified Approach for Trade and Other Receivables.* The Group uses a provision matrix to calculate ECLs for trade and other receivables. The provision rates are based on days past due for groupings of various customer segments that have similar loss patterns.

The provision matrix is initially based on the Group's historical observed default rates. The Group calibrates the matrix to adjust the historical credit loss experience with forward-looking information. At every financial reporting date, the historical observed default rates are updated and changes in the forward-looking estimates are analyzed.

The assessment of the correlation between historical observed default rates, forecast economic conditions and ECLs is a significant estimate. The amount of ECLs is sensitive to changes in circumstances and of forecast economic conditions. The Group's historical credit loss experience and forecast of economic conditions may also not be representative of customer's actual default in the future.

*c. Macro-economic Forecasts and Forward-looking Information*. Macro-economic forecasts are determined by evaluating a range of possible outcomes and using reasonable and supportable information that is available without undue cost and effort at the reporting date about past events, current conditions and forecasts of future economic conditions.

The Group takes into consideration different macro-economic variables to ensure linear relationship between internal rates and outside factors. Regression analysis was used to objectively determine which variables to use.

Predicted relationship between the key indicators and default and loss rates on various portfolios of financial assets have been developed based on analyzing historical data over the past 3 years. The methodologies and assumptions including any forecasts of future economic conditions are reviewed regularly.

In light of COVID-19 pandemic, the Group reviewed the conduct of its impairment assessment and ECL methodology. The Group also reassessed the framework for macroeconomic overlay, incorporating pandemic scenarios to ensure that changes in economic conditions are captured in the ECL calculations.

Provision for ECL amounted to P363 million, P159 million and P1,411 million in 2022, 2021 and 2020, respectively (see Notes 7 and 27). Trade and other receivables, net of allowance for ECL, amounted to P4.7 billion and P5.2 billion as at December 31, 2022 and 2021, respectively. Allowance for ECL amounted to P2.9 billion and P2.6 billion as at December 31, 2022 and 2021, respectively. respectively (see Note 7).

*Estimated Useful Lives of Property and Equipment, Investment Properties and Intangible Assets.* The useful life of each item of the Group's property and equipment, investment properties and intangible assets with finite life is estimated based on the period over which the asset is expected to be available for use. Estimation for property and equipment and investment properties is based on a collective assessment of industry practice, internal technical evaluation and experience with similar assets while for intangible assets with finite life, estimated life is based on the life of agreement covering such intangibles or based on expected future benefits. The estimated useful life of each asset is reviewed periodically and updated if expectations differ from previous estimates due to physical wear and tear, technical or commercial obsolescence and legal or other limits on the use of these assets. However, it is possible that future financial performance could be materially affected by changes in the estimates brought about by changes in the aforementioned factors. The amounts and timing of recording the depreciation and amortization for any year, with regard to the property and equipment, investment



properties and intangible assets would be affected by changes in these factors and circumstances. A reduction in the estimated useful life of any of the property and equipment, investment properties or intangible assets would increase the recorded expenses and decrease noncurrent assets.

In 2022, there was a change in useful life of the Group's trademarks from indefinite life (for 2021 and prior years) to remaining useful life of 15 years to reflect the expected pattern of economic benefits from the assets based on management's assessment.

This is accounted for prospectively starting 2022 as a change in accounting estimate, thereby increasing the amortization expense of the Group by P74 million in 2022 and for each succeeding year until the end of its useful life.

In 2021, there was a change in useful life of the Group's studio properties from 3 years to 10-15 years to reflect the expected pattern of economic benefits from the assets based on management's assessment. This was accounted for prospectively starting 2021 as a change in accounting estimate thereby decreasing depreciation expense by P139 million in 2021 and for each succeeding year until the end of its useful life. The depreciation for these assets were recognized in 2021 when they became available for use.

There were no changes in the estimated useful lives of property and equipment, other intangible assets and investment properties in 2020.

The carrying values of depreciable property and equipment, investment properties and intangible assets with finite life are as follows (see Notes 10, 11 and 12):

	2022	2021
Property and equipment	<b>₽19,608,242</b>	₽19,612,349
Program rights	1,432,822	2,116,565
Trademarks	1,037,665	-
Movie in-process and filmed entertainment	1,032,304	991,222
Customer relationships	353,645	439,820
Cable channels	192,224	232,826
Story and publication, video rights, and record		
master	108,030	110,677
Production and distribution business - Middle East	2,777	3,000
Investment properties	1,266	1,294
Digital platforms	3	3

Amortization of Program Rights. The Group reviews its program rights inventory and plans for its usage across different platforms to maximize its benefits. The Group amortizes program rights based on usage or specific term.

Program rights amounted to P1.4 billion and P2.1 billion as at December 31, 2022 and 2021, respectively (see Note 12).



*Impairment of Nonfinancial Assets.* The Group assesses impairment on nonfinancial assets (enumerated in the following table other than inventories) whenever events or changes in circumstances indicate that the carrying amount of an asset may not be recoverable. The factors that the Group considers important which could trigger an impairment review include the following:

- significant under-performance relative to expected historical or projected future operating results;
- significant changes in the manner of use of the acquired assets or the strategy for overall business; and
- significant negative industry or economic trends.

The Group recognizes an impairment loss whenever the carrying amount of an asset exceeds its recoverable amount. The recoverable amount is computed using the value in use approach. Recoverable amounts are estimated for individual assets or, if it is not possible, for the cash-generating unit to which the asset belongs.

The Group determined the consequences of the Resolution passed by the House Committee on Legislative Franchises denying the franchise application of the Parent Company as impairment indicators on its nonfinancial assets, including, among others, the Parent Company's towers, transmission, television, radio, movie and auxiliary equipment, program rights and inventories.

The carrying values of nonfinancial assets as at December 31, 2022 and 2021 are as follows (see Notes 9, 10, 11, 12, 14 and 15):

	2022	2021
Property and equipment	<b>₽24,461,485</b>	₽26,285,854
Program rights	1,432,822	2,116,565
Trademarks	1,037,665	—
Movie in-process and filmed entertainment	1,032,304	991,222
Customer relationships	353,645	439,820
Tax credits - net of allowance for impairment	340,754	380,701
Preproduction expenses	255,442	368,629
Cable channels	192,224	232,826
Investments in associates and joint venture	116,477	121,775
Story and publication, video rights, and record master	108,030	110,677
Production and distribution business - Middle East	2,777	3,000
Investment properties	1,266	1,294
Digital platforms	3	3

The Group recognized impairment losses amounting to P48 million and P76 million, relating to its property and equipment, movie in-progress and filmed entertainment and tax credits, in 2022 and 2021, respectively (see Notes 10, 12 and 16).

Recoverability testing requires an estimation of the fair value of the cash-generating units to which certain nonfinancial assets are allocated. Certain nonfinancial assets have been allocated to one cash-generating unit which is also the operating entity. Estimating the recoverable amount of the cash-generating unit involves significant assumptions about the future results of the business such as revenue growth and gross margins in its cable and digital platform, advertising and syndication businesses, and discount rates which were applied to cash flow forecasts, including the impact of COVID-19. The cash flow forecasts were based on financial budgets approved by senior management of the Group covering a five-year period.



The impairment on nonfinancial assets is determined by comparing: (a) the carrying amount of the cash-generating unit; and (b) the higher of is fair value less cost to sell or its value in use which is the present value of the annual projected cash flows for five years and the present value of the terminal value computed under the discounted cash flow method.

As of December 31, 2022 and 2021, the recoverable amount of certain assets was determined using its fair value less cost to sell or using income approach based on discounted cash flow techniques where expected cash flow from the use of the assets were projected and discounted using the appropriate discount rate reflective of the market expectations. The recoverable amount is most sensitive to the inputs used in the valuation which are lease income growth rate and discount rate.

The key assumptions used, after consideration of the impact of COVID-19, in the impairment test of goodwill, cable channels, trademarks and licenses are as follows:

a. Gross Revenue

On the average, gross revenue of the Parent Company over the next five years were projected to grow in line with the economy or with nominal Gross Domestic Product. This assumes that the market share of the Group in their respective industries will be flat on the assumption that the industries also grow at par with the economy. Historically, advertising spending growth had a direct correlation with economic growth. Perpetuity growth rates of 4.8% in 2022 and 3.5% in 2021 were assumed at the end of the five-year forecast period.

b. Operating Expenses

On the average, operating expenses were projected to increase at a single-digit growth rate and at a slower pace than revenue.

c. Gross Margins

Increased efficiencies over the next five years are expected to result in margin improvements.

d. Discount Rate

The discount rate used to arrive at the present value of future cash flows was the Parent Company's Weighted Average Cost of Capital (WACC). WACC was based on the appropriate weights of debt and equity, which were multiplied with the assumed costs of debt and equity.

The discount rates applied to the cash flow projections are 7.2% in 2022 and 7.9% in 2021.

*Estimation of net realizable values*. Net realizable values of inventories are assessed regularly based on the prevailing selling prices of inventories less the estimated cost necessary to sell. Increase in the net realizable value will increase the carrying amount of inventories but only to the extent of their original acquisition costs.

Merchandise inventories amounted to P264 million and P386 million as of December 31, 2022 and 2021, respectively. Inventory losses amounted to P1 million, P83 million and P606 million in 2022, 2021 and 2020, respectively (see Note 8).

*Recoverability of Goodwill, Trademarks and IP Block.* The Group performs recoverability testing annually or more frequently when there are indications of impairment for goodwill and intangible assets with indefinite lives. Until December 31, 2021, the Group has identified that trademarks and IP block have indefinite lives. Effective January 1, 2022, in view of the change in the expected pattern of



economic benefits from the assets, the Group revised the estimated useful life and amortization method of trademarks from indefinite life to 15 years.

Recoverability testing requires an estimation of the value-in-use of the cash-generating units to which goodwill, cable channels, trademarks, licenses and IP block to operate wireless business are allocated.

The impairment on goodwill, cable channels, trademarks, licenses and IP block is determined by comparing: (a) the carrying amount of the cash-generating unit; and (b) the present value of the annual projected cash flows for five years and the present value of the terminal value computed under the discounted cash flow method.

The key assumptions used, after consideration of the impact of COVID-19, in the impairment test of goodwill, cable channels, trademarks and licenses are as follows:

a. Gross Revenue

On the average, gross revenue of the subsidiaries over the next five years were projected to grow in line with the economy or with nominal Gross Domestic Product. This assumes that the market share of the subsidiaries in their respective industries will be flat on the assumption that the industries also grow at par with the economy. Historically, advertising spending growth had a direct correlation with economic growth. The Group assumed average perpetuity growth rate of 4.8% in 2022 and 3.5% in 2021 at the end of the five-year forecast period.

b. Operating Expenses

On the average, operating expenses were projected to increase at a single-digit growth rate and at a slower pace than revenue.

c. Gross Margins

Increased efficiencies over the next five years are expected to result in margin improvements.

d. Discount Rate

The discount rate used to arrive at the present value of future cash flows was the Group's Weighted Average Cost of Capital (WACC). WACC was based on the appropriate weights of debt and equity, which were multiplied with the assumed costs of debt and equity. The discount rates applied to the cash flow projections range from 7.2% to 8.0% in 2022 and 2021, respectively.

The carrying values of goodwill and intangible assets with indefinite useful lives as at December 31, 2022 and 2021 are as follows (see Note 12):

	2022	2021
Goodwill	₽4,767,479	₽4,743,970
IP block	37,804	37,804
Trademarks*	_	1,111,784
* Effective January 1, 2022, in view of the change in the expected patte	ern of economic benefits from the as	sets, the Group

\* Effective January 1, 2022, in view of the change in the expected pattern of economic benefits from the assets, the Group revised the estimated useful life and amortization method of trademarks from indefinite life to 15 years.

*Present Value of Pension Obligation and Other Employee Benefits.* The cost of defined benefit obligation is determined using actuarial valuations. The actuarial valuation involves making assumptions such as discount rates and future salary increases, among others. Due to the complexity of the valuation, the underlying assumptions and its long-term nature, defined benefit obligations are highly sensitive to changes in these assumptions. All assumptions are reviewed at each financial reporting date.



In determining the appropriate discount rate, management considers the interest rates of government bonds that are denominated in the currency in which the benefits will be paid, with extrapolated maturities corresponding to the expected duration of the defined benefit obligation. Future salary increases are based on expected future inflation rates for the specific country.

Further details about the assumptions used are provided in Note 30.

Employee leave entitlements that is expected to be settled within one year from reporting date is classified as a current liability in the consolidated statement of financial position. Otherwise, this is classified as part of the noncurrent portion of other employee benefits liability. Accrued pension obligation and other employee benefits of the Group amounted to P6.1 billion and P6.9 billion as at December 31, 2022 and 2021 (see Note 30).

*Taxes.* Uncertainties exist with respect to the interpretation of complex tax regulations, changes in tax laws, and the amount and timing of future taxable income. Given the diversity of the Group's businesses and the long-term nature and complexity of existing contractual agreements or the nature of the business itself, changes in differences arising between the actual results and the assumptions made, or future changes to such assumptions, could necessitate future adjustments to tax income and expense already recorded. The Group establishes provisions, based on reasonable estimates, for possible consequences of audits by the tax authorities under which the Group operates. The amount of such provisions is based on various factors, such as experience of previous tax audits and differing interpretations of tax regulations by the taxable entity and the responsible tax authority. Such differences in interpretation may arise for a wide variety of issues depending on the conditions prevailing in the respective domicile or to the operations of the Group.

Deferred tax assets are recognized for unused tax losses to the extent that it is probable that taxable profit will be available against which the losses can be utilized. Management's assessment of the deferred tax assets to be recognized involves significant judgements and is based on assumptions regarding the entities' current performance, future plans for the business and tax planning strategies. Management exercised judgement on the financial forecast used in determining the forecasted taxable income of the entities, including the timing of reversal of future taxable and deductible temporary differences.

As at December 31, 2022 and 2021, the Group recognized gross deferred tax assets amounting to P1,530 million and P1,098 million, respectively. From this amount, P1,663 million and P857 million as at December 31, 2022 and 2021, respectively, relates to significant subsidiaries that incurred net losses and/or are in a capital deficiency position. Management has determined that there is sufficient taxable profit against which these recognized deferred tax assets will be realized, after consideration of the impact of COVID-19. The Group did not recognize deferred tax assets from the Parent Company and certain subsidiaries amounting to P9,913 million and P9,917 million as at December 31, 2022 and 2021, respectively, as management believes that sufficient future taxable profit will not be available to allow these deferred tax assets to be utilized (see Note 29).

*Provisions and Contingencies.* The Group is currently involved in various legal proceedings and periodic examinations by tax authorities, which may result in taxation issues due to different interpretation and implementation of the relevant laws and regulations. Significant estimates and judgment are made by management regarding the outcome of these legal proceedings and tax examinations. The Group's estimate of the costs of the resolution of these claims has been developed in consultation with their external legal counsels and considering the correspondences with relevant tax authorities and any relevant historical and recent judgments issued by the court or tax authorities. Any change on these assumptions and the estimates may have a material impact on the Group's consolidated financial statements (see Note 37).



#### 4. Significant Acquisitions, Re-organization and Material Noncontrolling Interests

#### Significant Acquisitions and Re-organization

a. Subscription Agreement between Sky Cable, Sky Vision, Sampaquita Communications PTE LTD (Sampaquita) and the Parent Company

On December 18, 2017, Sky Cable, Sky Vision, Sampaquita and the Parent Company entered into a subscription agreement with the following salient provisions:

- The Parent Company agreed to subscribe to 162,373,928 PDRs for ₽9.6853 per PDR from Sky Vision.
- Sky Cable agreed to offer 314,910,225 shares to its shareholders from an increase in capital stock. Sky Vision agreed to subscribe to 288,338,018 offered shares and the Parent Company agreed to subscribe to 26,572,207 offered shares for ₽9.6853 per share.

The Parent Company and Sampaquita agreed that the following aggregate economic interests shall be maintained:

- ABS-CBN, Lopez Holdings Corporation, Lopez, Inc. and Sky Vision shall have an aggregate economic interest of at least 59.4% of the total issued share capital of Sky Cable on a fully diluted basis; and
- Sampaquita shall have an aggregate economic interest of 40% of the total issued share capital of Sky Cable on a fully diluted basis.

On December 19, 2017, the Parent Company and Sky Vision paid Sky Cable their respective subscription for shares. The Parent Company and Sampaquita also paid Sky Vision their subscription for PDRs. The payment of Sampaquita of P1.2 billion is recorded as "Deposits for future subscription" under "Trade and Other Payables" account. As at March 14, 2023, the PDR instruments remain unissued.

#### Material Noncontrolling Interests

Financial information of subsidiaries that have material noncontrolling interests is provided below.

#### Proportion of Equity Interest Held by Noncontrolling Interests

		Percent	tage
	Place of		
Company	Incorporation	2022	2021
Sky Cable Corporation and Subsidiaries	Philippines	40.6%	40.6%
Sapientis Holdings Corporation and Subsidiaries ABS-CBN Theme Parks and Resorts Holdings,	Philippines	30.7%	30.7%
Inc. and Subsidiaries	Philippines	27.0%	27.0%



Company	2022	2021
Sapientis Holdings Corporation and Subsidiaries	(₽2,417,531)	(₽2,416,545)
Sky Cable Corporation and Subsidiaries	1,589,146	1,921,071
ABS-CBN Theme Parks and Resorts Holdings, Inc. and		
Subsidiaries	(536,629)	(585,013)

#### Net Income (Loss) Attributable to Material Noncontrolling Interests

	Years Ended December 31		
Company	2022	2021	2020
Sky Cable Corporation and			
Subsidiaries	(₽162,685)	(₽63,351)	₽2,195
Sapientis Holdings Corporation and			
Subsidiaries	(986)	49,790	(32,630)
ABS-CBN Theme Parks and Resorts			
Holdings, Inc. and Subsidiaries	(11,922)	(17,776)	(43,941)

The summarized financial information of Sky Cable, Sapientis, and ABS-CBN Theme Parks are provided in the succeeding section. This information is based on amounts before intercompany eliminations and after fair value adjustments.

#### a. Sky Cable

#### Summarized Consolidated Statements of Financial Position

	2022	2021
Cash and cash equivalents	<b>₽</b> 545,065	₽718,694
Other current assets	2,398,748	2,195,148
Goodwill	4,491,817	4,491,817
Trademarks	1,037,665	1,111,784
Customer relationships	353,645	439,819
Other noncurrent assets	17,193,929	16,263,177
Current liabilities	(6,468,973)	(5,083,954)
Noncurrent liabilities	(7,663,063)	(7,410,109)

Summarized Consolidated Statements of Comprehensive Income

	Years Ended December 31		
	2022	2021	2020
Revenue	₽8,097,124	₽8,482,817	₽9,603,622
Cost of services	(6,715,866)	(6,823,068)	(7,548,712)
General and administrative expenses	(1,879,645)	(1,444,953)	(2,015,125)
Finance costs	(278,329)	(250,954)	(271,609)
Other income - net	327,406	380,886	251,698
Income (loss) before income tax	(449,310)	338,728	19,874
Provision for (benefit from) income			
tax	(64,443)	483,050	5,962
Net income (loss)	(384,867)	(144,322)	13,912
Other comprehensive loss	256,912	143,663	(212,352)
Total comprehensive income (loss)	(₽127,955)	(₽659)	(₽198,440)



# Summarized Consolidated Statements of Cash Flows

	Years Ended December 31		
	2022	2021	2020
Operating	₽1,474,813	₽1,126,357	₽2,195,906
Investing	(1,435,766)	(3,287,376)	(2,993,715)
Financing	(212,676)	668,984	(385,527)
Net decrease in cash and cash			
equivalents	( <b>₽173,629</b> )	(₽1,492,035)	(₽1,183,336)

### b. Sapientis

# Summarized Consolidated Statements of Financial Position

	2022	2021
Cash and cash equivalents	₽2,592	₽2,584
Other current assets	953,768	951,862
Current liabilities	(5,960,536)	(5,955,358)
Noncurrent liabilities	(3,007,664)	(3,007,664)

# Summarized Consolidated Statements of Comprehensive Income

	Years Ended December 31		
	2022	2021	2020
Revenue	₽–	₽–	₽-
Cost of services	-	_	(3,816)
General and administrative expenses	(2,614)	(5,843)	(102,151)
Finance costs	-	(417)	(774)
Other income - net	(651)	18,792	256
Loss before income tax	(3,265)	12,532	(106,485)
Provision for (benefit from) income			
tax	_	(149,594)	(47)
Net income (loss)	(3,265)	162,126	(106,438)
Other comprehensive loss	_	_	_
Total comprehensive income (loss)	( <b>P3,265</b> )	₽162,126	(₽106,438)

# Summarized Consolidated Statements of Cash Flows

	Years Ended December 31					
	2022	2021	2020			
Operating	₽8	(₽146,522)	(₽6,752)			
Investing	_	150,168	7,194			
Financing	_	(3,677)	(5,744)			
Net decrease in cash and cash						
equivalents	₽8	(₽31)	(₽5,302)			



#### c. ABS-CBN Theme Parks

Summarized Consolidated Statements of Financial Position

	2022	2021
Cash and cash equivalents	₽1,691	₽3,382
Other current assets	13,931	10,622
Current liabilities	(1,508,484)	(1,459,123)
Noncurrent liabilities	(15,080)	(18,597)

Summarized Consolidated Statements of Comprehensive Income

	Years Ended December 31					
	2022	2021	2020			
Revenue	₽-	₽–	₽82,996			
Cost of services	_	(322)	(806)			
General and administrative expenses	(14,064)	(35,068)	(266,797)			
Finance costs	(30,221)	(30,136)	(38,770)			
Other income - net	59	(372)	3,566			
Loss before income tax	(44,226)	(65,898)	(219,811)			
Provision for income tax	-	17	1,016			
Net loss	(44,226)	(65,915)	(220,827)			
Other comprehensive income	_	—	-			
Total comprehensive loss	(₽44,226)	(₽65,915)	(₽220,827)			

Summarized Consolidated Statements of Cash Flows

Years Ended December 31					
2022	2021	2020			
( <b>₽1,691</b> )	(₽20,326)	₽246,207			
_	_	(325)			
_	—	(240,000)			
( <b>₽1,691</b> )	(₽20,326)	₽5,882			
	2022 (₽1,691) _ _	2022         2021           (P1,691)         (P20,326)           -         -           -         -			

#### 5. Segment Information

Segment information is prepared on the following bases:

#### **Business Segments**

For management purposes, the Group is organized into two business activities – Content Production and Distribution and Cable and Broadband. This segmentation is the basis upon which the Group reports its primary segment information.

 Content production and distribution comprise entertainment, news and current affairs, global operations, film and music production, cable channels, publishing, content distribution through digital platforms, and live events and concerts. This consists of local and global content creation and distribution through television and radio broadcasting.



 Cable and Broadband includes cable television and broadband services in Metro Manila and in certain provincial areas in the Philippines.

#### Geographical Segments

The Group operates in three major geographical areas namely, the Philippines, United States and Other Countries. In the Philippines, its home country, the Group is involved in content production and distribution and pay TV. In the United States and in other locations (which include Middle East, Europe, Australia, Canada and Japan), the Group operates its cable and satellite operations to bring its produced content outside the Philippines.

The Group does not have revenue from transactions with a single external customer amounting to 10% or more of the Group's revenues.

#### Inter-segment Transactions

Segment revenue, segment expenses and operating results include transfers among business segments and among geographical segments. The transfers are accounted for at competitive market prices charged to unrelated customers for similar services. Such transfers are eliminated upon consolidation.

The Executive Committee, the Group's chief operating decision maker, monitors operating results of its business segments separately for the purpose of making decisions about resource allocation and performance assessment. Segment performance is evaluated based on operating profit or loss and is measured consistently with operating profit and loss in the consolidated financial statements.

On a consolidated basis, the Group's performance is evaluated based on consolidated net income for the year, earnings before interest, taxes and depreciation and amortization (EBITDA) and EBITDA margin. EBITDA margin pertains to EBITDA divided by gross revenues.

EBITDA and EBITDA margin are non-PFRSs measures.

The Group recognized impairment losses amounting to P0.1 billion and P0.3 billion for Content Production and Distribution in 2022 and 2021, respectively.

	Years Ended December 31					
	2022	2021	2020			
Consolidated EBITDA	₽2,875,540	₽552,637	(₽6,240,828)			
Depreciation and amortization	(3,121,496)	(3,425,454)	(3,591,768)			
Finance costs*	(1,122,382)	(1,167,705)	(1,201,260)			
Amortization of intangible assets**	(891,602)	(1,000,713)	(1,340,496)			
Provision for income tax	(338,922)	(436,222)	(52,271)			
Impairment loss	(49,827)	(352,084)	(1,305,294)			
Interest income	12,740	8,515	201,101			
Consolidated net loss	( <b>P2,635,948</b> )	(₽5,821,026)	(₽13,530,816)			

The following table shows the reconciliation of the consolidated EBITDA to consolidated net income (loss):

\*Excluding bank service charges

\*\*Excluding amortization of movie in-process and filmed entertainment and story and publication, video rights, and record master



Business Segment Data The following tables present revenue and income information and certain asset and liability information regarding business segments for each of the three years in the period ended December 31:

	Content 1	Production and Distri	ibution	C	able and Broadband			Eliminations			Consolidated	
	2022	2021	2020	2022	2021	2020	2022	2021	2020	2022	2021	2020
Revenue												
External sales	P11,666,537	₽9,808,028	₽12,257,547	₽8,097,124	₽8,482,817	₽9,603,622	₽-	₽-	₽-	₽19,763,661	₽18,290,845	₽21,861,169
Inter-segment sales	2,308,509	1,460,748	2,511,745		_	_	(2,308,509)	(1,460,748)	(2,511,745)		_	_
Revenue deductions	(601,691)	(465,641)	(768,178)	_	_	_	34,946	_	326,766	(566,745)	(465,641)	(441,412)
Total revenue	<b>₽13,373,355</b>	₽10,803,135	₽14,001,114	₽8,097,124	₽8,482,817	₽9,603,622	(₽2,273,563)	(₽1,460,748)	(₽2,184,979)	₽19,196,916	₽17,825,204	₽21,419,757
Results												
Operating results	( <b>P4.274.471</b> )	(₽6,373,170)	(₽13.621.708)	(2498,387)	₽194.403	₽39,785	₽518.709	₽1,449,565	₽1.453.804	( <b>P4.254.149</b> )	(₽4,708,809)	(₽12.128.119)
Finance costs	(921,946)	(979,098)	(1,193,658)	(284,099)	(236,561)	(271,609)	74,269	57,957	251,333	(1,131,776)	(1,178,095)	(1,213,934)
Foreign exchange gains (losses) – net	(371,944)	(218,474)	(278,531)	(114,735)	(12,648)	(87,211)	306,987	312,667	(17,054)	(179,692)	81,545	(382,796)
Interest income	50,410	63.028	221,252	7,004	3,444	31,541	(44,674)	(57,957)	(51,692)	12,740	8,515	201,101
Equity in net losses of associates and joint	00,110	05,020	221,202	,,	5,	51,511	(1,0,1)	(51,551)	(01,0)2)		0,010	201,101
ventures	286	(9,607)	(1.776.100)	-	_	_	_	_	1.728.466	286	(9,607)	(47,634)
Other income – net	3,720,474	890,170	451.087	435.137	390.090	307.368	(900.046)	(707,970)	(665,618)	3,255,565	572,290	92.837
Income tax	(403,365)	46,828	(46,309)	64,443	(483,050)	(5,962)	(,,,,,,,,,,,,,,,,,,,,,,,,,,,,,,,,,,,,,,	(/0/,)/0)	(000,010)	(338,922)	(436,222)	(52,271)
Net income (loss)	(₽2,200,556)	(₽6,580,323)	(₽16,243,967)	(₽390,637)	(₽144,322)	₽13,912	(₽44,755)	₽1,054,262	₽2,699,239	(₽2,635,948)	(₽5,670,383)	(₽13,530,816)
EBITDA										₽2,875,540	₽682,887	(₽6,240,828)
EBITDA Margin										15%	4%	(29%)
Assets and Liabilities												
Operating assets	<b>P28,018,488</b>	₽29,612,345	₽35,457,299	₽23,773,522	₽23,850,193	₽24,478,669	( <b>₽3,894,837</b> )	(₽2,291,965)	(₽2,886,225)	₽47,897,174	₽51,170,573	₽57,049,743
Noncurrent assets held for sale	409,442	173,490	1-55,457,299	£23,113,322	+25,850,195	124,478,009	(±3,034,037)	(#2,291,903)	(#2,000,223)	409.442	173,490	1049,745
Investments in associates and joint ventures	16,954,997	15,801,696	15,957,614	-	1,562	1,562	(16,838,520)	(15,681,483)	(15,797,794)	116,477	121,775	161,382
Deferred tax assets	237.369	539,178	433.848	1.293.096	558,772	1,315,992	(10,050,520)	(15,001,405)	(34,788)	1.530.464	1.097.950	1.715.052
Total assets	£45,620,296	₽46,126,709	₽51,848,761	£25,066,618	₽24,410,527	₽25,796,223	(₽20,733,357)	(₽17,973,448)	(₽18,718,807)	£49,953,557	₽52,563,788	₽58,926,177
									• • • •			
Operating liabilities	P14,308,115	₽15,090,327	₽14,881,647	<b>P7,058,608</b>	₽6,742,944	₽6,710,426	(₽3,465,329)	(₽3,268,510)	(₽3,408,838)	₽17,901,394	₽18,564,761	₽18,183,235
Contract liabilities	1,384,982	123,837	64,392	370,029	642,105	692,484	-	-	-	1,755,011	765,942	756,876
Interest-bearing loans and borrowings	13,131,500	15,628,343	16,033,607	4,866,817	4,897,514	5,996,203	(270,000)	(270,000)	(542,556)	17,728,317	20,255,857	21,487,254
Deferred tax liability	481,758	249,762	353,639	-			-			481,758	249,762	353,639
Lease liabilities	571,544	76,999	173,468	601,911	561,162	777,616	(508,782)	(4,762)	(4,762)	664,673	633,399	946,322
Total liabilities	<b>₽29,877,899</b>	₽31,169,268	₽31,506,753	12,897,365	₽12,843,725	₽14,176,729	(₽4,244,111)	(3,543,272)	(₽3,956,156)	₽38,531,153	₽40,469,721	₽41,727,326
Other Segment Information												
Capital expenditures:												
Property and equipment	₽ <b>238,866</b>	₽404,892	₽1,101,867	₽2,411,367	₽3,132,446	₽3,233,871	₽-	₽-	₽-	₽2,650,233	₽3,537,338	₽4,335,738
Intangible assets	85,125	183,992	967,086	149,118	160,914	51,935	-	-	-	234,243	344,906	1,019,021
Depreciation and amortization	2,615,070	2,702,764	5,189,742	2,107,020	2,065,325	1,979,908	(704,005)	(224,447)	(1,409,098)	4,018,085	4,543,642	5,760,552
Noncash expenses other than												
depreciation and amortization	199,956	348,769	372,862	344,302	119,854	786,670	(95,267)	(311,742)	-	448,992	156,881	1,159,532



<u>Geographical Segment Data</u> The following tables present revenue and expenditure and certain asset information regarding geographical segments for each of the three years in the period ended December 31:

		Philippines			United States			Others			Eliminations			Consolidated	
	2022	2021	2020	2022	2021	2020	2022	2021	2020	2022	2021	2020	2022	2021	2020
Revenue															
External sales	P15,623,560	₽14,827,461	₽17,961,491	P3,043,631	₽2,347,178	₽2,340,949	P1,096,470	₽1,116,206	₽1,558,729	₽-	₽-	₽-	P19,763,661	₽18,290,845	₽21,861,169
Inter-segment sales	2,308,509	1,460,748	2,511,745	-	_	_	-	-	-	(2,308,509)	(1,460,748)	(2,511,745)	-	-	-
Revenue deductions	(601,691)	(465,641)	(768,178)	-	_	_	-	-	-	34,946	-	326,766	(566,745)	(465,641)	(441,412)
Total revenue	₽17,330,378	₽15,822,568	₽19,705,058	₽3,043,631	₽2,347,178	₽2,340,949	₽1,096,470	₽1,116,206	₽1,558,729	(₽2,273,563)	(₽1,460,748)	(₽2,184,979)	₽19,196,916	₽17,825,204	₽21,419,757
Assets															
Operating assets	<b>₽40.860.912</b>	₽46.707.139	₽54,268,951	<b>P2,281,998</b>	₽2,098,564	₽1,511,933	P8.621.432	₽4.621.363	₽4,101,334	( <b>P3.894.837</b> )	(₽2,291,965)	(₽2886,225)	P47.869.505	₽51,135,101	₽56,995,993
Noncurrent assets held for sale	409,442	173,490	_	_	_	_			_	_	_	_	409,442	173,490	_
Contract assets	27,669	35,472	53,750	_	_	_	-	_	_	-	_	_	27,669	35,472	53,750
Investments in associates and joint ventures	16,954,997	15,803,258	15,959,176	_	_	_	-	_	_	(16,838,520)	(15,681,483)	(15,797,794)	116,477	121,775	161,382
Deferred tax assets – net	1,454,778	939,361	1,585,052	54,756	144,789	143,880	20,930	13,800	20,908	-	-	(34,788)	1,530,464	1,097,950	1,715,052
Total assets	<b>₽</b> 59,707,798	₽63,658,720	₽71,866,929	₽2,336,754	₽2,243,353	₽1,655,813	P8,642,362	₽4,635,163	₽4,122,242	(P20,733,357)	(₽17,973,448)	(₽18,718,807)	<b>₽49,953,557</b>	₽52,563,788	₽58,926,177
Liabilities															
Operating liabilities	₽17,896,655	₽17,855,687	₽17,505,656	<b>P898,808</b>	₽942,048	₽451,536	P2,571,260	₽3,035,536	₽3,634,881	(₽3,465,329)	(₽3,268,510)	(₽3,408,838)	<b>₽17,901,394</b>	₽18,564,761	₽18,183,235
Contract liabilities	1,755,011	765,942	756,876	-	-	-	-	-	-	-	-	-	1,755,011	765,942	756,876
Interest-bearing loans and borrowings	17,998,317	20,525,857	22,029,810	-	-	-	-	-	-	(270,000)	(270,000)	(542,556)	17,728,317	20,255,857	21,487,254
Deferred tax liability	481,758	249,762	353,639	-	-	-	-	-	-	-	-	-	481,758	249,762	353,639
Lease liabilities	1,173,455	632,608	943,944	-	3,497	6,995	-	2,056	145	(508,782)	(4,762)	(4,762)	664,673	633,399	946,322
Total liabilities	P39,305,196	₽40,029,856	₽41,589,925	<b>P898,808</b>	₽945,545	₽458,531	P2,571,260	₽3,037,592	₽3,635,026	(₽4,244,111)	(3,543,272)	(₽3,956,156)	P38,531,153	₽40,469,721	₽41,727,326
Other Service Information															
Other Segment Information															
Capital expenditures:	₽2,644,090	₽3,503,325	₽4.331.634	D4 051	₽23,671	₽3,430	₽1,192	₽10,342	₽674	₽_	₽_	₽_	₽2,650,233	₽3,537,338	₽4,335,738
Property and equipment	,. ,		,,	₽4,951	F23,671	<b>F</b> 3,430	F1,192	<b>₽</b> 10,342	<b>P</b> 6/4	₽-	<b>F</b> -	<b>F</b> -			
Intangible assets	234,243	344,906	1,019,021	-	-	-	-	-	-	-	-	-	234,243	344,906	1,019,021



#### 6. Cash and Cash Equivalents and Short-term Investments

	2022	2021
Cash on hand and in banks	₽1,696,926	₽1,914,780
Cash equivalents	239,926	625,198
	<b>₽1,936,852</b>	₽2,539,978

Cash in banks earn interest at the respective bank deposit rates. Cash equivalents are short-term placements, which are made for varying periods of up to three months depending on the immediate cash requirements of the Group, and earn interest at the respective short-term placement rates.

Cash deposits amounting to ₽11 million as at December 31, 2022 and 2021 and with maturities of more than three months but less than one year are classified as "Short-term investments" in the consolidated statements of financial position.

Interest earned from cash and cash equivalents and short-term investments amounted to P13 million, P9 million and P201 million in 2022, 2021 and 2020, respectively.

#### 7. Trade and Other Receivables

	2022	2021
Trade:		
Airtime	₽2,977,016	₽2,801,968
Subscriptions	2,325,649	2,101,071
Others	804,976	1,113,547
Due from related parties (Note 23)	303,537	246,320
Advances to employees and talents (Note 23)	168,153	646,923
Others	979,551	803,737
	7,558,882	7,713,566
Less allowance for ECL	2,874,308	2,561,841
	₽4,684,574	₽5,151,725

Trade receivables are noninterest-bearing and are generally on 60 to 90-days term upon receipt of invoice by the customer.


Airtime receivables include unbilled airtime arising from advertisements which have been aired during the year. Invoicing normally takes around 7 days from airing.

Subscription receivables include unbilled subscription, where revenue has been accrued based on the rates in the subscription agreements multiplied by the number of subscribers based on the latest report from the cable providers.

For terms and conditions relating to due from related parties, refer to Note 23.

Advances to employees and talents are usually settled within one year (see Note 23).

Other trade receivables pertain to other revenue generated from the sale of goods and services and usually collected within one year.



- 55 -

Other receivables include interest receivable and receivables related to the sale of Amcara Broadcasting Network, Inc. (Amcara) amounting to £259 million and is fully provided with allowance. It also includes claims arising from sources other than the sale of airtime and subscription and advances to employees and talents that are reasonably expected to be realized in cash within the next financial year.

The aging analysis of the unbilled airtime and subscription receivables follows:

	2022	2021
Less than 30 days	<b>P</b> 89,289	₽89,452
31 to 90 days	85,485	85,576
	<b>₽</b> 174,774	₽175,028

#### Allowance for ECL

Movements in the allowance for ECL are as follows:

		Trade			
	Airtime	Subscriptions	Others	Nontrade	Total
Balance at January 1, 2021	₽343,739	₽1,920,192	₽354,801	₽839,718	₽3,458,450
Provisions (Note 27)	_	147,711	7,748	3,941	159,400
Write-offs and others	(1,651)	(639,952)	(66,721)	(347,685)	(1,056,009)
Balance at December 31, 2021	342,088	1,427,951	295,828	495,974	2,561,841
Provisions (Note 27)	_	249,671	_	178,824	428,495
Write-offs and others	(2,487)	(101,218)	(12,323)	_	(116,028)
Balance at December 31, 2022	₽339,601	₽1,576,404	₽283,505	₽674,798	₽2,874,308

#### 8. Inventories

	2022	2021
At cost:		
Office supplies	₽4,933	₽4,933
At net realizable value:		
Merchandise inventories	170,564	364,269
Materials, supplies and spare parts	88,379	16,753
	₽263,876	₽385,955

Merchandise inventory consists mainly of set-top boxes, records and other consumer products held for sale by the Parent Company and subsidiaries. Materials, supplies and spare parts comprise mainly of cable, construction and installation supplies of Sky Cable and the Parent Company's spare parts and supplies.

Cost of sales related to digital boxes amounting to P8 million, P18 million and P260 million in 2022, 2021 and 2020, respectively, is recorded as part of "Inventory costs" under the "Cost of sales" account in the consolidated statements of income (see Note 26). Total inventory costs recognized under "Cost of sales and services" amounted to P101 million, P23 million and P334 million in 2022, 2021 and 2020, respectively (see Note 26).

The cost of inventories carried at net realizable value amounted to P1,061 million and P1,094 million as at December 31, 2022 and 2021, respectively. Inventory losses amounted to P1 million, P83 million and P606 million in 2022, 2021 and 2020, respectively (see Note 27). The Group has no reversal of inventory write-downs in 2022, 2021 and 2020, respectively.

#### 9. Contract Cost Assets and Contract Liabilities

	2022	2021
Contract cost assets (Note 15)	<b>₽27,669</b>	₽35,472
Contract liabilities	1,755,011	2,166,105

#### Incremental Costs to Obtain Contracts

Contract cost assets pertain to the incremental costs incurred by the Group in obtaining contracts with customers.

Sky Cable pays sales commission to its sales agents for each contract that they obtain from subscribers. This sales commission is considered incremental cost of obtaining the contract and has been capitalized in accordance with PFRS 15 since Sky Cable expects that sales commission is recoverable. This is amortized on a straight-line basis over the period the services are provided to the customer.

The amortization related to incremental costs to obtain contracts recorded in "Advertising and promotion" under "General and administrative expense" account in the consolidated statement of income amounted to P77 million, P47 million and P27 million in 2022, 2021 and 2020, respectively (see Note 27).

No impairment loss was recognized in 2022, 2021 and 2020.

#### **Contract Liabilities**

Contract liabilities pertain to the payments received before broadcast, subscription fees billed and received in advance, nonrefundable installation service fee received in advance, payments received for distribution of music catalogue and advance payments from the industry partners of PII. These are recognized as revenue when the Group performs under the contract.

Out of the opening contract liabilities, total revenue recognized amounted to  $\mathbb{P}342$  million,  $\mathbb{P}219$  million and  $\mathbb{P}461$  million in 2022, 2021 and 2020, respectively. Contract liabilities are usually recognized as revenues within one year from receipt.

The Group reclassified customer deposits in 2021 to conform to the 2022 presentation. Customer deposits previously presented under "Trade and other payables" were reclassified as "Contract liabilities". The impact on total current liabilities as of December 31, 2021 is immaterial.

### 10. Property and Equipment

10. I Toperty and I	- <b>1</b>			]	December 31, 20	22		
						Right-of-u	ise assets	
			Towers,			Towers,		
			Transmission,			Transmission,		
			Television,			Television,		
	Land	Buildings	Radio, Movie,			Radio, Movie,	Buildings	
	and Land	and	and Auxiliary	Other	Construction	and Auxiliary	and	
	Improvements	Improvements	Equipment	Equipment	in Progress	Equipment	Improvements	Total
Cost								
Balance at beginning of year	₽2,411,166	₽14,384,550	₽30,799,273	₽13,621,257	₽5,093,733	₽2,106,933	₽299,836	₽68,716,748
Additions	-	-	440,508	81,031	1,874,104	177,900	76,690	2,650,233
Disposals/retirements	(555,204)	(31,403)	(679,429)	(145,700)	(2,127)	(43,903)	-	(1,457,766)
Reclassifications	-	24,999	1,822,106	107,677	(1,954,782)	-	-	-
Reclassification to noncurrent								
assets held for sale	(225,792)	-	(601,229)	-	-	-	-	(827,021)
(Note 31)								
Translation adjustments	8,420	266	4,675	13,197	-	167	984	27,709
Balance at end of year	₽1,638,590	₽14,378,412	₽31,785,904	₽13,677,462	₽5,010,928	₽2,241,097	₽377,510	₽69,109,903

(Forward)



	December 31, 2022							
						Right-of-u	ise assets	
	Land and Land Improvements	Buildings and Improvements	Towers, Transmission, Television, Radio, Movie, and Auxiliary Equipment	Other Equipment	Construction in Progress	Towers, Transmission, Television, Radio, Movie, and Auxiliary Equipment	Buildings and Improvements	Total
Accumulated Depreciation,	improvements	mprovements	Equipment	Equipment	millogicos	Equipment	improvements	10101
Amortization and								
Impairment								
Balance at beginning of year	₽64,522	₽9,317,323	₽21,737,760	₽9,771,835	₽766,871	₽542,300	₽230,283	₽42,430,894
Depreciation and amortization								
(Notes 25, 26 and 27)	16,782	304,717	1,869,692	659,156	-	213,942	57,054	3,121,343
Disposals/retirements	(14,153)	(28,662)	(217,487)	(138,376)	(7,661)	(12,381)	-	(418,720)
Impairment (Note 27)	-	-	-	18,994	-	-	-	18,994
Reclassification	-	-	-	(57,616)	-	57,616	-	-
Reclassification to noncurrent assets held for sale								
(Note 31)	-	-	(417,579)	-	-	-	-	(417,579)
Translation adjustments	-	149	(101,464)	13,934	-	94	773	(86,514)
Balance at end of year	67,151	9,593,527	22,870,922	10,267,927	759,210	801,571	288,110	44,648,418
Net Book Value	₽1,571,439	₽4,784,885	₽8,914,982	₽3,409,535	₽4,251,718	₽1,439,526	₽89,400	₽24,461,485

	December 31, 2021							
						Right-of-u	ise assets	
	Land	Buildings	Towers, Transmission, Television, Radio, Movie,		-	Towers, Transmission, Television, Radio, Movie,	Buildings	
	and Land	and	and Auxiliary	Other	Construction	and Auxiliary	and	
	Improvements	Improvements	Equipment	Equipment	in Progress	Equipment	Improvements	Total
Cost								
Balance at beginning of year	₽2,240,547	₽13,549,916	₽27,862,148	₽13,560,712	₽6,775,436	₽2,104,292	₽341,476	₽66,434,527
Additions	-	44,290	2,146,594	334,391	856,094	7,343	10,177	3,398,889
Disposals/retirements	(54,148)	(79,467)	(33,472)	(862,999)		(5,939)	(52,102)	(1,088,127)
Reclassifications	219,496	869,089	884,251	565,042	(2,537,878)	-	-	-
Reclassification to noncurrent assets held for sale								
(Note 31)	-	-	(63,627)	-	-	-	-	(63,627)
Translation adjustments	5,271	722	3,379	24,111	81	1,237	285	35,086
Balance at end of year	2,411,166	14,384,550	30,799,273	13,621,257	5,093,733	2,106,933	299,836	68,716,748
Accumulated Depreciation, Amortization and Impairment Balance at beginning of year	₽48.145	₽9.038.953	₽19,909,587	₽9,345,349	₽691.012	₽372,150	₽271.067	₽39,676,263
Depreciation and amortization	<b>F</b> 10,145	P),050,755	£17,707,507	P),515,517	P0)1,012	<b>F</b> 572,150	F2/1,00/	£37,070,203
(Notes 25, 26 and 27)	16,697	327,757	1.870.731	994.713	_	196.818	18,338	3,425,054
Disposals/retirements	(320)	(50,000)	(19,428)	(589,345)	_	(5,939)	(52,102)	(717,134)
Impairment (Note 27)	-	_	_	-	75,859	_	-	75,859
Reclassification to noncurrent assets held for sale					,			,
(Note 31)	_	_	(26,064)	_	_	_		(26,064)
Translation adjustments	-	613	2,934	21,118	-	(20,729)	(7,020)	(3,084)
Balance at end of year	64,522	9,317,323	21,737,760	9,771,835	766,871	542,300	230,283	42,430,894
Net Book Value	₽2,346,644	₽5,067,227	₽9,061,513	₽3,849,422	₽4,326,862	₽1,564,633	₽ 69,553	₽26,285,854

Construction in progress pertains to cost of building the production facilities.

In 2022, the Group disposed various property and equipment items with a net book value amounting to P1.04 billion for a total proceed of P1.51 billion resulting to a gain on disposal amounting to P0.5 billion (see Note 28).

In 2021, the Group disposed various property and equipment items with a net book value amounting to P0.5 billion for a total proceed of P0.7 billion resulting to a gain amounting to P0.2 billion lodged in "Other income" in 2021 (see Note 28).

In 2020, the Group disposed various property and equipment items with a net book value amounting to P0.9 billion for a total proceed of P0.6 billion resulting to a loss on disposal amounting to P0.3 million (see Note 28).



To address the impact of the denial of the franchise application (as discussed in Note 1), the Group has entered into an agreement with its existing lenders to provide for the creation of mortgage and security interest over certain assets of the Group. The carrying value of assets mortgaged to secure the long-term debt of ABS-CBN as at December 31, 2022 and 2021 amounted to P5,790 million and P6,834 million, respectively (see Note 18).

Unamortized borrowing costs capitalized as part of property and equipment amounted to P1,772 million and P1,786 million as at December 31, 2022 and 2021, respectively. There were no borrowing costs capitalized in 2022 and 2021 with this borrowing cost capitalization rates in 2022 and 2021 is nil.

The Group determined the consequences of the Resolution passed by the House Committee on Legislative Franchises denying the franchise application of the Parent Company, as impairment indicators on its nonfinancial assets. The Group recognized impairment losses amounting to P19 million and P76 million, relating to its property and equipment in 2022 and 2021, respectively.

#### 11. Investment Properties

	December 31, 2022			
	Land	Building	Total	
Cost:				
Balance at beginning of year	₽–	<b>₽2,860</b>	₽2,860	
Translation adjustments	_	287	287	
Balance at end of year	_	3,147	3,147	
Accumulated depreciation:				
Balance at beginning of year	_	1,566	1,566	
Depreciation (Note 27)	_	152	152	
Translation adjustments	_	163	163	
Balance at end of year	_	1,881	1,881	
Net book value	₽-	<b>₽1,266</b>	<b>₽1,266</b>	

	December 31, 2021			
	Land	Building	Total	
Cost:				
Balance at beginning of year	₽135,928	₽7,803	₽143,731	
Disposal	_	(5,426)	(5,426)	
Reclassification (Note 31)	(135,928)	_	(135,928)	
Translation adjustments	-	483	483	
Balance at end of year	—	2,860	2,860	
Accumulated depreciation:				
Balance at beginning of year	_	2,619	2,619	
Depreciation (Note 27)	_	400	400	
Disposal	_	(1,572)	(1,572)	
Translation adjustments	_	119	119	
Balance at end of year	_	1,566	1,566	
Net book value	₽-	₽1,294	₽1,294	



The Parent Company owns a parcel of land for capital appreciation purposes costing P136 million as at December 31, 2020. These properties are located in Scout Borromeo St. and Scout Bayoran St., Brgy. South Triangle, Diliman, Quezon City, and Sgt. Esguerra Avenue corners Scout Bayoran Street and Scout Borromeo Street, within Barangay South Triangle, Diliman, Quezon City. The fair value of the land, based on the latest appraisal reports dated February 14 and 20, 2020, amounted to P1.6 billion as determined by an independent appraiser accredited by the Philippine SEC using the Sales Comparison Approach, which considers the sales of similar or substitute properties and related market data and establishes a value estimate by processes involving comparison. The fair value of this investment property is categorized under Level 3 of the fair value hierarchy as the market for the identical or similar properties is not active. The higher the rise per square meter ranging from P115,000 to P250,000. The land was reclassified to non-current held for sale as of December 31, 2021 (see Note 31).

Direct operating expenses, which consist mainly of depreciation, amounted to P0.2 million, P0.4 million and P2 million in 2022, 2021 and 2020, respectively.



# 12. Goodwill, Program Rights and Other Intangible Assets

			Movie	Story and Publication,				Production and			
			In-Process	Video Rights,			Cable	Distribution	Business	Digital	
		Program	and Filmed	and Record		Customer	Channels -	Business -	Process Re-	Platforms and	
	Goodwill	Rights	Entertainment	Master	Trademarks	Relationships	CPI	Middle East	engineering	IP Block	Total
Balance as at January 1, 2022	₽4,743,970	₽2,116,565	₽991,222	<b>₽110,677</b>	₽1,111,784	₽439,820	₽232,826	₽3,000	₽396,682	₽37,807	₽10,184,353
Additions	-	25,265	58,144	1,716	-	-	-	-	149,118	-	234,243
Amortization (see Notes 25, 26 and 27)	-	(686,343)	(4,988)	(4,363)	(74,119)	(86,175)	(40,602)	-	-	-	(896,590)
Disposals and others	_	(22,665)	(12,075)	-	_	-	_	_	_	_	(34,740)
Translation adjustments	23,509	_	-	-	-	-	-	(223)	-	-	23,286
Balance as at December 31, 2022	4,767,479	1,432,822	1,032,304	108,029	1,037,665	353,645	192,224	2,777	545,800	37,807	9,510,552
Less current portion	_	464,909	114,440	3,188	_	_	_	_	_	_	582,537
Noncurrent portion	₽4,767,479	₽967,913	₽917,864	<b>₽104,841</b>	₽1,037,665	₽353,645	₽192,224	₽2,777	₽545,800	₽37,807	₽8,928,015
Balance as at January 1, 2021	₽4,729,250	₽3,347,466	₽1,071,277	₽115,958	₽1,111,784	₽506,399	₽273,428	₽3,217	₽235,768	₽37,807	₽11,432,354
Additions	-	146,572	37,420	-	-	-	_	_	160,914	-	344,906
Amortization (see Notes 25, 26 and 27)	_	(888,251)	(117,475)	(5,281)	-	(66,579)	(40,602)	_	_	_	(1, 118, 188)
Disposals and others	_	(489,222)	_	-	-	_	_	_	_	_	(489,222)
Translation adjustments	14,720	_	_	-	_	-	_	(217)	-	-	14,503
Balance as at December 31, 2021	4,743,970	2,116,565	991,222	110,677	1,111,784	439,820	232,826	3,000	396,682	37,807	10,184,353
Less current portion	-	617,136	82,194	2,466	-	-	-	-	-	-	701,796
Noncurrent portion	₽4,743,970	₽1,499,429	₽909,028	₽108,211	₽1,111,784	₽439,820	₽232,826	₽3,000	₽396,682	₽37,807	₽9,482,557



- 61 -

#### Goodwill

Goodwill arose from the following acquisitions and business combination:

	2022	2021
Sky Cable	<b>₽</b> 4,491,817	₽4,491,817
ABS-CBN International*	275,662	252,153
	₽4,767,479	₽4,743,970

\*Includes translation adjustments

#### Program Rights and Other Intangible Assets

Program rights include the acquired rights of the Group to air foreign and local films or programs for a certain period of time. As at December 31, 2022, the remaining useful life of program rights range from one to 23 years. Licenses with finite life include franchise of KidZania brand in the Philippines, acquired in 2012, by PII. License is fully impaired as of December 31, 2022 and 2021. In 2021, the Group cancelled its contract for certain program rights and recognized loss on extinguishment amounting to P80 million which is included in "Production costs" account in the consolidated income statement (see Note 25).

The customer relationships acquired in a business combination relate to the core subscribers of the following:

- Sky Cable postpaid, prepaid and platinum, broadband and other subscribers at conversion date who have sustained their relationship with Sky Cable for more than a year
- Destiny Cable, Incorporated (DCI), Solid Broadband Corporation and UNI Cable TV, Inc. cable postpaid, prepaid and broadband subscribers
- Tri-Isys postpaid internet subscribers

The cable channels include Lifestyle Channel, Cinema One, and Myx Channel acquired by CPI from Sky Vision.

Production and distribution business for Middle East operations represent payments arising from the sponsorship agreement between Arab Digital Distribution (ADD) and ABS-CBN Middle East. This agreement grants the Group the right to operate in the Middle East with ADD as sponsor for a period of 25 years. The related contract expired in 2021 and management recognized impairment loss due to the uncertainty in contract renewal and adverse financial position of the major customer in 2020.

Costs of other intangible assets with indefinite life are as follows:

	2022	2021
IP block	<b>₽37,804</b>	₽37,804
Trademarks	-	1,111,784
	<b>₽37,804</b>	₽1,149,588

In 2021, other intangible assets assessed to have indefinite life include trademarks and IP block. Trademarks pertain to DCI and Sky Cable distinctive sign to promote and distinguish its products and services from those of other entities. Based on the Group's analysis of all the relevant factors, there is a foreseeable limit to the period over which the business is expected to generate net cash inflows for the Group and therefore, these were assessed to have an indefinite life. In 2022, the Group reassessed the useful life of the trademarks based on industry trends and changed it from indefinite to remaining useful life of 15 years to reflect the expected pattern of economic benefits from the assets. This was accounted prospectively as a change in accounting estimate, thereby increasing the amortization



expense of the Group by ₽74 million in 2022 and for each of the succeeding years until the end of its useful life.

#### 13. Financial Assets at Fair Value through Other Comprehensive Income

	2022	2021
Non-listed ordinary common and quoted club shares	₽44,357	₽41,658

Investment in quoted equity securities represents the Parent Company's investment in Manila Electric Company common shares. Investments in quoted club shares mainly comprise of investments in Wack Wack Golf and Country Club, Manila Polo Club and others.

In 2022, Parent Company sold various investment in equity securities. In 2022, the fair value on the date of sale is P7 million and the accumulated gain recognized in other comprehensive income of P6.1 million was transferred to retained earnings.

In 2021, the Group sold its investment in equity securities. The fair value on the date of sale is P473 million and the accumulated gain recognized in other comprehensive income of P446 million was transferred to retained earnings.

Quoted equity securities generated dividends amounting to  $\mathbb{P}7.2$  million and  $\mathbb{P}7.9$  million in 2021 and 2020, respectively (nil in 2022).

Movements in this account follow:

	2022	2021
Balance at beginning of year	<b>₽</b> 41,658	₽61,846
Sale of investment	(900)	(472,613)
Unrealized fair value gain	3,599	452,425
Balance at end of year	<b>₽</b> 44,357	₽41,658

### 14. Investments in Associates and Joint Ventures

		Percentage of Ownership	
Entity	Principal Activities	2022	2021
Associates:			
Star Cinema Productions, Inc.			
(Star Cinema)	Services	45.0	45.0
The Flagship, Inc. (Flagship)	Services	40.0	40.0
Joint ventures:			
A CJ O Shopping Corporation			
(A CJ O)	Home shopping	50.0	50.0
Daum Kakao Philippines Corporation			
(Daum Kakao)	Services	50.0	50.0
ALA Sports Promotions International,			
Inc. (ALA Sports)	Boxing promotions	44.0	44.0



	2022	2021
Acquisition costs –		
Balance at beginning of year	<b>₽853,049</b>	₽853,049
Return of investment in joint venture	_	_
Balance at end of year	853,049	853,049
Accumulated equity in net losses –		
Balance at beginning of year	(653,629)	(644,022)
Equity in net income (loss) during the year	286	(9,607)
Balance at end of year	(653,343)	(653,629)
Accumulated impairment loss –		
Balance at beginning of year	(77,645)	(47,645)
Impairment of investment in joint venture	(5,584)	(30,000)
Balance at end of year	(83,229)	(77,645)
	₽116,477	₽121,775
Investments in:		
Joint ventures	₽13,299	₽18,597
Associates	103,178	103,178
	₽116,477	₽121,775

Details and movement in the account are as follows:

All the associates and joint ventures are incorporated and have principal place of business in the Philippines. The associates and joint ventures have no contingent liabilities or capital commitments as at December 31, 2022 and 2021.

Investments in Joint Ventures

#### i. A CJ O

The joint venture operates O Shopping Channel which broadcasts company-produced shopping programs 24/7 via Sky Cable and Destiny Cable. It also airs programs through ABS-CBN's Channel 2.

On June 25, 2020, the stockholders and BOD of the Group approved a plan of liquidation and cessation of operations effective December 31, 2020. In November 2020, the Group decided to discontinue its operations to prevent further losses. Though the Parent Company expects to recover its investment through liquidation of the remaining assets of A CJ O, the Parent Company recognized P45 million impairment loss on this investment in 2022.

#### ii. ALA Sports

The primary purpose of ALA Sports, which was incorporated in December 2013, is to organize, stage and promote boxing matches, and provide, distribute and market products and services that are otherwise connected to the operations of said business, in the Philippines and other territories. Due to the circumstances brought by the pandemic, the Parent Company recognized ₽30 million impairment loss on this investment in 2022.



#### iii. Daum Kakao

In 2015, the Parent Company entered into a joint venture agreement with Kakao Corporation to form a joint venture corporation, Daum Kakao. The primary purpose of Daum Kakao, which was incorporated in February 2015, is to engage in and provide KakaoTalk services developed and/or customized for users in the Philippines for mobile devices, including marketing and sales promotions. The joint venture agreement also includes a put option in favor of the Parent Company for the joint venture partner to purchase all of the Parent Company's stocks in Daum Kakao within 60 days after the second year of Daum Kakao's registration.

On July 29, 2016, the stockholders and the BOD of Daum Kakao approved the resolution to cease business operations and dissolve the corporation, subject to approval of SEC, effective August 30, 2016. Thereafter, the Parent Company recognized P3 million impairment loss from its investment in Daum Kakao in 2016.

In view of the recent developments in Daum Kakao, the stockholders and the BOD of Daum Kakao revoked its previous resolution on cessation and dissolution of the corporation, and thereafter approved the continuance of its business operations in 2017.

The Philippine SEC has approved Daum Kakao's decrease in its capital stock from P900 million to P86 million on January 31, 2019. As of June 3, 2021, Daum Kakao has returned capital of P364 million to the joint venturers.

	2022	2021
Current assets	<b>₽229,885</b>	₽229,216
Noncurrent assets	67,243	67,243
Current liabilities	(117,198)	(117,122)
Net equity	<b>₽179,930</b>	₽179,337

Combined financial information of the joint ventures follows:

	Years Ended December 31			
	2022	2021	2020	
Revenue	<b>₽774</b>	₽2,679	₽276,365	
Costs and expenses	(183)	(21,980)	(372,583)	
Net loss	₽591	(₽19,301)	(₽96,218)	
Equity in net losses of joint ventures	<b>₽286</b>	(₽9,607)	(₽47,634)	

Below is the reconciliation of the summarized financial information of the joint ventures to the carrying amount of the Parent Company's investments therein:

	2022				
		ALA			
	A CJ O	Sports	Daum Kakao	Total	
Net assets of joint ventures	₽89,557	₽58,305	<b>₽32,068</b>	₽179,930	
Interest of the Parent Company in the					
net assets of the joint ventures	50%	44%	50%		
	44,779	25,654	16,034	86,467	
Accumulated impairment loss	(44,779)	(25,654)	(2,735)	(73,168)	
Carrying amount of investments					
in joint ventures	₽–	₽–	₽13,299	₽13,299	



	2021				
		ALA			
	A CJ O	Sports	Daum Kakao	Total	
Net assets of joint ventures	₽89,557	₽58,137	₽31,643	₽179,337	
Interest of the Parent Company in the					
net assets of the joint ventures	50%	44%	50%		
	44,779	25,580	15,822	86,180	
Accumulated impairment loss	(34,848)	(30,000)	(2,735)	(67,583)	
Carrying amount of investments					
in joint ventures	₽9,931	(₽4,420)	₽13,087	₽18,597	

a. Investments in Associates

In 2015, the Parent Company entered into an agreement with certain individuals to form Flagship, a holding company with interests on entities engaged in the business of producing and coproducing motion pictures and providing visual effects and post-production services. In 2022 and 2021, the Group did not recognize equity in net income of Flagship because it is immaterial.

Investment in the other associate, Star Cinema, has been reduced to zero due to accumulated equity in net losses. The net cumulative unrecognized net losses amounted to P17 million as at December 31, 2022 and 2021.

Combined financial information of associates follows:

	2022	2021
Current assets	<b>₽138,670</b>	₽138,670
Noncurrent assets	26,886	26,886
Current liabilities	(62,378)	(62,378)
Net equity	<b>₽103,178</b>	₽103,178

#### 15. Other Current Assets

	2022	2021
Creditable withholding and prepaid taxes	<b>₽3,558,287</b>	₽3,281,694
Restricted cash	146,859	620,368
Advances to suppliers	229,673	408,542
Preproduction expenses	255,442	368,629
Prepayments:		
Licenses	107,571	93,833
Rent	66,221	61,062
Subscription	11,632	34,751
Insurance	9,867	13,534
Transponder services	7,922	6,428
Contract cost assets (Note 9)	27,669	35,472
Other prepayments	12,743	52,137
	<b>₽4,433,886</b>	₽4,976,450

Restricted cash pertains to funds intended for debt repayment and is not available for any disbursement transactions other than its specified purpose (see Note 18).

Advances to suppliers are generally applied against future billings within next year.



Other prepayments mainly pertain to sponsorship and royalties.

The Group reclassified certain accounts in 2021 to conform to the 2022 presentation. Deferred input VAT previously presented as net with Deferred output VAT under "Trade and other payables" were reclassified to "Other current assets". The impact on total current assets and total current liabilities as of December 31, 2021 is immaterial.

#### 16. Other Noncurrent Assets

	2022	2021
Tax credits - net of allowance for impairment	₽2,145,237	₽1,922,095
Deposits and bonds - net of allowance for		
impairment of P38 million and P27 million as of		
December 31, 2022 and 2021, respectively	321,946	360,015
Others	82,088	147,493
	₽2,549,271	₽2,429,603

Tax credits represent claims from the government arising from airing of government commercials, advertisements and cablecast services. Pursuant to PD No. 1362, these will be collected in the form of tax credits which the Group can use in paying for import duties and taxes on its broadcasting and cable equipment. The tax credits cannot be used to pay for any other tax obligation to the government. The Group expects to utilize these tax credits within the next six years until 2027.

On January 9, 2012, the Department of Finance issued a favorable ruling on the request of the Parent Company to utilize the tax credits in the payment of duties and taxes on the importation of digital terrestrial television boxes which will be subsequently distributed or made available to its customers and end-users.

Allowance for impairment of tax credits amounted to ₽379 million as at December 31, 2022 and 2021.

Deposits and bonds pertain to advance payments which serves as either down payment or earnest money to show the Group's interest (reservation) in acquiring right of use over one's property or services from another property for a certain period of time.

de and Other Payables		
	2022	2021
Trade	₽1,810,479	₽1,740,961
Accrued expenses:		
Production costs and other expenses	4,419,062	3,720,212
Salaries and other employee benefits (Note 30)	1,267,738	1,277,988
Taxes	1,795,099	1,350,914
Interest	213,157	262,445
Deposits for future subscription (Notes 4 and 22)	1,287,421	1,360,416
Dividend payable	44,481	44,481
Due to related parties (Note 23)	34,478	34,696
Others	101,044	252,016
	₽10,972,959	₽10,044,129

#### 17. ]



Trade payables are noninterest-bearing and are normally settled on 30 to 90-day term.

Accrued expenses are normally settled within the next financial year.

Accrued production costs and other expenses represent accruals for various expenses related to the production of programs.

Deposits for future subscription include deposits from Sampaquita (see Note 4) and from eligible SPP participants (see Note 22).

For terms and conditions relating to due to related parties, refer to Note 23.

Other current liabilities include statutory liabilities which are payable within the next financial year.

The Group reclassified certain accounts in 2021 to conform to the 2022 presentation. Deferred input VAT previously presented as net with Deferred output VAT under "Trade and other payables" were reclassified to "Other current assets". Customer deposits previously presented under "Trade and other payables" were reclassified as "Contract liabilities". The impact on total current assets and total current liabilities as of December 31, 2021 is immaterial.

#### 18. Interest-bearing Loans and Borrowings

	2022			2021		
	Current	Noncurrent		Current	Noncurrent	
Borrower	Portion	Portion	Total	Portion	Portion	Total
Parent Company	₽975,679	₽12,155,820	₽13,131,499	₽1,942,037	₽13,686,305	₽15,628,342
Sky Cable	735,453	3,861,365	4,596,818	62,845	4,564,670	4,627,515
	₽1,711,132	₽16,017,185	₽17,728,317	₽2,004,882	₽18,250,975	₽20,255,857

### Parent Company

The details of interest-bearing loans and borrowings of the Parent Company are as follows:

		2022			2021	
	Current	Noncurrent		Current	Noncurrent	
	Portion	Portion	Total	Portion	Portion	Total
Term loans:						
Loan agreements	₽975,679	₽12,155,820	₽13,131,499	₽1,942,037	₽13,686,305	₽15,628,342

#### a. Loan Agreements

(i) On October 29, 2010, the Parent Company signed a syndicated loan for ₽10 billion with Allied Banking Corporation, Allied Savings Bank, Banco de Oro (BDO) Unibank, Inc., BDO Unibank, Inc. - Trust and Investment Group, Bank of the Philippine Islands (BPI), Insular Life Assurance Company Ltd., Philippine National Bank (PNB), PNB Life Insurance, Inc., Security Bank Corporation (Security Bank) (collectively, the "Lenders"), BPI Capital Corporation (the "Lead Arranger"), BDO Capital & Investment Corporation and Security Bank (collectively, the "Arrangers") and PNB Capital & Investment Corporation and Insular Life Assurance Company Ltd. (collectively the "Co-Arranger"). BPI - Asset Management and Trust Group served as the loan's facility agent. The loan was used to refinance existing indebtedness and fund working capital requirements.

The loan is unsecured and unsubordinated with interest at 3-month PDST-F plus 0.65% per annum for the floating rate portion and 7-year PDST-F plus 0.65% per annum for the fixed rate portion.



On November 9, 2010, the Parent Company availed the amount of P6,906 million from the syndicated loan to prepay existing debt facilities, namely, the Senior Credit Agreement (SCA) facility, the BDO facility, the P800 million Syndicated Loan facility and the Combined facility agreements.

On January 30, 2014 and October 30, 2014, the BOD approved the refinancing of the fixed rate portions of the syndicated loan, which amounted to P4,850 million in principal. Thereafter, on February 28, 2014 and November 10, 2014, the Group entered into loan agreements with local banks for principal amounts of P1,650 million and P3,200 million, respectively. The loans are intended to refinance existing indebtedness and to fund working capital requirements.

The P1,650 million loan, which was availed from Security Bank, bears interest of 4.25% per annum and a term of four years. The P3,200 million loan, which was secured from BPI, bears interest of 3.88% per annum and a term of three years. Transaction cost incurred in availing the 2014 loans amounted to P105 million.

On February 9, 2016, the Parent Company entered into a loan agreement with Unionbank of the Philippines for a principal amount of P4,750 million. The loan, which refinanced the remaining portion of the syndicated loan, bears interest of 5.00% payable semi-annually with a term of ten years. Transaction cost incurred in availing the loan amounted to P24 million.

On May 13, 2016, the Parent Company entered into a loan agreement with BPI to refinance the P3,200 million loan availed from BPI in 2014. The loan bears interest of 5.00% payable quarterly with a term of ten years. Transaction cost incurred in availing the loan amounted to P16 million.

On April 26, 2017, the Parent Company entered into a loan with Unionbank of the Philippines for a principal amount of P1,600 million for a term of 10 years. The loan, which was used to finance the settlement of the P1,650 million loan from Security Bank, bears interest of 4.25% per annum for first year, and 5.15% per annum for succeeding years until maturity. Transaction costs incurred in availing the loan amounted to P8 million.

- (ii) On March 7, 2014, the Group secured a ₽1 billion loan from Philippine American Life and General Insurance Company to partially finance its capital expenditure requirements and general working capital requirements. The loan has a term of ten years and a fixed rate of 5.40% per annum. Transaction cost incurred in availing the loan amounted to ₽5 million. This was prepaid in November 2019 resulting to a loss of ₽2.5 million.
- (iii) On March 1, 2018, the Parent Company entered into a loan with BPI for a principal amount of P6 billion to refinance maturing debt and general working capital requirements. The loan bears interest of 5.75% payable quarterly with a term of seven years.
- (iv) On May 21, 2019, the Parent Company entered into a loan with Unionbank for a principal amount of ₽5 billion to partially finance its capital expenditures and general working capital requirements. The loan has a term of ten years and a fixed rate of 6.74% per annum, payable quarterly.
- (v) On various dates in 2020, the Parent Company prepaid portions of its principal with BPI and Unionbank amounting to ₽1.8 billion and ₽2.2 billion, respectively.
- (vi) On various dates in 2021, the Parent Company prepaid portions of its principal with BPI and Unionbank amounting to ₱93.8 million and ₱114.4 million, respectively.



(vii) On various dates in 2022, the Parent Company prepaid portions of its principal with BPI and Unionbank amounting to ₽1.0 billion and ₽1.3 billion, respectively

Based on the Group's assessment, the modifications in the contractual cash flows as a result of the actual and expected prepayments of its principal are not substantial. The difference of the net present value of the revised cash flows and the carrying amount of the original loan is recognized in statement of income amounting to P5.1 million in 2022 and P23.1 million in 2021.

The loan agreements contain provisions regarding the maintenance of certain financial ratios and limiting, among others, the payment of dividends, making investments, the issuing or selling of the Group's capital stock or some of its subsidiaries, the selling or exchange of assets, the creation of liens and the effecting of mergers.

Part of the Parent Company's existing loan covenant with its creditors require it to possess a valid government license/franchise to operate certain businesses. The non-renewal of the franchise therefore had an adverse impact on the Parent Company's ability to comply with this loan provision (the "Franchise Expiration Default'). To address this, the Group entered into an agreement with its existing lenders in 2020 (the "Omnibus Security and Intercreditor Agreement") to provide for the creation of a mortgage and security interest over certain assets of the Group, the opening and maintenance of Debt Service Reserve Account, pre-payment of the P4.0 billion of its loans, and an amendment of existing loan agreements. The lenders agree that, upon satisfaction of the necessary conditions under the Omnibus Security and Intercreditor Agreement (the "Standstill Effective Date") and during the effectivity period (the "Standstill Period") of the standstill as specified in the Omnibus Security and Intercreditor Agreement, it shall not declare an event of default to the extent that it relates to the Franchise Expiration Default. The Standstill Period shall be from the Standstill Effective until the Long Stop Date (June 30, 2023). The Omnibus Security and Intercreditor Agreement provides for a certain condition to be met prior to the Long Stop Date. Non-occurrence of such condition as of the Long Stop Date shall cause the Standstill effectivity to cease and from and as of such date the lenders shall have the right to declare an event of default and exercise all or any of their rights and remedies as provided under the Omnibus Security and Intercreditor Agreement, including the enforcement of the security interest created under the Omnibus Security and Intercreditor Agreement.

On May 31, 2021, all the conditions specified under the Omnibus Security and Intercreditor Agreement were satisfied and accordingly, the Standstill Effective Date Notice was executed by all parties.

As of December 31, 2021, the Parent Company received waivers from its creditor banks waiving the compliance with the relevant financial ratios for each of the quarters for the year ended December 31, 2021 and extends to each of the quarters in the year ended December 31, 2022. As a result of the receipt of these waivers as of December 31, 2021 for which the effect extends as of December 31, 2022 and for all quarters for the year then ended, the portion of the loans payable of the Parent Company which are payable in 2024 onwards continue to be presented as non-current liabilities. As of March 14, 2023, the Parent Company continues to be in discussions with its lenders to address the effect of the expiry of the Standstill, including, but not limited to, the waiver of financial ratios for 2023 and the Long Stop Date, possible options for the early settlement of the loan through sale of certain properties, and possible restructuring of the remaining loan balance.



The Omnibus Security and Intercreditor Agreement amended certain provisions of the loan agreements, which include, among others, the provision of collateral for the Parent Company's loans and changes in the affirmative and negative covenants in relation to sale of assets. The disclosure on the assets pledged as collateral are in Note 10. It also required maintaining debt reserve service account for debt repayment amounting to  $\mathbb{P}146.9$  million and  $\mathbb{P}620.4$  million as of December 31, 2022 and 2021, respectively (see Note 15). The Parent Company and its creditors executed Amendments to the Omnibus Security and Intercreditor Agreement in 2022 and 2021 to authorize the sale of portions of the mortgaged assets, the proceeds of which were used to prepay the loan. This has resulted in the decrease in outstanding loan amounting to  $\mathbb{P}2.5$  billion.

Unamortized debt issue cost, presented as a deduction from the Group's outstanding loan, amounted to P35 million and P60 million as at December 31, 2022 and 2021, respectively.

Amortization of debt issue costs amounted to P20 million, P13 million and P16 million for the years ended December 31, 2022, 2021 and 2020, respectively (see Note 28).

Breakdown of the Parent Company's term loans as at December 31, 2022 and 2021 follows:

	2022	2021
Principal	<b>₽13,155,750</b>	₽15,673,573
Less unamortized transaction costs	24,251	45,231
	13,131,499	15,628,342
Less current portion	975,679	1,942,037
Noncurrent portion	₽12,155,820	₽13,686,305

Debt issue costs as at December 31 are amortized over the term of the loans using the effective interest method as follows:

Year	2022	2021
Within one year	<b>₽10,256</b>	₽15,624
More than 1 year but less than 2 years	9,689	9,854
More than 2 years	4,306	19,753
	₽24,251	₽45,231

Amortization of debt issue costs for the years ended December 31, 2022, 2021 and 2020 amounted to P16 million, P12 million and P16 million, respectively (see Note 28).

Repayments of loans based on nominal values are scheduled as of December 31 follows:

Year	2022	2021
Within one year	₽985,935	₽1,957,661
More than 1 year but less than 2 years	581,032	233,921
More than 2 years	11,588,784	13,481,991
	₽13,155,751	₽15,673,573



#### Sky Cable

The details of interest-bearing loans and borrowings of the Sky Cable are as follows:

	December 31, 2022		December 31, 2021			
	Current	Noncurrent	<b>T</b> ( <b>1</b>	Current	Noncurrent	
	Portion	Portion	Total	Portion	Portion	Total
Term loans:						
Unsubordinated loan	₽735,453	₽3,861,365	₽4,596,818	₽62,845	₽4,564,670	₽4,627,515
	₽735,453	₽3,861,365	₽4,596,818	₽62,845	₽4,564,670	₽4,627,515

#### a. Unsubordinated Loan

On October 17, 2013, Sky Cable executed an unsecured and unsubordinated loan agreement with BPI and Security Bank for P1,800 million with interest at 7-year PDST-F plus 1% per annum subject to a floor rate of 5.40% and Robinsons Bank for P200 million with interest at 10-year PDST-F plus 0.9% per annum subject to a floor rate of 5.40%. The proceeds were used to repay the existing short-term loan of Sky Cable with BPI amounting to P1,850 million. The remaining P150 million was allocated for working capital purposes.

On January 16, 2017, Sky Cable executed a loan agreement with BPI for P873 million for a term of 7 years, with interest rate of 5.40% per annum for the first 4 years from the issue date and the higher between the PDST-F plus 1.25% and 5.0% floor rate per annum until the date of maturity. The proceeds were used to refinance the existing loan of Sky Cable with BPI amounting to P900 million.

On February 1, 2017, Sky Cable executed a loan agreement with Security Bank for P873 million for a term of 7 years, with a fixed interest rate of 5.40% per annum until maturity date. The proceeds were used to refinance the existing loan of Sky Cable with Security Bank amounting to P900 million.

On January 15, 2018, Sky Cable executed a loan agreement with BDO for  $\mathbb{P}2$  billion for a term of 10 years, with a fixed interest rate of 5.80% per annum until the first interest rate repricing date, 5.80% per annum until the second interest rate repricing date, and interest rate based on the prevailing PDST-R2 or a fixed interest rate until date of maturity, that will be mutually agreed upon by Sky Cable and BDO. The proceeds will be used to finance Sky Cable's capital expenditures.

On January 15, 2018, Sky Cable executed another loan agreement with BDO, for the purpose of refinancing PCC's outstanding loan obligation, amounting to P762 million for a term of 7 years, with an interest rate of higher of the sum of the prevailing 3-month PDST-R2 rate and the prevailing BSP Term Deposit Facility Rate until the first interest rate repricing date, and the higher of the sum of the prevailing 3-month PDST-R2 rate and the prevailing BSP Term Deposit Facility Rate until the first interest rate repricing date, and the higher of the sum of the prevailing 3-month PDST-R2 rate and the prevailing BSP Term Deposit Facility Rate divided by 0.95 until maturity date.

#### b. Loan Agreement

On January 25, 2016, Sky Cable secured a P1 billion loan from Rizal Commercial Banking Corporation to partially finance its capital expenditure requirements, investments and/or debt refinancing. The loan has a term of five years and a fixed rate of 4.60% per annum. Sky Cable fully paid the loan as of December 31, 2021.



### c. Advances from STT

On December 23, 2021, STT granted Sky Cable a USD4.0million loan with an interest of 3.50% payable in 2 years. Debt issue costs incurred from this transaction amounted to P1.5 million and was deferred, and will be amortized until 2023 using the effective interest method. Interest expense amounted to P0.2 million in 2021.

As at December 31, 2022 and 2021, Sky Cable is in compliance with the provisions and all of the financial ratios required by its creditors in the agreement.

Unamortized debt issue costs, presented as a deduction from the unsubordinated loan, amounted to P11 million and P15 million as at December 31, 2022 and 2021, respectively. Using the effective interest method, unamortized debt issue costs as at December 31, 2022 to be amortized are presented below:

Year	Amount
2023	₽4,176
2024	2,887
2025	1,623
2026 and onwards	1,929
	₽10,615

Amortization of debt issue costs amounted to P4 million, P5 million. and P5 million in 2022, 2021 and 2020, respectively (see Note 28).

Based on nominal values, the schedule of debt repayments of the unsubordinated loans is as follows:

Year	Amount
2023	₽469,628
2024	1,687,240
2025 and onwards	2,450,565

## 19. Obligations for Program Rights

This account represents liabilities to foreign and local film suppliers for program rights purchased by the Group. The liabilities are noninterest-bearing and are payable in equal monthly, quarterly or semiannual installments over a period of one to four years. The amounts presented in the consolidated statements of financial position represent the face amounts of the obligations, net of unamortized discounts, which represent the difference between the face amounts and the fair values of the obligations upon initial recognition.

The schedule of repayments as at December 31 is as follows:

2022			20	)21		
	τ	J <b>namortized</b>		Gross	Unamortized	
	Gross Value	Discount C	arrying Value	Value	Discount	Carrying Value
Within one year	<b>₽119,168</b>	₽-	₽119,168	₽131,120	₽6,353	₽124,767
More than one year to						
four years	45,053	-	45,053	159,084	-	159,084
	₽164,221	₽-	₽164,221	₽290,204	₽6,353	₽283,851



# 20. Convertible Note

On February 14, 2011, ABS-CBN, Lopez, Inc, Lopez Holdings, Sky Vision, Sky Cable, STT Communications Ltd. (STTC) and Sampaquita, entered into a Subscription and Purchase Agreement (SPA) wherein Sampaquita agreed to purchase PDRs from ABS-CBN and Lopez Holdings and to subscribe to originally issued PDRs from Sky Vision and convertible note to be issued by Sky Cable.

On March 30, 2011, ABS-CBN completed the sale of 143,107,174 PDRs with underlying Sky Cable shares to Sampaquita for P1,816 million. Simultaneously, Sampaquita completed the subscription of originally issued 149,711,934 PDRs with underlying Sky Cable shares from Sky Vision for P1,450 million and Sky Cable convertible note for P250 million.

On May 12, 2011, Sky Cable, as provided in the SPA dated February 14, 2011, completed the issuance of the P250 million note to Sampaquita convertible into 25,812,403 shares of Sky Cable at the option of Sampaquita any time from issue date to maturity date, which is 10 years from date of issuance.

The convertible note bears 0% interest rate for the first three years, subject to adjustment every three years upon mutual agreement of the parties, provided that the interest rate shall not exceed 10% per annum. The interest rate shall be agreed upon by Sky Cable and Sampaquita at least 30 days prior to the commencement of each 3-year period. If no such agreement is reached, the interest rate for the succeeding period shall be the same as the interest rate for the preceding 3-year period. Such interest shall accrue from and including the first day of such interest period but not including the last day of such interest period. In 2017, Sampaquita and Sky Cable agreed to retain the interest rate at 0% for the next three-year period.

The convertible note was accounted for under split accounting. The equity component of the convertible note amounting to  $\mathbb{P}27$  million (net of transaction costs of  $\mathbb{P}2$  million and tax of  $\mathbb{P}12$  million) was recognized as part of noncontrolling interests in the consolidated financial statements. The liability component is presented separately as "Convertible note" in the consolidated statements of financial position.

The carrying value of the convertible note amounted to P188 million and P173 million as at December 31, 2022 and 2021, respectively.

Accretion of the convertible note recognized as part of interest expense in the consolidated statements of income amounted to P15 million, P11 million and P17 million in 2022, 2021, and 2020, respectively (see Note 28).

# 21. Other Noncurrent Liabilities

	2022	2021
Contract liabilities	<b>₽168,148</b>	₽272,580
Deferred credits	89,088	9,674
Others	21,494	33,807
	<b>₽278,730</b>	₽316,061

Contract liabilities represent customer deposits on set-top boxes and modems upon subscription and are refunded to the customers upon termination of service.

Others include outstanding transmission liability and other long-term payables.



# 22. Equity

#### Capital Stock

Details of authorized and issued capital stock as at December 31, 2022 and 2021 are as follows:

### 2022

	Number of		
	Shares	Amount	
	(Amounts in Thousands, Except Number of Shares)		
Authorized -	_	-	
Common shares - ₽1.0 par value	1,300,000,000	1,300,000,000	
Preferred shares - P0.2 par value	1,000,000,000	200,000	
Issued -			
	800 806 671	<b>D</b> 000 007	
Common shares	899,806,671	₽899,807	
Preferred shares	1,000,000,000	200,000	

### 2021

	Number of Shares	Amount	
	(Amounts in Thousands,		
	Except Number of Shares)		
Authorized -			
Common shares - ₽1.0 par value	1,300,000,000	1,300,000,000	
Preferred shares - P0.2 par value	1,000,000,000	200,000	
Issued -			
Common shares	872,123,642	₽872,124	
Preferred shares	1,000,000,000	200,000	

Below is the Parent Company's track record of the registration of securities:

Date of SEC Order				
Rendered Effective		Authorized		Issue
or Permit to Sell	Event	Capital Stock	Issued Shares	Price
	Registered and Listed Shares			
	(Original Shares)	₽200,000	111,327,200	₽1.00
March 31, 1992	Initial Public Offering (Primary)	200,000	12,428,378	15.00
	Secondary *	200,000	18,510,517	15.00
	ESOP*	200,000	1,403,500	15.00
June 16, 1993	40% stock dividends	200,000	49,502,074	1.00
August 18, 1994	50% stock dividends	500,000	86,620,368	1.00
July 25, 1995	100% stock dividends	1,500,000	259,861,104	1.00
July 2, 1996	50% stock dividends	1,500,000	259,861,104	1.00
January 7, 2014	Issuance	1,500,000	57,836,900	43.125
January 7, 2014	Issuance	1,500,000	34,702,140	43.225
*Included in the 111	227200 shares existing at the time of the H	20		

\*Included in the 111,327,200 shares existing at the time of the IPO

The Parent Company's total number of common stockholders is 5,330 and 5,975 as at December 31, 2022 and 2021, respectively.

*Preferred Shares.* The account consists of 1 billion cumulative, voting, non-participating, redeemable and nonconvertible preferred shares with a par value of P0.20 per share. No preferred dividends were distributed since 2020 amounting to P12 million cumulative dividends to date.



The Parent Company's total number of preferred shareholders is 197 as at December 31, 2022 and 2021.

#### Share-based Payment Transactions

*Lopez Holdings (LPZ) ESPP*. Lopez Holdings, a commonly controlled entity, has an Employee Stock Purchase Plan (LPZ ESPP) that was approved by its BOD and stockholders on February 28, 2011. The terms of LPZ ESPP, include among others, a limit as to the number of shares a qualified regular employee, officer or qualified director of Lopez Holdings and Lopez, Inc. or a qualified officer of Lopez Holdings' subsidiaries and associates, may purchase and the manner of payment based on equal semi-monthly installments over a period of two years through salary deductions. The stock options vest after two years from the grant date. All qualified participants are given until 10 years from grant date to exercise the stock options.

The primary terms of the grant are as follows:

Grant date	May 2011
Number of options granted allocable to the Group	21,974,257
Offer price per share	₽4.573
Option value per share	₽1.65

The fair value of equity-settled share options granted is estimated as at the date of grant using the Black-Scholes Option Model, taking into account the terms and conditions upon which the options were granted. The following table lists the inputs to the model used for the option grants:

Expected volatility	42.6%
Weighted average share price	₽4.573
Risk-free interest rate	4.3%
Expected life of option	5 years
Dividend yield	2.5%

The expected volatility reflects the assumption that the historical volatility is indicative of future trends, which likewise, may not necessarily be the actual outcome. The expected life of the options is based on historical data and is not necessarily indicative of exercise patterns that may occur. No other features of options grant were incorporated into the measurement of the fair value of the options.

As at December 31, 2022 and 2021, total number of options exercisable under ESPP is nil.

On December 18, 2020, the Board of Directors approved the ABS-CBN Stock Purchase Plans and Stock Grant Plans. The ABS-CBN Stock Purchase Plan 1 (SPP1) was given to employees who agreed to a pay reduction from September 2020 until February 2021. The ABS-CBN Stock Purchase Plan 2 (SPP2) was given to employees who agreed to a pay reduction from March to December 2021. The subscription price is based on the 45-day preceding volume weighted average price as of May 31, 2021. The ABS-CBN Stock Grant Plans were given to employees who were promoted anytime between September 2020 to December 2021 and who did not receive any salary adjustment for the period. The stockholders unanimously approved the Employee Stock Purchase Plan and Executive Stock Purchase Plan on February 2, 2021, and the Securities and Exchange Commission (SEC) resolved that the issuance of said shares is exempt from the registration requirement, under Section 10.2 of the Securities and Regulation Code, on December 9, 2021. The Philippine Stock Exchange approved the listing 19,150,319 shares for the SPP1 & SPP2 on August 25, 2022, and 8,534,000 shares for Stock Grant on October 6, 2022.



In 2022, the Group has remaining share-based payment amounting to P0.3 million

*ABS-CBN Stock Purchase Plan and Executive Stock Purchase Plan (SPP).* From January 22, 2018 to February 9, 2018, the Parent Company offered to eligible participants its SPP Program where employees may subscribe to the Parent Company's shares up to a maximum of 5% of total authorized shares.

Participants eligible in the SPP are non-managers, managers and up, board members and selected artists with at least one year of tenure. Non-managers may subscribe up to a maximum of 2,000 shares per participant while managers and artists may subscribe up to a maximum of shares equivalent to 2.5 months of their monthly salary or income. Members of the BOD may subscribe up to 100,000 shares. The subscription price for the first 2,000 shares will be at a 15% discount on the closing price as at the offer date or 45-day weighted closing prices, whichever is lower. There will be no discount on the subscription price for the shares subscribed in excess of 2,000 shares. The subscription price for the shares subscribed in excess of 2,000 shares.

On February 28, 2018, the Group accepted the total SPP subscription from participants of 11,391,500 common shares. As of December 31, 2022 and 2021, remaining SPP subscription from participants is at 2,495,177 common shares and 3,300,177 common shares, respectively.

The primary terms of the grant are as follows:

Grant date	February 28, 2018
Number of options granted	11,391,500
Offer price per share	₽29.50
Option value per share	₽2.22

The fair value of equity-settled share options granted is estimated as at the date of grant using the Black-Scholes Option Model, taking into account the terms and conditions upon which the options were granted. The following table lists the inputs to the model used for the option grants:

Expected volatility	22.38%
Weighted average share price	₽29.50
Risk-free interest rate	4.71%
Expected life of option	5 years
Dividend yield	1.89%

The expected volatility reflects the assumption that the historical volatility is indicative of future trends, which likewise, may not necessarily be the actual outcome. The expected life of the options is based on historical data and is not necessarily indicative of exercise patterns that may occur. No other features of options grant were incorporated into the measurement of the fair value of the options.

As at December 31, 2022 and 2021, there are no exercisable shares under SPP.

The SPP does not have a dilutive effect because the average market price of the common shares during the period is less than the exercise price under the option.

### Retained Earnings

Unappropriated retained earnings available for dividend distribution is adjusted to exclude the Parent Company's accumulated equity in net earnings (losses) of subsidiaries, associates and joint ventures amounting to P888 million and P602 million as at December 31, 2022 and 2021, respectively.



Further, the Parent Company's loan agreement with its creditors limits the declaration of dividends up to 50% of the net income after tax for the immediately preceding financial year. This limitation has been in effect since 2004 resulting in an accumulation of unappropriated retained earnings (see Note 18).

On February 27, 2013, the Group's BOD approved the appropriation of retained earnings of P16,200 million, including the specific projects and timeline. The appropriated retained earnings is set aside for capital expenditures particularly for the purchase of Parent Company's property and equipment needed for business operations and expansion over a period of five years. On May 27, 2021, the Group's BOD approved the release from appropriation, retained earnings of P16,200 million set aside for capital expenditures.

### Treasury Shares and PDRs Convertible to Common Shares

Details of treasury shares and PDRs convertible to common shares held by the Parent Company as at December 31, 2022 and 2021 are as follows:

	N	umber of Shares		
		PDRs		
	Treasury	Convertible to		
	Shares C	Common Shares	Total	Amount
Balance at beginning of				
year	21,322,561	27,828,645	49,151,206	₽1,638,719
Sale of treasury shares	(21,322,561)	(11,507,379)	(32,829,940)	(1,094,551)
Balance at end of year	_	16,321,266	16,321,266	₽544,168

PDRs convertible to common shares represents ABS-CBN Holdings PDRs held by the Parent Company, which are convertible into ABS-CBN shares. Each PDR grants the holders, upon payment of the exercise price and subject to certain other conditions, the delivery of one ABS-CBN share or the sale of and delivery of the proceeds of such sale of one ABS-CBN share. The ABS-CBN shares are still subject to ownership restrictions on shares of corporations engaged in mass media and ABS-CBN may reject the transfer of shares to persons other than Philippine nationals. The PDRs were listed in the PSE on October 7, 1999 and may be exercised at any time from said date. Any cash dividends or other cash distributions in respect of the underlying ABS-CBN shares shall be applied by ABS-CBN Holdings, issuer of PDRs, towards payment of operating expenses and any amounts remaining shall be distributed pro-rata among outstanding PDR holders.

On January 20, 2022, the Board approved the sale of its treasury shares and PDRs held by ABS-CBN, to interested qualified institutional buyers. On January 21, 2022, a block sale of 21,322,561 ABS-CBN common shares and 11,507,379 PDRs was completed at a price of ₽15.23 for each common share and for each PDR. The purchaser for the common shares and PDRs was the Parent Company's principal shareholder, Lopez, Inc. at a total purchase price of ₽500 million.

## 23. Related Party Transactions

Parties are considered to be related if one party has the ability, directly or indirectly, to control the other party or exercise significant influence over the other party in making financial and operating decisions. Parties are also considered to be related if they are subject to common control.

The Group's BOD has the overall responsibility in ensuring that transactions with related parties are handled in a sound and prudent manner, with integrity and in compliance with applicable laws and



regulations. The BOD approves material related party transactions prior to entering into said transactions should it be determined that all related party transactions within the 12-month period meet the aggregate threshold for material related party transactions which is 10% of the Group's total assets based on its latest audited financial statements. Related party transactions that involves exclusive contracts regardless of amounts or provided by a related party servicing 30% or more of its business with the Group shall be reviewed and approved by a board-level Risk Management Committee.

#### Transactions with Related Parties

In addition to the related party transactions discussed in Note 4, significant transactions of the Group with its associates, joint ventures and related parties are presented in the next page.

	Years Ended Dece			er 31
	Nature	2022	2021	2020
Associate and Joint Venture				
Revenue of Parent Company and subsidiaries from other related parties	Rent and utilities, print revenue and other services	₽-	₽–	₽12,252
Expenses and charges paid for by the Parent Company which are reimbursed by A CJ O	Rent and utilities	_	_	1,175
Airtime revenue from A CJ O	Airtime fees	-	_	16
Entities under Common Control Expenses paid by the Group to Goldlink Securities and Investigative Services, Inc.	Service fees and utilities expenses	226,709	81,678	101,578
(Goldlink) and other related parties Expenses and charges paid for by the Parent Company which are reimbursed by the concerned	Rent and utilities	10,120	13,260	10,788
related parties Revenue of subsidiaries from other related parties	Service fees	11,605	10,310	2,715

The related receivables from related parties, presented under "Trade and other receivables" account and payables to related parties, presented under "Trade and other payables" account in the consolidated statements of financial position, are as follows:

	Relationship*	Terms	Conditions	2022	2021
Due from (see Note 7)					
Rockwell Land Corporation (Rockwell Land)	Affiliate unde common control	erPayable in tranches based on the agreement; noninterest- bearing	Unsecured, no impairment	₽107,159	₽1,870
ALA Sports	Joint Venture	30 days upon receipt of billings; noninterest-bearing	Unsecured, with impairment of P55 million in 2022	78,042	80,128
Iloilo-Negros Air Express Company (INAEC)	Affiliate under common control	30 days upon receipt of billings; noninterest-bearing	Unsecured, no impairment	50,255	103,004

(Forward)



_	Relationship*	Terms	Conditions	2022	2021
ABS-CBN Lingkod Kapamilya**	Corporate social responsibility sector of ABS-CBN	30 days upon receipt of billings; noninterest-bearing	Unsecured, no impairment	23,109	23,491
A CJ O	Joint Venture	30 days upon receipt of billings; noninterest-bearing	Unsecured, with impairment of ₽10.0 million in 2022	15,676	12,986
Star Cinema	Associate	30 days upon receipt of billings; noninterest-bearing	Unsecured, no impairment	8,343	8,343
First Philippine Holdings Corporation (FPHC)	Affiliate	30 days upon receipt of billings; noninterest-bearing	Unsecured, no impairment	6,181	3,964
Lopez, Inc.	Parent	30 days upon receipt of billings; noninterest-bearing	Unsecured, no impairment	4,575	716
Knowledge Channel Foundation, Inc.	Affiliate under common control	30 days upon receipt of billings; noninterest-bearing	Unsecured, no impairment	2,986	2,929
Goldlink	Affiliate under common control	30 days upon receipt of billings; noninterest-bearing	Unsecured, no impairment	2,626	2,897
Daum Kakao	Joint venture	30 days upon receipt of billings; noninterest-bearing	Unsecured, with impairment of P0.3 million in 2021	1,555	1,315
First Gas Power Corp.	Affiliate under common control	30 days upon receipt of billings; noninterest-bearing	Unsecured, no impairment	1,540	1,540
ABS-CBN Holdings Corporation	Stockholder	30 days upon receipt of billings; noninterest-bearing	Unsecured, no impairment	19	315
Others	Affiliates under common control	30 days upon receipt; noninterest-bearing	Unsecured, no impairment	1,471	2,822
Total				<b>₽303,537</b>	₽246,320

\*Affiliate pertains to various entities under common control of Lopez, Inc., ultimate parent company \*\* The Group has common officers and directors with ABS-CBN Lingkod Kapamilya.

	Relationship*	Terms	Conditions	2022	2021
Due to (see					
Note 17)					
Beyond Cable	Affiliate	30 days upon receipt of	Unsecured	₽16,690	₽16,690
Holdings, Inc.		billings; noninterest-bearing	g		
Lopez Holdings	Affiliate	30 days upon receipt of	Unsecured	12,786	12,786
		billings; noninterest-bearing	z		
Others	Affiliates	30 days upon receipt of	Unsecured	5,002	5,220
		billings; noninterest-bearing	z		
Total				₽34,478	₽34,696

\*Affiliate pertains to various entities under common control of Lopez, Inc., ultimate parent company

- The Parent Company owns the program rights being aired in UHF Channel 23 of Amcara. Prior a. to the issuance of cease and desist order of NTC, the Parent Company had an existing blocktime agreement with Amcara for its provincial operations.
- b. Advances to employees and talents amounted to P168 million and P647 million as at December 31, 2022 and 2021, respectively (see Note 7).
- The Parent Company has advances to ALA Sports amounting to P78 million and P80 million as c. at December 31, 2022 and 2021, respectively.



- d. In 2022, Rockwell Land agreed to purchase the property of the Parent Company with the following payment terms and conditions:
  - 1. 10% of the purchase price upon execution and notarization of the contract to sell.
  - 2. 80% of the purchase price upon execution of the Deed of Absolute Sale.
  - 3. 10% of the purchase price within 7 business days from receipt by Rockwell Land of the electronic Certificate Authorizing Registration issued by the Bureau of Internal Revenue.
- e. Other transactions with related parties include cash advances for working capital requirements.

The Group's Board of Directors reviews and approves material transactions with related parties, ensuring that these transactions are in the best interest of the Corporation, after considering all the relevant facts and circumstances available.

### Terms and Conditions of Transactions with Related Parties

Except for transactions identified in the previous section as interest-bearing, outstanding balances as at financial reporting date are generally unsecured, interest-free and settlement occurs in cash, and are collectible or payable on demand. For the years ended December 31, 2022 and 2021, the Group recorded provision for ECL amounting to P65 million and P2 million, respectively (nil in 2020)[see Note 27]. This assessment is undertaken each financial year by examining the financial position of the related party and the market in which the related party operates.

### Compensation of Key Management Personnel of the Group

Years Ended December 31			
<b>2022</b> 2021			
₽1,185,723	₽991,597	₽1,062,401	
181,232	29,665	95,052	
171,995	_	_	
50,790	42,407	46,145	
31,373	201,495	36,740	
₽1,621,113	₽1,265,164	₽1,240,338	
	2022 P1,185,723 181,232 171,995 50,790 31,373	2022         2021           ₱1,185,723         ₱991,597           181,232         29,665           171,995         -           50,790         42,407           31,373         201,495	

## 24. Revenues

Set out below is the disaggregation of the Group's revenues:

	Years Ended December 31			
	2022	2021	2020	
Subscription revenue	₽9,855,856	₽10,485,651	₽12,546,837	
Advertising revenue	6,395,197	5,292,997	7,060,993	
Ancillary rights and other revenues	1,850,958	1,432,983	755,451	
Installation service revenue	235,294	3,324	152,078	
Income from film exhibition	137,177	71,066	123,191	
Royalty income	85,185	58,707	82,748	
Service fee revenue	62,769	36,001	27,382	
Sponsorship revenue	77,709	23,721	87,905	
(Forward)				



Years Ended December 31			
2022	2021	2020	
₽45,137	₽2,984	₽406,171	
-	383	16,891	
18,745,282	17,407,817	21,259,647	
451,634	417,387	160,110	
₽19,196,916	₽17,825,204	₽21,419,757	
	2022 P45,137 - 18,745,282 451,634	2022         2021           P45,137         ₽2,984           -         383           18,745,282         17,407,817           451,634         417,387	

# 25. Production Costs

	Years Ended December 31		
	2022	2021	2020
Personnel expenses and talent fees			
(see Notes 23 and 30)	<b>₽3,455,750</b>	₽3,005,110	₽5,337,013
Facilities-related expenses			
(see Notes 23 and 32)	1,120,666	889,107	1,723,868
Amortization of program rights			
(see Note 12)	562,631	786,422	1,024,425
Depreciation and amortization			
(see Note 10)	548,918	694,998	780,092
Set requirements	332,658	221,689	354,831
Travel and transportation	298,522	282,064	371,434
Catering and food expenses	138,192	116,847	116,893
License and royalty	92,610	33,458	59,741
Other program expenses	790,135	1,122,947	542,529
	₽7,340,082	₽7,152,642	₽10,310,826

Personnel expenses include talent fees, salaries and other employee benefits.

Other program expenses consist of production expenses including, but not limited to, prizes and other expenses related to the promotional activities of various projects during the year.

The Group incurred expenses of ₱341.8 million in 2022 and ₱377.0 million in 2021 relating to ongoing efforts to mitigate risks of COVID-19 to production personnel and financial assistance.

# 26. Cost of Sales and Services

Cost of services consists of the following:

		Years Ended December 3		
	2022	2021	2020	
Facilities-related expenses (see Notes 23 and 32)	₽2,730,102	₽2,406,094	₽2,820,643	
Depreciation and amortization (see Note 10)	1,937,891	2,043,450	1,911,461	
Personnel expenses (see Notes 23 and 30)	1,478,515	1,458,953	1,570,718	
Bandwidth costs	745,325	650,423	818,951	
Programming costs	423,438	673,848	1,112,711	
(Forward)				



		Years Ended December 31		
	2022	2021	2020	
Amortization of program rights (see Note 12)	₽164,315	₽101,829	₽156,814	
Transportation and travel	162,523	45,397	60,817	
Taxes and licenses	68,862	73,776	70,078	
Stationery and office supplies	61,789	64,118	57,144	
License fees and royalties	36,709	34,908	29,961	
Catering and food expenses	14,924	3,761	4,866	
Set requirements	8,385	11,660	6,722	
Amortization of other intangible assets				
(see Note 12)	4,362	45,883	94,546	
Freight and delivery	4,215	4,106	9,093	
Inventory costs (see Note 8)	942	5,428	57,120	
Amortization of deferred charges	-	19	19	
Others	323,132	266,645	354,911	
	₽8,165,429	₽7,890,298	₽9,136,575	

Personnel expenses include salaries, bonuses, retirement and separation pay and other employee benefits.

Amortization of movie in-process and filmed entertainment are recorded as part of "Cost of services" under each applicable expense account.

Cost of sales consists of the following:

	Years Ended December 31		
	2022	2021	2020
Inventory costs (see Note 8)	<b>₽99,802</b>	₽17,884	₽276,684
Others	14,621	22,662	8,023
	₽114,423	₽40,546	₽284,707

# 27. General and Administrative Expenses

	Years Ended December 31			
	2022	2021	2020	
Personnel expenses (see Notes 22, 23				
and 30)	<b>₽3,854,726</b>	₽3,439,490	₽5,863,918	
Contracted services	720,515	703,040	1,171,668	
Depreciation and amortization				
(see Notes 10 and 11)	634,686	687,006	900,215	
Facilities-related expenses	,			
(see Notes 23 and 32)	588,130	514,528	923,056	
Taxes and licenses	481,739	448,948	563,100	
Provision for ECL (see Note 7)	428,495	159,400	1,411,037	
Transportation and travel	326,811	229,754	432,349	
Advertising and promotion (see Note 9)	184,174	133,190	146,621	
Research and survey	178,247	336,626	211,809	
Amortization of other intangible assets	,			
(see Note 12)	160,294	66,579	64,712	
(Forward)				



	Years Ended December 31		
	2022	2021	2020
Provision for impairment losses			
(see Notes 10, 12, 14)	<b>₽48,376</b>	₽118,309	₽699,692
Entertainment, amusement and recreation	35,061	23,063	94,252
Donations and contributions	12,586	12,146	111,823
Inventory losses (see Note 8)	1,451	83,132	605,602
Others	175,840	495,316	615,914
	₽7,831,131	₽7,450,527	₽13,815,768

Personnel expenses include salaries, bonuses, retirement and separation pay and other employee benefits.

Others consist mainly of amortization of other deferred charges, catering and food expenses, stationery and office supplies, noncapitalized fixed assets, and dues, subscription and periodicals.

The Group incurred expenses of ₱44.34 million in 2022 and ₱54.6 million in 2021 relating to projects for COVID-19 prevention and "Pantawid Pag-ibig".

### 28. Other Income and Expenses

#### Finance Costs

	Years Ended December 31		
	2022	2021	2020
Interest expense (see Notes 18, 20			
and 31)	<b>₽1,101,886</b>	₽1,149,831	₽1,180,429
Amortization of debt issue costs			
(see Note 18)	20,496	17,874	20,831
Bank service charges	9,394	10,390	12,674
	₽1,131,776	₽1,178,095	₽1,213,934

The following are the sources of the Group's interest expense:

	Years Ended December 31			
_	<b>2022</b> 2021 20			
Long-term debt (see Note 18)	₽1,042,876	₽1,101,591	₽1,097,029	
Lease liabilities (see Note 32)	43,685	37,717	66,039	
Convertible note (see Note 20)	15,325	10,523	17,361	
	₽1,101,886	₽1,149,831	₽1,180,429	



# Other Income

	Years Ended December 31		
—	2022	2021	2020
Gain on sale of noncurrent asset			
held for sale (Note 31)	₽2,055,578	₽–	₽–
Gain (loss) on sale of property			
and equipment (Notes 10			
and 31)	475,195	184,484	(279,519)
Leasing operations (see Note 32)	265,698	115,711	118,163
Dividend income	_	7,245	7,862
Others - net (see Note 20)	459,094	264,850	246,331
	₽3,255,565	₽572,290	₽92,837

Others mainly consist of income from unclaimed deposits, service fees and other miscellaneous income.

# 29. Income Tax and Registration with the Philippine Economic Zone Authority (PEZA)

The components of consolidated net deferred tax assets and liabilities of the Group are as follows:

	2022	2021
Deferred tax assets - net:		
Allowance for ECL	<b>₽406,076</b>	₽396,307
Accrued pension obligation and other		
employee benefits	513,942	270,295
Excess of the purchase price over the fair value		
of net assets acquired	119,880	(268,423)
NOLCO	261,700	181,822
Accrued expenses	56,339	173,678
Allowance for inventory obsolescence	39,975	19,402
Contract liabilities	38,414	90,360
MCIT	24,596	20,393
Lease liabilities	20,147	114,018
Customers' deposits	16,008	18,780
Allowance for impairment loss on property		
and equipment	13,088	2,684
Unearned revenue	9,533	912
Net unrealized foreign exchange loss	_	3,218
Others	9,707	38,891
	1,530,464	1,097,950
Deferred tax liabilities – net		
Net unrealized foreign exchange gain	201,406	_
Capitalized interest, duties, and taxes	156,769	177,459
Imputed discount	70,447	70,447
Right-of-use asset – net	53,136	1,856
	<b>₽481,758</b>	₽249,762



The details of the deductible temporary differences, NOLCO and MCIT of the Parent Company and certain subsidiaries for which no deferred tax assets were recognized are as follows:

	2022	2020
NOLCO	₽19,109,045	₽16,579,004
Allowance for ECL	11,917,278	11,807,830
Accrued pension obligation and others	5,997,934	5,665,268
Contract liabilities	536,300	2,619,702
Allowance for impairment loss	39,421	1,496,258
Allowance for decline in value of inventories	721,150	733,407
Unearned revenue	231,414	460,483
MCIT	97,079	46,318
Lease liabilities	_	65,853
Allowance for impairment loss on property and		
equipment	39,421	53,873

Management believes that it is not probable that taxable income will be available against which these temporary differences, NOLCO and MCIT will be utilized.

NOLCO amounting to P820 million and P593 million have expired in 2022 and 2021, respectively. NOLCO amounting to P19 million and P128 million were claimed as deduction against taxable income in 2022 and 2021, respectively.

MCIT amounting to P115 million have expired and were written off in 2022. MCIT amounting to P49 million were claimed as deduction against taxable income in 2021.

As of December 31, 2022, MCIT amounting to ₽115 million can be claimed as tax credit against future RCIT as follow:

Year Paid	Expiry Dates	Amount
2020	December 31, 2023	₽4,618
2021	December 31, 2024	35,039
2022	December 31, 2025	75,736
		₽115,393

On September 30, 2020, the BIR issued Revenue Regulations No. 25-2020 implementing Section 4(bbbb) of "Bayanihan to Recover As One Act" which states that the NOLCO incurred for taxable years 2020 and 2021 can be carried over and claimed as a deduction from gross income for the next five (5) consecutive taxable years immediately following the year of such loss.

As of December 31, 2022, the Group has incurred NOLCO in 2022 which can be claimed as deduction from the regular taxable income for the next three (3) consecutive taxable years, as follows:

Year Incurred	Availment Period	Amount
2022	2023 to 2025	₽3,442,775



As of December 31, 2022, the Group has incurred NOLCO in taxable years 2020 & 2021 which can be claimed as deduction from the regular taxable income for the next five (5) consecutive taxable years pursuant to the Bayanihan to Recover As One Act, as follows:

Year Incurred	Availment Period	Amount
2020	2021 to 2025	₽13,221,951
2021	2022 to 2026	3,472,262

As at December 31, 2022 and 2021, deferred tax liability on undistributed earnings of ABS-CBN Global, holding company of the Parent Company's foreign subsidiaries, amounting to P835 million and P1,023 million, respectively, has not been recognized because the Parent Company has control over such earnings, which have been earmarked for expansion in the Group's foreign operations and are not expected to reverse in the foreseeable future.

The reconciliation of statutory tax rate to effective tax rates applied to income before income tax is as follows:

	Years Ended December 31		
	2022	2021	2020
Statutory tax rate	25%	25%	30%
Additions to (reduction in) income taxes			
resulting from the tax effects of:			
Interest income subjected to final tax	0	0	(2)
Nondeductible interest expense	(12)	(5)	(3)
Change in unrecognized deferred tax			
assets and others	(28)	(28)	(25)
Effective tax rates	(15%)	(8%)	-%

The income tax on profits of overseas subsidiaries have been calculated at the rates of tax prevailing in the countries where such subsidiary operates, based on existing legislation, interpretations and practices in respect thereof.

### CREATE bill

President Rodrigo Duterte signed into law on March 26, 2021 the Corporate Recovery and Tax Incentives for Enterprises ("CREATE") Act to attract more investments and maintain fiscal prudence and stability in the Philippines. Republic Act 11534 or the CREATE Act introduces reforms to the corporate income tax and incentives systems. It takes effect 15 days after its complete publication in the Official Gazette or in a newspaper of general circulation or April 11, 2021.

The following are the key changes to the Philippine tax law pursuant to the CREATE Act which have an impact on the Group:

- Effective July 1, 2020, RCIT rate is reduced from 30% to 25% for domestic and resident foreign corporations.
- MCIT rate reduced from 2% to 1% of gross income effective July 1, 2020 to June 30, 2023.
- Imposition of improperly accumulated earnings tax is repealed.

As clarified by the Philippine Financial Reporting Standards Council in its Philippine Interpretations Committee Q&A No. 2020-07, the CREATE Act was not considered substantively enacted as of December 31, 2020 even though some of the provisions have retroactive effect to July 1, 2020. The passage of the CREATE Act into law on March 26, 2021 is considered as a non-adjusting subsequent event. Accordingly, current and deferred taxes as of and for the year ended December 31, 2020



continued to be computed and measured using the applicable income tax rates as of December 31, 2020 (i.e., 30% RCIT, 2% MCIT) for financial reporting purposes.

Applying the provisions of the CREATE Act, the Group would have been subjected to lower minimum corporate income tax rate of 1% effective July 1, 2020.

- Based on the provisions of Revenue Regulations (RR) No. 05-2021 dated April 08, 2021 issued by the BIR, the prorated CIT rate of the Group for CY2020 is 27.5%. This will result in lower provision for current income tax for the year ended December 31, 2020, and higher creditable withholding taxes as of December 31, 2020 by ₽3.5 million. The effect of CREATE was reflected in the Parent Company and respective subsidiaries' 2020 annual income tax return. However, for financial reporting purposes, the changes was only recognized in the 2021 financial statements.
- This resulted in lower deferred tax assets and liabilities by ₽291 million as of December 31, 2020 and benefit from deferred tax for the year then ended by ₽314.8 million. These reductions were recognized in the 2021 consolidated financial statements.

### Registration with the PEZA

On July 14, 2009, the PEZA approved the application of Big Dipper for registration as an Ecozone Information Technology (IT) Enterprise to provide digital film archiving, digital central library, content licensing and transmission at the 3rd Floor, Eugenio Lopez, Jr. Communications Center, Eugenio Lopez Drive, Quezon City. On December 6, 2022, Big Dipper secured PEZA Board Resolution No. 22-337 approving the Company's application for cancellation of its PEZA registration. The cancellation took effect on January 6, 2023.

On January 28, 2016, the PEZA approved the application of ABS-CBN Studios, Inc. for registration as an IT Export Enterprise for IT-enabled film and television content production at Barangay Sto. Cristo and Kaybanban, San Jose del Monte City, Bulacan, which is an IT park to be known as "Horizon IT Park".

On January 22, 2018, the PEZA approved the application of Rosetta Holdings Corporation for registration as an Ecozone Developer to establish, develop, administer, manage and operate the Horizon IT Park.

### Registration with the Board of Investments

On April 8, 2015, the Board of Investments approved PII's project as a New Operator of Tourism Entertainment Complex – Educational Theme Park and was granted income tax holiday for four years beginning April 2015. Total income tax holiday incentives availed by PII amounted to P3 million for the year ended December 31, 2019. PII ceased operations in 2020.

### 30. Pension and Other Employee Benefits

Accrued pension obligation and other employee benefits consist of:

	2022	2021
Pension obligation	<b>₽4,962,786</b>	₽5,555,875
Other employee benefits	1,267,987	1,454,392
	<b>P6,230,773</b>	₽7,010,267



These are presented in the consolidated statements of financial position as follows:

	2022	2021
Current (see Note 17)	<b>₽148,474</b>	₽159,306
Noncurrent	6,082,299	6,850,961
	₽6,230,773	₽7,010,267

### a. Pension Plan

The Group's pension plans are composed of funded (Parent Company and Sky Cable) and unfunded (other subsidiaries), noncontributory and actuarially computed defined benefit pension plans, except for ABS-CBN International (contributory), covering substantially all of its employees. The benefits are based on years of service and compensation during the last year of employment. Actuarial valuation is performed every year-end.

The following tables summarize the components of consolidated net pension expense recognized in the consolidated statements of income and accrued pension obligation recognized in the consolidated statements of financial position:

### Net Pension Expense

	Years Ended December 31		
	2022	2021	2020
Current service cost	₽417,982	₽455,118	₽520,257
Net interest cost	242,339	186,390	214,644
Past service cost	1,210	_	30,997
Net pension expense	₽661,531	₽641,508	₽765,898

### Accrued Pension Obligation

	2022	2021
Present value of obligation	<b>₽5,395,761</b>	₽6,144,753
Fair value of plan assets	(432,975)	(588,878)
Accrued pension obligation	<b>₽</b> 4,962,786	₽5,555,875

Consolidated changes in the present value of the defined benefit obligation are as follows:

	2022	2021
Defined benefit obligation at beginning of year	₽6,144,753	₽6,466,823
Current service cost	417,982	455,118
Interest cost	278,585	214,638
Actuarial losses (gains) arising from:		
Change in financial assumptions	(560,366)	(662,599)
Change in demographic assumptions	(18,500)	_
Experience adjustments	(209,303)	363,763
Benefits paid*	(658,600)	(692,990)
Past service cost	1,210	_
Net released obligation due to employee transfers	· –	_
Defined benefit obligation at end of year**	<b>₽</b> 5,395,761	₽6,144,753

\* includes benefits paid out of Group's operating fund amounting to P657 million and P344 million for 2022 and 2021, respectively



Changes in the fair value of plan assets of the Parent Company and Sky Cable are as follows:

	2022	2021
Fair value of plan assets at beginning of year	₽588,878	₽968,731
Interest income included in net interest cost	36,248	28,248
Benefits paid from retirement fund	_	(318,174)
Return on plan assets excluding amount included in		
net interest cost	(192,151)	(89,927)
Fair value of plan assets at end of year	₽432,975	₽588,878

Income tax effect of re-measurement gains and losses on defined benefit plan presented in OCI amounted to P88 million, P93 million and (P87 million) in 2022, 2021 and 2020 respectively.

The Parent Company and Sky Cable expects no contributions to be made to the retirement fund in 2023.

The major categories of the fair value of total plan assets are as follows:

	2022	2021
Investment in stocks	<b>₽</b> 272,550	₽428,677
Investment in fixed/floating rate treasury note	143,269	146,237
Investment in government securities and bonds	12,610	11,189
Others	4,546	2,775
	<b>₽</b> 432,975	₽588,878

The ranges of principal assumptions used in determining pension benefit obligations for the Group's plans are shown below:

	December 31	Ja	nuary 1
	2022	2022	2021
Discount rate	6.35% -7.35%	4.89%-5.18%	3.45%-4.05%
Future salary rate			
increases	2.67% - 6.00%	3.0%-6.0%	4.0%-6.4%

### ABS-CBN

The pension fund is actively managed by the retirement committee, composed of five members, four of whom are executive staff of the Parent Company and beneficiaries of the plan.

The retirement committee of the beneficial trust fund uses an investment approach with the objective of maximizing the long-term expected return of plan assets. The plan's investment portfolio seeks to achieve regular income, long-term capital growth and consistent performance over its own portfolio benchmark. In order to attain this objective, the Trustee's mandate is to invest in a diversified portfolio of fixed income and equities. The investment portfolio consists of investment in equity and fixed income securities of 99% and 1% as at December 31, 2022, respectively, and 99% and 1% as at December 31, 2021, respectively. The Parent Company made a withdrawal amounting to nil and P318 million in 2022 and 2021, respectively.



On July 27, 2010, the retirement committee of the retirement fund approved the following:

- a. Acquisition of ABS-CBN securities to fully fund the retirement fund deficiency;
- b. Allow the acquisition of Lopez Holdings shares and shares of other listed companies;
- c. Migrate to an investment management account arrangement in lieu of a "Trusteed" arrangement with BDO; and
- d. Appoint an investment officer of the retirement plan.

The fair value of ABS-CBN's plan assets as at December 31, 2022 and 2021 are as follows:

	2022	2021
Fixed Income:		
Short-term	₽3,480	₽3,439
Equities:		
Investment in shares of stock and other		
securities of related parties	266,526	422,362
	<b>₽270,006</b>	₽425,801

*Short-term Fixed Income*. Short-term fixed income investment includes investments in short term UITF including money market funds and short-term funds in 2022 and 2021.

*Equities.* These pertain to investments in shares of stock and other securities of related parties and other companies listed in the PSE.

*Investments in Shares of Stock and Other Securities of Related Parties.* These pertain to investments in ABS-CBN PDRs and common shares and Lopez Holdings and Rockwell Land common shares.

		Decembe	r 31, 2022	
	Number of			Unrealized
	Shares	Cost	Fair Value	Loss
ABS-CBN Holdings PDRs	34,903,160	₽1,515,862	₽262,821	(₽1,253,041)
ABS-CBN Common	501,320	24,052	3,705	(20,347)
	35,404,480	₽1,539,914	₽266,526	(₽1,273,388)
	December 31, 2021			
	Number of			Unrealized
	Shares	Cost	Fair Value	Loss
ABS-CBN Holdings PDRs	34,903,160	₽1,515,862	₽416,045	(₽1,099,817)
ABS-CBN Common	501,320	24,052	6,317	(17,735)
	35,404,480	₽1,539,914	₽422,362	(₽1,117,552)

As at December 31, 2022 and 2021, the value of each ABS-CBN PDRs held by the retirement fund is at P7.53 and P11.92, respectively.

Total loss from investments in shares of stock and other securities of related parties amounted to P1,273 million and P1,118 million in 2022 and 2021, respectively.

### Sky Cable and PCC

Sky Cable's retirement benefit fund is being maintained by trustee banks, BDO and Rizal Commercial Banking Corporation.



	2022	2021
Short-term fixed income	<b>₽</b> 4,546	₽2,775
Investment in medium and long-term fixed income:		
Government securities	139,789	142,799
Corporate bonds	12,610	11,189
Unit investment trust fund	6,024	511
Preferred shares	_	5,803
	₽162,969	₽163,077

The fair value of Sky Cable's plan assets as at December 31, 2022 and 2021 are as follows:

*Short-term Fixed Income*. Short-term fixed income investment includes time deposit, special deposit account and special savings account with average interest rate of 3.8% and 3.3% as at December 31, 2022 and 2021, respectively.

*Medium and Long-term Fixed Income*. Investment in medium and long-term fixed income include Philippine peso-denominated bonds, such as government securities, corporate bonds, notes and debt securities.

Investment in Government Securities. Investment in government securities include treasury bills and fixed-term treasury notes bearing interest ranging from 2.45% to 8.63% and 1.82% to 6.25% as at December 31, 2022 and 2021, respectively. These securities are fully guaranteed by the government of the Republic of the Philippines. Total loss from investments in government securities amounted to P6 million and P1 million for the years ended December 31, 2022 and 2021, respectively.

*Investment in Corporate Bonds.* These pertain to P12 million and P11 million unsecured bonds with terms ranging from 3 to 7 years and 5 to 10 years as at December 31, 2022 and 2021, respectively. Yield to maturity rate ranges from 3.29% to 7.51% with losses of P230 thousand and P90 thousand in 2022 and 2021, respectively.

b. Other Employee Benefits

Other employee benefits consist of accumulated employee sick and vacation leave entitlement.

### Net Benefit Expense

	Years Ended December 31		
	2022	2021	2020
Current service cost	₽62,295	₽90,580	₽133,736
Interest cost	67,740	51,661	95,385
Net actuarial gain	(197,914)	(177,443)	(29,238)
Net benefit expense (income)	( <b>₽67,879</b> )	(₽35,202)	₽199,883



Consolidated changes in the present value of the defined benefit obligation are as follows:

	2022	2021
Defined benefit obligation at beginning of year	₽1,454,392	₽1,550,836
Current service cost	62,295	90,580
Interest cost	67,740	51,661
Actuarial loss	(197,914)	(177,443)
Benefits paid	(118,526)	(61,242)
Defined benefit obligation at end of year	₽1,267,987	₽1,454,392

The sensitivity analysis on the next page has been determined based on reasonably possible changes of each significant assumption on the defined benefit obligation as at the end of the reporting period, assuming all other assumptions were held constant.

	2022	2021
	Increase (Decrease) in	Increase (Decrease) in
	<b>Defined Benefit Obligation</b>	Defined Benefit Obligation
Discount rate:		
Increase by 1%	( <b>P</b> 89,684)	(₽458,769)
Decrease by 1%	62,680	454,983
Future salary increases:		
Increase by 1%	<b>₽360,500</b>	₽479,275
Decrease by 1%	(389,098)	(502,840)

Shown below is the maturity analysis of the undiscounted benefit payments:

	December 31,	December 31,
Year	2022	2021
One year	₽1,583,004	₽839,088
More than one year but less than five years	1,717,884	1,916,645
More than five years but less than ten years	4,384,518	3,997,240
Beyond ten years	11,099,037	11,415,906

The average duration of the defined benefit obligation at the end of the period ranges from 8 to 16 years.

# 31. Noncurrent Assets Held for Sale

In 2021, the Group classified certain transmitter equipment and land under investment properties amounting to P37 million and P136 million, respectively, as noncurrent assets held for sale (see Notes 10 and 11). These assets were sold in 2022 for a total amount of P2,229 million resulting in gain on sale of P2,056 million (see Note 28).

In 2022, additional transmitter equipment and land amounting to  $\mathbb{P}184$  million and  $\mathbb{P}225$  million, respectively, were classified as noncurrent assets held for sale (see Note 10). The sale is expected to be completed within a year from the reporting date. In February 2023, the Group sold its, land with a cost of  $\mathbb{P}2$  million for  $\mathbb{P}62$  million (see Note 38).

Noncurrent assets held for sale are included as part of "Content Production and Distribution" business segment (see Note 5).



# 32. Commitments

#### Deal Memorandum with DirecTV

On June 1, 2005, the Parent Company and ABS-CBN International entered in to a 25-year Deal Memorandum (Memorandum) with DirecTV in which the Parent Company granted DirecTV the exclusive right via satellite, internet protocol technology and satellite master antenna television system or similar system, to display, exhibit, perform and distribute certain programs of the Parent Company that are listed in the Memorandum. ABS-CBN International may engage in any marketing plan mutually agreed by both parties. All costs under any mutually agreed marketing plans shall be shared equally between DirecTV and ABS-CBN International.

As provided in the Memorandum, all rights, title and interest in and to the content, discrete programs or channels not granted to DirecTV are expressly reserved by the Parent Company. All programming decisions with respect to the programs shall be in the Parent Company's commercially reasonable discretion, including the substitution or withdrawal of any scheduled programs, provided that the Parent Company agrees that the programs will consist substantially of the same content and genre provided for in the Memorandum.

The Memorandum also provides that subscription revenues, computed as the current and stand-alone retail price per month for a subscription to The Filipino Channel multiplied by the average number of subscribers, shall be divided equally between DirecTV and ABS-CBN International.

ABS-CBN International's subscription revenue earned from subscribers that have migrated to DirecTV amounted to £285 million, £270 million and £386 million in 2022, 2021 and 2020, respectively.

#### Purchase Commitments

Sky Cable has commitments with various program suppliers for a period of 1 to 5 years. Channel license fees are based on fixed and variable rates. Estimated fees for the next four years are as follows:

Year	Amount*
Within one year	₽280,924
After one year but not more than five years	58,371
*Includes variable fees based on the number of active subscribers as at December 31, 2022.	

### Lease Commitments

*As Lessor.* The Parent Company has entered into commercial property leases on its building, consisting of the Parent Company's surplus office buildings. These non-cancelable leases have remaining non-cancelable lease terms of 3 to 5 years. All leases include a clause to enable upward revision of the rental charge on a predetermined rate.

Future minimum rental receivable under non-cancelable operating leases are as follows:

	2022	2021
Within one year	<b>₽2,714</b>	₽5,424
After one year but not more than five years	1,160	3,874
	<b>P3,874</b>	₽9,298



*As Lessee.* The Parent Company and subsidiaries lease office facilities, space, equipment and IRU granted by various telecommunication companies. These lease agreements include extension and termination options. These options are negotiated by management to provide flexibility in managing the leased-asset portfolio and align with the Group's business needs. Management exercises significant judgement in determining whether these extension and termination options are reasonably certain to be exercised.

The following are the amounts recognized in the Group's consolidated statement of income in 2022 and 2021:

	2022	2021
Depreciation expense of right-of-use asset	<b>₽270,996</b>	₽215,156
Interest expense on lease liability	43,685	37,717
Expenses relating to short-term leases (included under "Facilities-related expense" in cost of services) Expenses relating to short-term leases (included under	65,052	66,190
"Facilities-related expense" in general and administrative expenses)	43,797	16,138
Total amount recognized in the statement of comprehensive income	<b>₽</b> 423,530	₽335,201

The rollforward analysis of right-of-use asset in 2022 and 2021 follows:

	2022	2021
Cost:		
Balance at beginning of year	₽2,406,769	₽2,445,768
Additions	254,590	17,520
Disposals	(43,903)	(58,041)
Translation adjustments	1,151	1,522
Balance at end of year	2,618,607	2,406,769
Accumulated Depreciation:		
Balance at beginning of year	772,583	643,217
Additions	270,996	215,156
Disposals	(12,381)	(58,041)
Reclassification	57,616	_
Translation adjustments	867	(27,749)
Balance at end of year	1,089,681	772,583
	₽1,528,926	₽1,591,458

The rollforward analysis of lease liability in 2022 and 2021 follows:

	2022	2021
Balance at beginning of year	₽633,399	₽946,322
Additions	254,590	10,177
Interest expense	43,685	37,717
Interest paid	(43,685)	(37,717)
Termination	_	(43,180)

(Forward)



	2022	2021
Payments	(₽226,503)	(₽284,948)
Translation adjustments	3,187	5,028
Balance at end of year	664,673	633,399
Less current portion	213,864	172,727
	<b>₽450,809</b>	₽460,672

### 33. Financial Risk Management Objectives and Policies

The Group's principal financial instruments comprise cash and cash equivalents, short-term investments, investments in equity securities and club shares and interest-bearing loans and borrowings. The main purpose of these financial instruments is to raise funds for the Group's operations. The Group has various other financial assets and liabilities such as trade receivables and trade payables, which arise directly from its operations.

It is, and has been throughout the year under review, the Group's policy that no trading in financial instruments shall be undertaken.

The main risks arising from the Group's financial instruments are cash flow interest rate risk, foreign currency risk, credit risk and liquidity risk. The BOD reviews and agrees on the policies for managing each of these risks and they are summarized below.

### Cash Flow Interest Rate Risk

The Group's exposure to the risk for changes in market interest rates relates primarily to the Group's debt obligations with floating interest rates.

To manage this mix in a cost-efficient manner, it is the Group's policy to enter into interest rate swaps whenever the need arises. As at December 31, 2022 and 2021, there are no freestanding derivative contracts.

Interest on financial instruments classified as floating rate is repriced at intervals of three months. Interest on financial instruments classified as fixed rate is fixed until the maturity of the instrument. The other financial instruments of the Group that are not included in the above tables are noninterestbearing and are therefore not subject to interest rate risk.

### Foreign Currency Risk

It is the Group's policy to enter into cross currency swaps whenever the need arises to manage foreign currency risk and eliminate the variability of cash flows due to changes in the fair value of the foreign-currency denominated debt with maturity of more than one year.

As at December 31, 2022 and 2021, there are no freestanding derivative contracts and the Group's long-term loan obligations are generally in Philippine currency.

The Group, however, has transactional currency exposures. Such exposure arises when the transaction is denominated in currencies other than the functional currency of the operating unit or the counterparty.



	Original Currency														
_	USD	EUR	JPY	CAD	GBP	AUD	S AED	wiss Franc (CHF)	Norway Kroner (NOK)	Denmark Kroner (DKK)	Sweden Kroner (SEK)	Saudi Arabia Riyal (SAR)	Taiwan Dollar (TWD)	Israeli New Shekel (ILS)	Peso Equivalent
December 31, 2022	050	ECK	51 1	CAD	<b>GDI</b>	AUD	ALD	(em)	(11013)	(DRR)	(BER)	(BAR)	(100)	Shekei (11.5)	Equivalent
Financial assets:															
Cash and cash equivalents	14,987	369	10,169	572	152	241	2,939	-	-	-	-	-	-	-	949,653
Trade and other receivables	283,827	175	9,967	7,019	3,820	1,084	156	19	-	-	-	56	-	-	16,431,708
	298,814	544	20,136	7,591	3,972	1,325	3,095	19	-	-	-	56	-	-	17,381,361
Financial liabilities:															
Trade and other payables	398,279	2,982	14,315	3,381	597	557	2,657	17	-	-	60	202	172	-	22,635,533
Obligations for program rights	471	-	-	-	-		-	-	-	-	-	-	-	-	26,243
	398,750	2,982	14,315	3,381	597	557	2,657	17	-	-	60	202	172	-	22,661,776
Net foreign currency-denominated financial assets (liabilities)	(99,936)	(2,438)	5,821	4,210	3,375	768	438	2	_	_	(60)	(146)	(172)		(5,280,415)
December 31, 2021															
Financial assets:															
Cash and cash equivalents	54,704	1,199	21,093	1,032	307	1,873	567	-	270	-	75	2		58	3,011,810
Trade and other receivables	239,423	212	295	9,948	950	722	63	-	90	-	110	83	36	3	12,719,753
	294,127	1,411	21,388	10,980	1,257	2,595	630	-	360	-	185	85	36	61	15,731,563
Financial liabilities:	2 47 204		14 610	1.50	2 1 10	101	2 200		50		150	215		2	10.004.645
Trade and other payables	347,384	1,418	14,619	153	2,449	491	2,309	—	53	-	170	215	12	3	18,034,645
Obligations for program rights	1,121	- 1.419	-	- 152	-	- 401		_	-	_	- 170	-	- 12	- 3	57,168
Not four in a summer down in to d	348,505	1,418	14,619	153	2,449	491	2,309	-	253	-	170	215	12	3	18,091,813
Net foreign currency-denominated financial assets (liabilities)	(54,378)	(7)	6,769	10,827	(1,192)	2,104	(1,679)	_	307	_	15	(130)	24	58	(2,360,250)

The following tables show the Group's significant foreign currency-denominated financial assets and liabilities and their Philippine peso equivalents as at December 31, 2022 and 2021:



Currency	2022	2021
USD	<b>₽</b> 55.76	₽51.00
EUR	59.53	57.99
JPY	0.42	.44
CAD	41.24	40.35
GBP	67.42	69.02
AUD	37.80	37.04
AED	15.28	13.87
NOK	5.67	5.78
SEK	5.36	5.63
SAR	14.93	13.58
TWD	1.82	1.84
ILS	15.79	16.46

In translating the foreign currency-denominated monetary assets and liabilities into Philippine peso amounts, the Group used the following exchange rates:

The following tables demonstrate the sensitivity of the Group's income before income tax to a reasonably possible change in foreign exchange rates, with all other variables held constant. There is no impact on the Group's equity other than those already affecting the net income.

	2022			2021			
	Increase		Increase				
	(Decrease)	(Decrease)					
	in <b>P</b> to Foreign	Effect on	in ₽ to Foreign	Effect on			
	Currency	<b>Income Before</b>	Currency	Income Before			
	Exchange Rate	<b>Income Tax</b>	Exchange Rate	Income Tax			
USD	1.1%	₽101,345	0.8%	₽43,681			
	-0.4%	(38,544)	-0.3%	(15,970)			
EUR	0.9%	119	0.7%	959			
	-0.7%	(92)	-0.8%	(1,126)			
JPY	0.9%	22	0.6%	18			
	-1.4%	(35)	-1.0%	(30)			
CAD	0.89%	1,553	1.0%	4,500			
	-0.7%	(1,242)	-0.4%	(1,898)			
GBP	0.7%	1,579	1.1%	(812)			
	-0.9%	(2,039)	-0.6%	426			
AUD	1.2%	430	0.9%	776			
	-1.0%	(367)	-0.8%	(682)			
AED	1.1%	254	0.8%	(78)			
	-0.4%	(86)	-0.3%	32			
NOK	1.2%	-	1.1%	19			
	-1.3%	-	-0.8%	(14)			
SEK	0.8%	(2)	0.8%	1			
	-1.2%	4	-1.1%	(1)			
SAR	1.1%	(25)	0.8%	(15)			
	-0.4%	8	-0.4%	6			
ILS	1.0%	-	1.2%	11			
	-1.3%	-	-0.4%	(4)			



The change in currency rate is based on the Group's best estimate of expected change considering historical trends and experiences. Positive change in currency rate reflects a weaker peso against foreign currency.

The Group computes for the percentages of changes in exchange rates for the foreign currency-denominated accounts by comparing the year-end closing rates or existing foreign currency exchange rates with the forward foreign currency exchange rates two months before and after financial reporting date. The Group assumes the trend for the six months period to be its exposure on foreign currency fluctuations.

### Credit Risk

The Group is exposed to credit risk from its operational and financing activities. On the Group's credit risk arising from operating activities, the Group only extends credit with recognized and accredited third parties. The Group implements a pay before broadcast policy to new customers. In addition, receivable balances are monitored on an ongoing basis. Such determination takes into consideration the age of the receivable and the current solvency of the individual accounts.

The Group holds deposits in connection with its subscription contracts amounting to P168 million and P273 million as at December 31, 2022 and 2021, respectively (see Note 21). There is no requirement for collateral over the Group's other trade receivables since the Group trades only with recognized and accredited counterparties, thus, maximum exposure to credit risk is equal to the carrying value of the financial instruments.

With regard to the Group's financing activities, as a general rule, the Group transacts these activities with counterparties that have a long credit history in the market and outstanding relationship with the Group. The policy of the Group is to have the BOD accredit these banks and/or financial institutions before any of these financing activities take place.

With respect to credit risk arising from the financial assets of the Group, exposure to credit risk arises from default of the counterparty, with a maximum exposure equal to the carrying amount of these instruments.

*Credit Risk Exposures.* The table below shows the maximum exposure to on- and off-balance sheet credit risk exposures of the Group, without considering the effects of collateral, credit enhancements and other credit risk mitigation techniques as at December 31:

	2022	2021
Financial assets at amortized cost:		
Cash and cash equivalents (excluding cash on	₽1,885,731	₽2,488,075
hand)		
Short-term investments	11,055	10,818
Trade and other receivables - net	4,684,574	5,151,725
Deposits	269,767	307,891
	₽6,851,127	₽7,985,509



*Credit Quality per Class of Financial Asset.* The credit quality of financial assets is being managed by the Group using internal credit ratings. The following tables show the credit quality by class of financial assets based on the Group's credit rating system as at December 31, 2022 and 2021:

				er 31, 2022		
	Neither H	Past Due nor Im	paired	Past Due but		
	High	Moderate	Low	not Impaired	Impaired	Tota
Financial assets at amortized cost:						
Cash and cash equivalents:						
Cash in banks	₽1,645,805	₽-	₽-	₽-	₽-	₽1,645,805
Cash equivalents	239,926	_	-	-	-	239,926
Short-term investments	11,055	_	-	_	_	11,055
Trade receivables:						
Airtime	986,044	379,965	27,012	1,244,395	339,601	2,977,017
Subscriptions	245,233	3,789	86,582	413,641	1,576,404	2,325,649
Others	85,362	10,335	3,816	421,957	283,505	804,975
Nontrade receivables	206,251	92,431	75,549	166,049	607,424	1,147,704
Due from related parties	_	_	-	236,163	67,374	303,537
Deposits	269,767	_	_	_	-	269,767
•	₽3,689,443	₽486,520	₽192,959	₽2,482,205	₽2,874,308	₽9,725,435
			Decembe	er 31, 2021		
	Neither 1	Past Due nor Im	paired	Past Due but		
	High	Moderate	Low	not Impaired	Impaired	Tota
Financial assets at amortized cost:						
Cash and cash equivalents:						
Cash in banks	₽1,862,877	₽–	₽–	₽–	₽–	₽1,862,877
Cash equivalents	625,198	-	-	-	-	625,198
Short-term investments	10,818	_	-	-	_	10,818
Trade receivables:						
Airtime	917,148	292,082	24,759	1,414,681	153,298	2,801,968
Subscriptions	172,197	3,008	85,944	411,973	1,427,949	2,101,071
Others	18,373	-	8,726	584,810	501,638	1,113,54
Nontrade receivables	196,922	105,117	85,919	585,798	476,904	1,450,660
Due from related parties	-	-	_	244,268	2,052	246,320
Deposits	307,891	_		-		307,89
	₽4,111,424	₽400,207	₽205,348	₽3,241,530	₽2,561,841	₽10,520,350

The credit quality of the financial assets was determined as follows:

### High Credit Quality

This includes deposits or placements to counterparties with good credit rating or bank standing. For receivables, this covers, as at financial reporting date, accounts of good paying customers, with good credit standing and with no history of account treatment for a defined period. This also includes claims from Elite subscribers, advance payers, airtime and channel lease with advance payment arrangements, related parties with offsetting arrangement and existing employees.

Moderate Credit Quality

For receivables, this covers accounts of standard paying customers, those whose payments are within the credit term, and new customers for which sufficient credit history has not been established. This also includes claims from Superior subscribers, airtime and channel lease and related parties without offsetting arrangement.

Low Credit Quality

For receivables, this covers accounts of slow paying customers and those whose payments are received upon demand at financial reporting date. This also includes claims from Special subscribers.



#### Trade Receivables

These represent amounts collectible from advertising agencies, advertisers or trade customers arising from the sale of airtime, subscription, services and/or goods in the ordinary course of business.

*Airtime*. This account refers to revenue generated from the sale of time or time block within the onair broadcast hours on television and radio.

*Subscriptions*. This account refers to revenue generated from regular subscriber's fees for either: (1) access to programs aired through DTH and cable television systems, or (2) direct sale of publications to subscribers.

Others. This account refers to other revenue generated from the sale of goods and services.

Set out below is the information about the credit risk exposure of the Group's trade using a provision matrix:

			December	31, 2022		
		Days Past Due				
	Current	<30 Days	30-60 days	61-90 days	Credit impaired	Total
			(In Thou	sands)		
Expected credit loss Estimated total gross carrying	3-20%	16-38%	46-61%	100%	100%	
amount at default	₽2,175,746	₽576,290	₽115,654	₽83,147	₽3,141,202	₽6,092,039
Expected credit loss	669,493	187,536	44,386	41,527	1,256,568	2,199,510
	₽1,506,253	<b>₽388,754</b>	₽71,268	₽41,620	₽1,459,666	₽3,892,529

		December 31, 2021				
		Days Past	Due			
	Current	<30 Days	30-60 days	61-90 days C	61-90 days Credit impaired	
	(In Thousands)					
Expected credit loss	3-11%	16-24%	46-49%	100%	100%	
Estimated total gross carrying						
amount at default	₽2,148,798	₽569,152	₽114,222	₽82,117	₽3,102,297	₽6,016,586
Expected credit loss	575,659	161,252	38,165	35,707	1,255,084	2,065,867
	₽1,573,139	₽407,900	₽76,057	₽46,410	₽1,847,213	₽3,950,719

### Nontrade Receivables

These represent claims, arising from sources other than the sale of airtime, subscriptions, services and goods in the ordinary course of business, that are reasonably expected to be realized in cash.

The following tables show the aging analysis of past due but not impaired receivables per class that the Group held as at December 31, 2022 and 2021. A financial asset is past due when a counterparty has failed to make a payment when contractually due.

	December 31, 2022						
	Neither Past	Past Due but n	ot Impaired				
	Due nor Impaired	Less than 30 days	30 Days and Over	Impaired	Allowance	Total	
Trade receivables:							
Airtime	₽1,581,810	₽223,938	₽1,020,457	₽339,601	(₽339,601)	₽2,826,205	
Subscriptions	335,604	32,359	221,456	1,576,404	(1,576,404)	589,419	
Others	99,513	38,056	136,238	283,505	(283,505)	273,807	
Nontrade receivables	374,231	12,374	307,053	607,424	(607,424)	693,658	
Due from related parties	301,485	,		67,374	(67,374)	301,485	
	₽ 2,692,643	<b>₽306,727</b>	₽ 1,685,204	₽2,874,308	(₽2,874,308)	₽ 4,684,574	



	December 31, 2021						
	Neither Past	Past Due but no	ot Impaired				
	Due nor Impaired	Less than 30 days	30 Days and Over	Impaired	Allowance	Total	
Trade receivables:							
Airtime	₽1,233,989	₽276,752	₽949,139	₽342,088	(₽342,088)	₽2,459,880	
Subscriptions	261,150	31,526	380,444	1,427,951	(1,427,951)	673,120	
Others	27,099	26,531	764,089	295,828	(295,828)	817,719	
Nontrade receivables	385,583	16,992	554,163	493,922	(493,922)	956,738	
Due from related parties	-	_	244,268	2,052	(2,052)	244,268	
	₽1,907,821	₽351,801	₽2,892,103	₽2,561,841	(₽2,561,841)	₽5,151,725	

### Liquidity Risk

The Group seeks to manage its funds through cash planning on a weekly basis. This undertaking specifically considers the maturity of both the financial investments and financial assets and projected operational disbursements. As part of its liquidity risk management, the Group regularly evaluates its projected and actual cash flows. As a general rule, cash balance should not go below roughly two months of operational exigencies amidst occasional fluctuation of cash inflows.

It is the Group's objective to maintain a balance between continuity of funding and flexibility through the use of bank credit and investment facilities. As such, the Group continuously assesses conditions in the financial markets for opportunities to pursue fund raising activities such as the P6 billion bond issuance in 2014 and refinancing of loans from 2016 to 2019. Currently, the debt maturity profile of the Group ranges from 0.251.5 to 7 years. Also, the Group places funds in the money market only when there are surpluses from the Group's requirements. Placements are strictly made based on cash planning assumptions and as much as possible, covers only a short period of time.

As of December 31, 2021, the Parent Company has obtained consent and approval from the existing lenders to waive the provisions of the loan agreement requiring the financial covenants up to December 31, 2022. Discussions on how the Group addressed this and the related liquidity risk are in Notes 3 and 18. The tables below summarize the maturity profile of the Group's financial assets and liabilities based on contractual undiscounted payments.

	December 31, 2022						
	Within One Year	1 year but less than 2 years	2 years but less than 3 years	3 years to 4 years	More than Four Years	Total	
Cash and cash equivalents	₽1,936,852	₽-	₽-	₽_	₽-	₽1,936,852	
Short-term investment	11,055	_	_	_	_	11,055	
Trade receivables:	, ,					,	
Airtime	2,826,205	_	_	_	_	2,826,205	
Subscription	589,419	-	_	_	_	589,419	
Others	273,806	_	_	_	_	273,806	
Nontrade receivables	693,659	_	_	_	_	693,659	
Due from related parties	301,485	_	_	_	_	301,485	
<b>^</b>	6,632,481	_	_	_	_	6,632,481	
Trade and other payables*	8,983,829	-	_	_	-	8,983,829	
Obligations for program rights	119,168	45,053	_	_	_	164,221	
Lease liabilities	218,978	201,445	152,065	103,327	_	675,815	
Interest-bearing loans and borrowings	2,391,107	2,756,348	6,834,188	4,917,047	2,830,781	19,729,471	
Customers' deposits	1,335,372	61,154	91,116	108,841	-	1,596,483	
	13,048,454	3,064,000	7,077,369	5,129,215	2,830,781	31,149,819	
Net	(₽6,415,973)	(₽3,064,000)	(₽7,077,369)	(₽5,129,215)	(₽2,830,781)	(₽24,517,338	

\*Excluding customers' deposits, accrued taxes and other payables to government agencies.



	December 31, 2021					
	Within One Year	1 year but less than 2 years	2 years but less than 3 years	3 years to 4 years	More than Four Years	Total
Cash and cash equivalents	₽2,539,978	₽-	₽-	₽-	₽-	₽2,539,978
Short-term investment	10,818	_	-	_	-	10,818
Trade receivables:						
Airtime	2,459,880	_	-	_	-	2,459,880
Subscription	673,120	-	-	_	-	673,120
Others	817,719	_	-	_	-	817,719
Nontrade receivables	956,738	_	_	_	_	956,738
Due from related parties	244,268	-	-	_	-	244,268
	7,702,521	-	-	_	_	7,702,521
Trade and other payables*	9,970,499	_	_	_	-	9,970,499
Obligations for program rights	131,120	159,084	_	_	_	290,204
Lease liabilities	173,646	155,127	153,352	154,788	2,527	639,440
Interest-bearing loans and borrowings	1,021,972	686,606	1,922,399	6,876,966	9,858,989	20,366,932
Customers' deposits	2,189	61,154	91,116	108,841	_	263,300
	11,299,426	1,061,971	2,166,867	7,140,595	9,861,516	31,530,375
Net	(₽3,596,905)	(₽1,061,971)	(₽2,166,867)	(₽7,140,595)	(₽9,861,516)	(₽23,827,854)

\*Excluding customers' deposits, accrued taxes and other payables to government agencies.

### Capital Management

The Group's capital structure pertains to the mix of long-term sources of funds. When the Group expands, it needs capital, and that capital can come from debt or equity.

The primary objective of the Group's capital management is to ensure that it maintains healthy capital ratios and strong credit ratings while viably supporting its business to maximize shareholder value. No changes were made in capital management objectives, policies or processes in 2022, 2021 and 2020.

The Group's approach focuses on efficiently allocating internally generated cash for operational requirements and investments to grow the existing business.

The Parent Company has obtained consent and approval from the existing lenders to waive the provisions of the loan agreement requiring the financial covenants for all quarters in the years ended December 31, 2022 and 2021 (see Note 18).

2022 Financial Ratios	Required	1st Quarter	2nd Quarter	3rd Quarter	4th Quarter
Loan Agreement Debt to equity	Less than or equal to 2.50	3.60	3.60	3.62	3.16
Debt service coverage ratio	Greater than or equal to 1.20	2.54	4.43	3.19	2.27
2021 Financial Ratios	Required	1st Quarte	er 2nd Quart	er 3rd Quart	er 4th Quarter
Loan Agreement Debt to equity Debt service coverage	Less than or equal to 2.50	2.6	8 3.0	)1 3.1	3.43
ratio	Greater than or equal to 1.20	(2.87	(3.0	1) (1.1	7) 1.08

The following table shows the financial ratios that Sky Cable is required to maintain in accordance with the Fixed Rate Corporate Notes Facility Agreement for the loans:

Financial ratios	Required
Total liabilities to equity	Maintain at all times not exceeding 2:1
Debt service coverage ratio	Maintain at least 1.5 times



As at December 31, 2022 and 2021, Sky Cable is in compliance with the provisions and all of the financial ratios required by its creditors in the agreement.

### 34. Financial Assets and Financial Liabilities

The following tables set forth the carrying amounts and estimated fair values of consolidated financial assets and liabilities recognized as at December 31, 2022 and 2021. There are no material unrecognized financial assets and liabilities as at December 31, 2022 and 2021.

			December 31, 2022		
	Carrying				
	Amount	Fair Value	Level 1	Level 2	Level 3
Financial Assets					
Financial assets at amortized cost:					
Deposits (included under "Other noncurrent					
assets" account in the consolidated					
statements of financial position)	₽269,767	<b>₽260,406</b>	₽-	₽–	₽260,406
Financial assets at FVOCI	44,357	44,357	-	44,357	_
	314,124	304,763		44,357	260,406
Financial Liabilities					
Other financial liabilities at amortized cost:					
Interest-bearing loans and borrowings	₽16,017,185	₽17,138,275	₽_	₽-	₽17,138,275
Obligations for program rights	164,221	164,221	-	164,221	£17,150,275
Convertible note	188,019	218,585	_	-	218,585
Customers' deposits (included as part of	100,019	210,000			210,000
"Other noncurrent liabilities")	168,148	156,098	_	_	156,098
	₽16,537,573	₽17,677,179	₽_	₽164,221	₽17,512,958
	Carrying		December 31, 2021		
	Amount	Fair Value	Level 1	Level 2	Level 3
Financial Assets					
Financial assets at amortized cost:					
Deposits (included under "Other noncurrent					
assets" account in the consolidated					
statements of financial position)	₽307,891	₽298,530	₽-	₽–	₽298,530
Financial assets at FVOCI	41,658	41,658	-	41,658	-
	349,549	340,188	-	41,658	298,530
Financial Liabilities					
Other financial liabilities at amortized cost:					
Interest-bearing loans and borrowings	20,255,857	21,500,414	-	-	21,500,414
Obligations for program rights	283,851	290,204	-	290,204	-
Convertible note	172,693	192,753	—	—	192,753
Customers' deposits (included as part of "Other noncurrent liabilities")	272,580	241,735			241 725
Other noncurrent naonnues )	£72,580 ₽20,984,981	₽22.225.106	 ₽_	₽290.204	241,735 ₽21.934.902
	£20,984,981	₽ <i>22,223</i> ,100	F-	£290,204	£21,954,902

### Fair Value of Financial Instruments

The following methods and assumptions were used to estimate the fair value of each class of financial instrument for which it is practicable to estimate such value:

*Cash and Cash Equivalents, Short-term Investments, Trade and Other Receivables and Trade and Other Payables.* Due to the short-term nature of transactions, the fair values of these instruments approximate the carrying amounts as at financial reporting date.

*Deposits*. Fair value of these instruments is computed by discounting future cash flows using the risk-free interest rates for similar type of instruments adjusted for credit risk.



*Financial assets at FVOCI.* The fair values of publicly-traded instruments were determined by reference to market bid quotes as at financial reporting date while fair value of golf club shares have been determined by reference to the price of most recent transaction at the end of reporting period. The fair values of the non-listed equity investments have been estimated using a discounted cashflow model. The valuation requires management to make certain assumptions about the model inputs, including forecast cash flows, the discount rate, credit risk and volatility. The probabilities of the various estimates within the range can be reasonably assessed and are used in management's estimate of fair value for these non-listed equity investments.

Interest-bearing Loans and Borrowings. Fair value was computed based on the following:

	Fair Value Assumptions
Term loans	Estimated fair value is based on the discounted value of future cash flows
	using the applicable risk-free rates for similar types of loans adjusted for
	credit risk. The interest rates used to discount the future cash flows have
	ranged from 3.9% to 6.5% in 2022 and 3.1% to 4.4% in 2021.

*Obligations for Program Rights.* Estimated fair value is based on the discounted value of future cash flows using the applicable risk-free rates for similar types of loans adjusted for credit risk.

*Convertible Note.* In 2022 and 2021, fair value was computed based on the discounted value of future cash flows using the applicable BVAL rate plus 1% credit spread, respectively.

*Customers' Deposits.* The fair values were calculated by discounting the expected future cash flows using the applicable BVAL rates ranging from 5.9% to 6.5% in 2022 and prevailing BVAL rates plus applicable credit spread ranging 2.7% to 4.2% in 2021.

There were no transfers between levels in the fair value hierarchy as at December 31, 2022 and 2021.

Offsetting of Financial Assets and Financial Liabilities

There is no offsetting of financial assets and financial liabilities as at December 31, 2022 and 2021.

# 35. EPS Computations

Basic EPS amounts are calculated by dividing the net income (loss) for the period attributable to common shareholders by the weighted average number of common shares outstanding (net of PDRs) during the period.

The following table presents information necessary to calculate EPS:

	Years Ended December 31				
	2022	2021	2020		
Net loss attributable to equity holders of the					
Parent Company	(₽2,459,841)	(₽5,638,992)	(₽13,456,161)		
Dividends on preferred shares	(4,000)	(4,000)	(4,000)		
(a) Net loss attributable to common equity					
holders of the Parent Company	(₽2,463,841)	(₽5,642,992)	(₽13,460,161)		
(b) Weighted average number of shares					
outstanding:					
At beginning and end of year	853,412,671	822,972,436	822,972,436		
Basic/diluted EPS (a/b)	( <b>P2.887</b> )	(₽6.857)	(₽16.356)		



The Group has no dilutive potential common shares outstanding, therefore basic EPS is the same as diluted EPS.

# 36. Note to Consolidated Statements of Cash Flows

	Years Ended December 31			
	2022	2021	2020	
Noncash investing activities:				
Acquisitions of program rights				
on account	₽–	₽–	₽161,038	
Additions to ROU	254,590	17,520	1,296,641	

Changes in liabilities arising from financing activities:

	January 1, 2022	Net cash flows	Noncash changes	December 31, 2022
Term loans	₽20,255,857	(₽2,548,036)	₽16,037,681	₽33,745,502
Lease liabilities	633,399	(226,503)	257,777	664,673
Interest payable (Note 17)	262,445	(949,248)	1,086,560	399,757
Dividends payable (Note 17)	44,481	-	-	44,481
Deposits for future subscription				
(Note 17)	1,360,416	_	(72,995)	1,287,421
Total liabilities from financing				, , ,
activities	₽22,556,598	(₽3,723,787)	₽17,309,023	₽ 36,141,834
	<b>.</b> .		N7 1	D 1 21
	January 1,	NT-(1- Classes	Noncash	December 31,
	2021	Net cash flows	changes	2021
Term loans	₽21,487,254	(₽1,261,535)	₽30,138	₽20,255,857
Lease liabilities	946,322	(284,948)	(27,975)	633,399
Interest payable (Note 17) Dividends payable (Note 17)	239,139 44,481	(1,116,002)	1,139,308	262,445 44,481
Deposits for future subscription	44,401	_	_	44,481
(Note 17)	1,360,416			1,360,416
Total liabilities from financing	1,500,410			1,500,410
activities	₽24,077,612	(₽2,662,485)	₽1,141,471	₽22,556,598
	т 1		NT 1	D 1 21
	January 1,	Not oool flores	Noncash	December 31,
Term loans	2020	Net cash flows	changes	2020 P21 487 254
Lease liabilities	₽26,026,599	(£4,560,130)	₽20,785	₽21,487,254
Interest payable (Note 17)	1,083,366 281,622	(255,131) (1,205,551)	118,087 1,163,068	946,322 239,139
Dividends payable (Note 17)	304,192	(1,205,551)	(259,711)	44,481
Deposits for future subscription	504,192	—	(239,711)	44,401
(Note 17)	1,351,614	_	8,802	1,360,416
Total liabilities from financing	1,001,011		0,002	1,200,110
activities	₽29,047,393	(₽6,020,812)	₽1,051,031	₽24,077,612

Noncash changes include effect of accrual of dividends and interests, amortization of debt issue costs and the accretion of interest on finance leases.



### 37. Contingent Liabilities and Other Matters

- a. In relation to the consolidation of Sky Cable and Home Cable in 2004, a competitor television broadcasting company (complainant) filed a case before the NTC for unlawful merger and unlawful cross-ownership and common control and operations of telecommunications companies and cable companies with a prayer for cease-and-desist order. As at March 14, 2023, the hearing of this case is ongoing before the NTC. Management believes that the case filed by the complainant is without legal basis and would not have a material impact on the consolidated financial statements.
- b. The Group is also subject to periodic examinations by tax authorities and has other legal cases in the ordinary course of business, which are pending in courts or under protest. In consultation with its legal counsel, management believes that the outcome of these examinations and cases are not material to affect the Group's financial position and financial performance.

Disclosure of additional details beyond the present disclosures may seriously prejudice the Group's position. Thus, as allowed by PAS 37, *Provisions, Contingent Liabilities and Contingent Assets*, only general descriptions were provided.

### 38. Events After Reporting Period

On January 26, 2023, the Board approved the Asset Purchase Agreement with MediaQuest Holdings, Inc. for the sale of transmitters, antenna towers and two parcels of land in thirteen (13) tower sites. The purchase price will be subject to appraisal with a floor price of  $\mathbb{P}400$  million and a ceiling of  $\mathbb{P}700$  million. An initial payment of  $\mathbb{P}216$  million has been received.

In February 2023, the Group also completed the sale of certain land properties in Lucena, Quezon City for P62 million.

These assets are recognized as Noncurrent Assets Held for Sale as of December 31, 2022 (see Note 31).





SyCip Gorres Velayo & Co. 6760 Ayala Avenue 1226 Makati City Philippines

Tel: (632) 8891 0307 Fax: (632) 8819 0872 ey.com/ph

### INDEPENDENT AUDITOR'S REPORT ON SUPPLEMENTARY SCHEDULES

The Board of Directors and Stockholders ABS-CBN Corporation ABS-CBN Broadcast Center Sgt. Esguerra Ave. corner Mother Ignacia Street Quezon City

We have audited in accordance with Philippine Standards on Auditing, the consolidated financial statements of ABS-CBN Corporation and its subsidiaries (the Group) as at December 31, 2022 and 2021 and for each of the three years in the period ended December 31, 2022, and have issued our report thereon dated March 14, 2023. Our audits were made for the purpose of forming an opinion on the basic consolidated financial statements taken as a whole. The schedules listed in the Index to the Supplementary Schedules are the responsibility of the Group's management. These schedules are presented for the purpose of complying with the Revised Securities Regulation Code Rule 68, and are not part of the basic consolidated financial statements. These schedules have been subjected to the auditing procedures applied in the audit of the basic consolidated financial statements and, in our opinion, fairly state, in all material respects, the information required to be set forth therein in relation to the basic consolidated financial statements taken as a whole.

SYCIP GORRES VELAYO & CO.

Diple S. Garcia

Partner CPA Certificate No. 0097907 Tax Identification No. 201-960-347 BOA/PRC Reg. No. 0001, August 25, 2021, valid until April 15, 2024 SEC Firm Accreditation No. 0001-SEC (Group A) Valid to cover audit of 2021 to 2025 financial statements of SEC covered institutions

SEC Partner Accreditation No. 97907-SEC (Group A) Valid to cover audit of 2022 to 2026 financial statements of SEC covered institutions BIR Accreditation No. 08-001998-102-2021, September 16, 2021 to September 15, 2024

PTR No. 9564626, January 3, 2023, Makati City

March 14, 2023



## ABS-CBN CORPORATION AND SUBSIDIARIES INDEX TO THE SUPPLEMENTARY SCHEDULES

Annex A:	Reconciliation of Retained Earnings Available for Dividend Declaration
Annex B:	Map Showing the Relationships Between and Among the Group and its Ultimate Parent Company, Middle Parent, Subsidiaries or Co-subsidiaries, Associates, Wherever Located or Registered
Annex C:	Supplementary Schedules Required by Annex 68-J
Schedule	e Contents
А	Financial Assets
В	Amounts Receivable from Directors, Officers, Employees, Related Parties, and Principal Stockholders (Other than Related parties)
С	Amounts Receivable from Related Parties which are Eliminated during the Consolidation of Financial Statements
D	Intangible Assets - Other Assets
E	Long-Term Debt
F	Indebtedness to Related Parties
G	Guarantees of Securities of Other Issuers
Н	Capital Stock





SyCip Gorres Velayo & Co. 6760 Ayala Avenue 1226 Makati City Philippines

Tel: (632) 8891 0307 Fax: (632) 8819 0872 ey.com/ph

### INDEPENDENT AUDITOR'S REPORT ON COMPONENTS OF FINANCIAL SOUNDNESS INDICATORS

The Board of Directors and Stockholders ABS-CBN Corporation ABS-CBN Broadcast Center Sgt. Esguerra Ave. corner Mother Ignacia Street Quezon City

We have audited in accordance with Philippine Standards on Auditing, the consolidated financial statements of ABS-CBN Corporation and its subsidiaries (the Group) as at December 31, 2022 and 2021 and for each of the three years in the period ended December 31, 2022, and have issued our report thereon dated March 14, 2023. Our audits were made for the purpose of forming an opinion on the basic consolidated financial statements taken as a whole. The Supplementary Schedule on Financial Soundness Indicators, including their definitions, formulas, calculation, and their appropriateness or usefulness to the intended users, are the responsibility of the Group's management. These financial soundness indicators are not measures of operating performance defined by Philippine Financial Reporting Standards (PFRSs) and may not be comparable to similarly titled measures presented by other companies. This schedule is presented for the purpose of complying with the Revised Securities Regulation Code Rule 68 issued by the Securities and Exchange Commission, and is not a required part of the basic consolidated financial statements prepared in accordance with PFRSs. The components of these financial soundness indicators have been traced to the Group's consolidated financial statements as at December 31, 2022 and 2021 and for each of the three years in the period ended December 31, 2022 and no material exceptions were noted.

SYCIP GORRES VELAYO & CO.

Dyrle S. Barcia Djole S. Garcia

Partner CPA Certificate No. 0097907 Tax Identification No. 201-960-347 BOA/PRC Reg. No. 0001, August 25, 2021, valid until April 15, 2024 SEC Firm Accreditation No. 0001-SEC (Group A) Valid to cover audit of 2021 to 2025 financial statements of SEC covered institutions SEC Partner Accreditation No. 97907-SEC (Group A) Valid to cover audit of 2022 to 2026 financial statements of SEC covered institutions PIP. Accreditation No. 09, 001008, 102, 2021. September 16, 2021 to September 15, 2022

BIR Accreditation No. 08-001998-102-2021, September 16, 2021 to September 15, 2024 PTR No. 9564626, January 3, 2023, Makati City

March 14, 2023



#### ABS-CBN CORPORATION and SUBSIDIARIES Schedule A. Financial Assets December 31, 2022

Name of Issuing Entity and Description of Each Issue	Number of Shares or Principal Amount of Bonds and Notes		t Shown in the Ince Sheet	Quotatio	ed on Market ons at end of ing period	Income received & accrued	
pans and Receivables :							
(Amounts in Thousands)							
Cash and Cash Equivalents							
Cash on hand and in banks		₽	1,696,926	₽	1,696,926	₽	
Cash equivalents			239,926		239,926		
Short-term investments			11,055		11,055		
Income received & accrued			,		,		3,403
Subtotal			1,947,907		1,947,907		3,403
Airtime Subscriptions Others Advances to employees and talents Due from related parties (see Note 23) Others Allowance for doubtful accounts <b>Subtotal</b>			2,977,016 2,325,649 803,976 168,153 303,537 979,551 (2,874,308) <b>4,683,574</b>		2,977,016 2,325,649 803,976 168,153 303,537 979,551 (2,874,308) <b>4,683,574</b>		- - - - - - -
Subtotal			4,683,574		4,683,574		-
Deposits			321,946		321,946		-
Financial Assets at Fair Value through Other Con	nprehensive Income	₽	44,357	₽	44,357	₽	-
Total	_	₽	6,997,785	₽	6,997,785	₽	3,403

#### ABS-CBN CORPORATION and SUBSIDIARIES

Schedule B. Amounts Receivable from Directors, Officers, Employees, Related Parties and Principal Stockholders (Other than Affiliates) December 31, 2022

	Balance at		Deductions				
	beginning of		Amounts	Amounts			Balance at end
Name and Designation of debtor	period	Additions	collected	written off	Current	Not current	of period

NONE
------

Note: Receivables from officers and employees are within the ordinary course of business.

#### ABS-CBN CORPORATION and SUBSIDIARIES

Schedule C.1 Amounts Receivable from Related Parties which are eliminated during Consolidation of Financial Statements December 31, 2022

			DE	DUCTIONS							
		Balance at				Amounts	Amounts			Ba	alance at end
Name and Designation of debtor	begi	nning of period		Additions		Collected	Written Off		Current		of Period
(Amounts in Thousands)											
ABS-CBN CORPORATION	₽	15,237,555	₽	4,064,051,166	₽	(4,064,478,208)	₽ -	₽	14,810,513	₽	14,810,513
ABS-CBN FILM PRODUCTIONS, INC.		395,763		231,927,661		(231,731,866)	-		591,558		591,558
ABS-CBN GLOBAL CARGO CORPORATION		14		-		-	-		14		14
ABS-CBN GLOBAL LTD.		4,805,108		488,937,922		(488,449,170)	-		5,293,860		5,293,860
ABS-CBN INTEGRATED AND STRATEGIC PROPERTY HOLDINGS. INC.		19,860		141,877,624		(141,892,903)	-		4,581		4,581
ABS-CBN SHARED SERVICE CENTER PTE. LTD ROHQ		455,930		1,759,955,089		(1,759,834,402)	-		576,617		576,617
ABS-CBN STUDIOS, INC.		91		70,506,352		(70,506,443)	-		-		-
ABS-CBN THEME PARKS AND RESORTS HOLDINGS, INC.		25,299		(11,704)		-	-		13,595		13,595
ABS-CBN THEMED EXPERIENCES, INC.		177		-		-	-		177		177
CREATIVE PROGRAMS, INC.		548,223		407,586,694		(407,540,280)	-		594,637		594,637
ICONNECT CONVERGENCE, INC.		159,386		242,828,881		(242,733,208)	-		255,059		255,059
ROSETTA HOLDINGS CORPORATION		-		554,144,057		(554,067,374)	-		76,683		76,683
SAPIENTIS HOLDINGS CORPORATION		218,718		-		-	-		218,718		218,718
SARIMANOK NEWS NETWORK, INC.		487,063		817,801,035		(817,710,324)	-		577,774		577,774
SKY CABLE CORPORATION		173,558		336,812,362		(336,858,270)	-		127,650		127,650
SKY VISION CORPORATION		97,080		(7,894)		-	-		89,186		89,186
THE BIG DIPPER DIGITAL CONTENT & DESIGN, INC.		3,536,450		226,279,158		(225,227,068)	-		4,588,540		4,588,540
TV FOOD CHEFS, INC.		568		52		-	-		620		620
	₽	26,160,843	₽	9,342,688,455	₽	(9,341,029,516)	₽ -	₽	27,819,782	₽	27,819,782

#### ABS-CBN CORPORATION and SUBSIDIARIES

Schedule C.2 Amounts Payable from Related Parties which are eliminated during Consolidation of Financial Statements December 31, 2022

			DEDUCTIO	NS					
	Bala	ince at beginning			Amounts				Balance at end
Name and Designation of creditor		of period	Additions	Amounts Paid	Written Off		Current	Non Current	of Period
(Amounts in Thousands)									
ABS STUDIOS, INC.	₽	(1,083,643) 🏓	(926,555)	₽ 1,000,684	₽ _	₽	(1,009,514) 🏓	-	₱ (1,009,514)
ABS-CBN CENTER FOR COMMUNICATION ARTS, INC		(8,793)	-	-	-		(8,793)	-	(8,793)
ABS-CBN CORPORATION		(8,998,069)	(5,530,315,359)	5,528,982,407	-		(10,331,021)	-	(10,331,021)
ABS-CBN FILM PRODUCTIONS, INC.		(69,238)	(153,140,922)	153,111,953	-		(98,207)	-	(98,207)
ABS-CBN GLOBAL CARGO CORPORATION		(2,374)	-	-	-		(2,374)	-	(2,374)
ABS-CBN GLOBAL LTD.		(212,138)	(1,066,614,043)	1,066,108,391	-		(717,790)	-	(717,790)
ABS-CBN INTEGRATED AND STRATEGIC PROPERTY HOLDINGS. INC.		(17,687)	(120,294,964)	120,294,840	-		(17,811)	-	(17,811)
ABS-CBN SHARED SERVICE CENTER PTE. LTD ROHQ		(2,761)	(556,061,666)	556,061,616	-		(2,811)	-	(2,811)
ABS-CBN THEME PARKS AND RESORTS HOLDINGS, INC.		(1,420,415)	(157,876)	20,000	-		(1,558,291)	-	(1,558,291)
ABS-CBN THEMED EXPERIENCES, INC.		(328,285)	85	-	-		(328,200)	-	(328,200)
CAPTAN SERVICES		(45,191)	(3,947)	-	-		(49,138)	-	(49,138
CINESCREEN, INC.		(55,679)	(1,783)	-	-		(57,462)	-	(57,462)
CREATIVE PROGRAMS, INC.		(430,212)	(462,216,133)	462,248,348	-		(397,997)	-	(397,997)
ICONNECT CONVERGENCE, INC.		(113,903)	(704,838,316)	704,784,582	-		(167,637)	-	(167,637)
PANAY MARINE, LTD.		(862,251)	(64,710)	-	-		(926,961)	-	(926,961)
PROFESSIONAL SERVICES FOR TELEVISION & RADIO, INC.		(5,016)	-	-	-		(5,016)	-	(5,016)
ROSETTA HOLDINGS CORPORATION		(2,011,374)	(198,851,591)	199,372,565	-		(1,490,400)	-	(1,490,400)
SAPIENTIS HOLDINGS CORPORATION		(5,855,377)	(2,303)	-	-		(5,857,680)	-	(5,857,680)
SARIMANOK NEWS NETWORK, INC.		(20,710)	(438,181,717)	438,181,141	-		(21,286)	-	(21,286)
SKY CABLE CORPORATION		(484,333)	(5,240,437,601)	5,240,218,591	-		(703,343)	-	(703,343)
SKY VISION CORPORATION		(62,882)	-	-	-		(62,882)	-	(62,882)
THE BIG DIPPER DIGITAL CONTENT & DESIGN, INC.		(177,081)	(219,172,155)	219,091,921	-		(257,315)	-	(257,315)
THE CHOSEN BUN, INC.		(40,314)	-	-	-		(40,314)	-	(40,314)
TV FOOD CHEFS, INC.		(6,340)	(886)	1,000	-		(6,226)	-	(6,226)
	ŧ	(22,314,066)	(14,691,282,443)	₱ 14,689,478,040	₽ -	₽	(24,118,469) ₱	- 1	€ (24,118,469)

#### ABS-CBN CORPORATION and SUBSIDIARIES Schedule D. Intangible Assets - Other Assets December 31, 2022

							De	ductions						
Description		Beginning balance		Additions at cost		Charged to Cost and Expenses		Charged to other accounts (Disposal)		Other changes additions (deductions)		Ending balance		
(Amounts in Thousands)														
Goodwill	₽	4,743,970	₽	-	₽	-	₽	-	₽	23,509	₽	4,767,479		
Program Rights		2,116,565		25,265		(686,344)		(22,666)		-		1,432,820		
Movie In- Process and Filmed Entertainment		991,223		58,144		(4,987)		(12,075)		-		1,032,305		
Story, Video and Publication and Record Master		110,676		1,716		(4,363)		-		-		108,028		
Trademarks		1,111,784		-		(74,119)		-		-		1,037,665		
Customer Relationships		439,819		-		(86,175)		-		-		353,645		
Cable Channels - CPI		232,827		-		(40,602)		-		-		192,225		
Production and Distribution Business - Middle East		3,002		-		-		-		(223)		2,779		
Business Process Re-engineering		396,682		149,118		-		-		-		545,800		
IP Block		37,807		-		-		-		-		37,807		
Total	₽	10,184,353	₽	234,243	₽	(896,590)	₽	(34,741)	₽	23,286	₽	9,510,552		

Note: Charge to other accounts and other changes represent effect of business combination

## ABS-CBN CORPORATION and SUBSIDIARIES Schedule E. Long-Term Debt December 31, 2022

Title of Issue and type of obligation	Amount authorized inc		Amount shown und "Current portion of lou in related baland	ng-term debt"	Amount shown un "Long-term debt" in ru sheet	
(Amounts in Thousands)						
Sky Cable	₽	4,596,818	₽	735,453	₽	3,861,365
Parent Company		13,131,499		975,679		12,155,820
Term Loans : Loan Agreement		17,728,317		1,711,132		16,017,185
Total	₽	17,728,317	₽	1,711,132	₽	16,017,185

ABS-CBN CORPORATION and SUBSIDIARIES Schedule F. Indebtedness to Related Parties December 31, 2022

Name of Related Parties	Balance at beginning of period	Balance at end of period

# **NOT APPLICABLE**

ABS-CBN CORPORATION and SUBSIDIARIES Schedule G. Guarantees of Securities of Other Issuers December 31, 2022

Name of issuing entity of securities guaranteed	Title of issue of each class	Total amount guaranteed and	Amount owned by person for	
by the company for which this statement is filed	of securities guaranteed	outstanding	which statement is filed	Nature of guarantee

## NONE

#### ABS-CBN CORPORATION and SUBSIDIARIES Schedule H. Capital Stock December 31, 2022

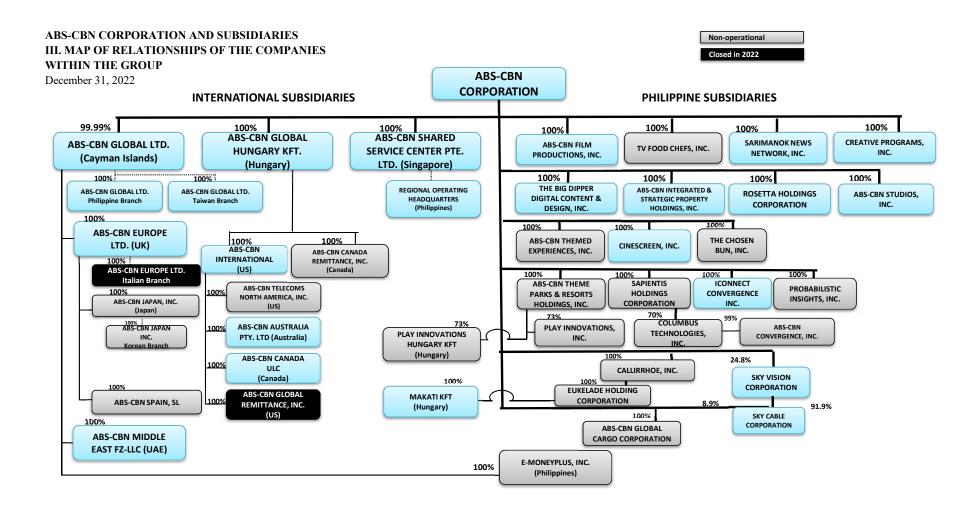
Title of Issue	Number of shares authorized	Number of shares issued and outstanding as shown under related balance sheet caption	Number of shares reserved for options, warrants, conversion and other rights	Number of shares held by related parties	Directors, officers and employees	Others
Common Shares -₱1.0 Par value	1,300,000,000	899,806,671	-	765,556,433	11,056,878	123,193,360
Preferred Shares - ₱0.2 Par value	1,000,000,000	1,000,000,000	-	987,130,246	234,911	12,634,843

\* Net of Philippine depository receipts

## ABS-CBN CORPORATION SUPPLEMENTARY SCHEDULE OF RETAINED EARNINGS AVAILABLE FOR DIVIDEND DECLARATION

**December 31, 2022** Amounts in Thousands

		2022
Unappropriated retained earnings, beginning		(1,651,443)
Adjustment:		
Remeasurement loss on defined benefit plan from previous years		
Deferred tax assets, beginning		
Treasury shares		(544,268)
Retained earnings, beginning, as adjusted to amount available		
for dividend declaration, beginning		(2,195,711)
Add: Net loss actually realized during the year		(2,205,563)
Net income during the year closed to retained earnings		
Add (deduct):		
Unrealized foreign exchange gain - net of effects of cash and cash equivalents		-
Movement of recognized deferred tax assets for the year		-
Net loss actually realized during the year		(2,205,563)
less: dividend declared during the year		-
Retained earnings available for dividend declaration, end	₽	(4,401,274)



#### ABS-CBN CORPORATION AND SUBSIDIARIES

**Financial Ratios** 

ember 31, 2022		12/31/2022	12/31/2021		
RATIOS	FORMULA	In Php ('000s)	In Php ('000s)	31-Dec-22	31-Dec-2
Current ratio	Current Assets	12,322,222	13,940,212	0.82	0.94
	Current Liabilities	14,987,300	14,846,628		
	Interest-bearing loans and				
Net Debt-to-equity ratio	borrowings less Cash and Cash				
	equivalent	15,791,465	17,715,879	1.38	1.46
	Total Stockholders' Equity	11,422,404	12,094,067		
Asset-to-equity ratio	Total Assets	49,953,557	53,400,903	4.37	4.42
	Total Stockholders' Equity	11,422,404	12,094,067		
Interest rate coverage ratio	EBIT	(1,187,384)	(4,074,971)	-1.06	-3.49
	Interest Expense	1,122,382	1,167,705		
Return on Equity	Net Income	-2,635,948	(5,670,383)	-23.08%	-46.89%
	Total Stockholders' Equity	11,422,404	12,094,067		
Return on Assets	Net Income	-2,635,948	(5,670,383)	-5.28%	-10.62%
	Total Assets	49,953,557	53,400,903	5120/0	10:02/
Profitability ratios					
Gross Profit Margin	Gross Profit	3,576,982	2,741,718	18.63%	15.38%
	Net Revenue	19,196,916	17,825,204		
Net Income Margin	Net Income	-2,635,948	(5,670,383)	-13.73%	-31.819
	Net Revenue	19,196,916	17,825,204		